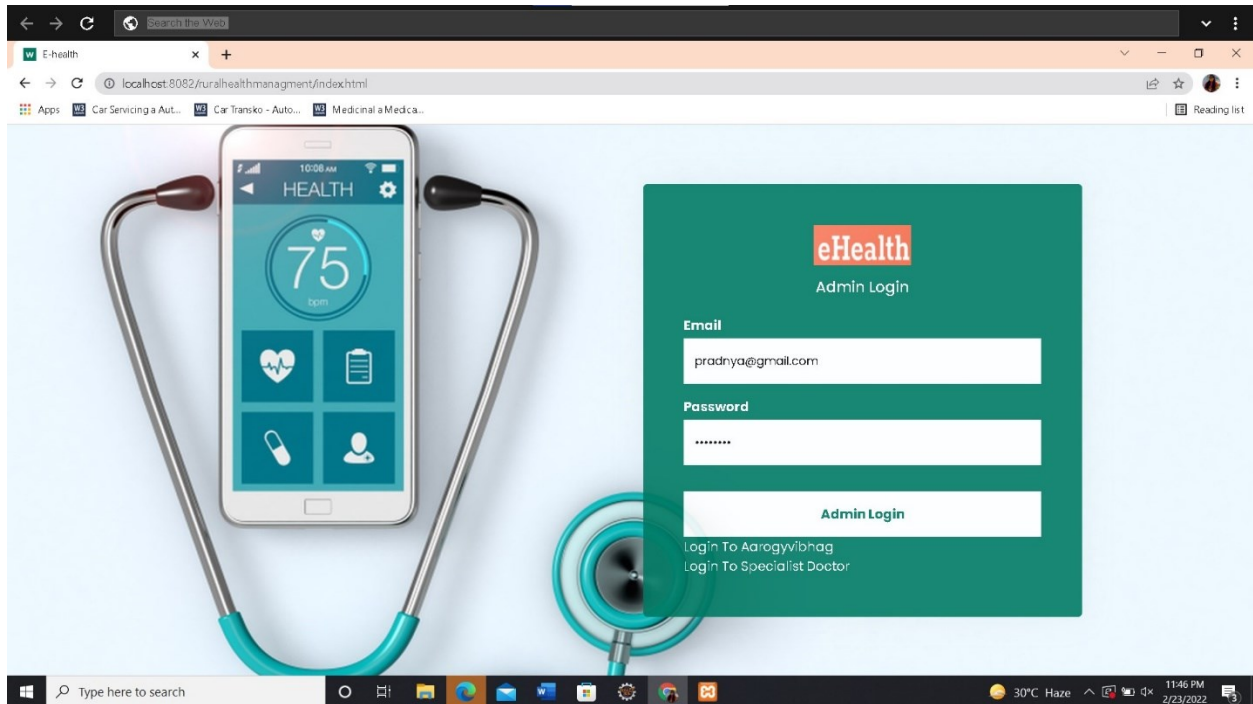


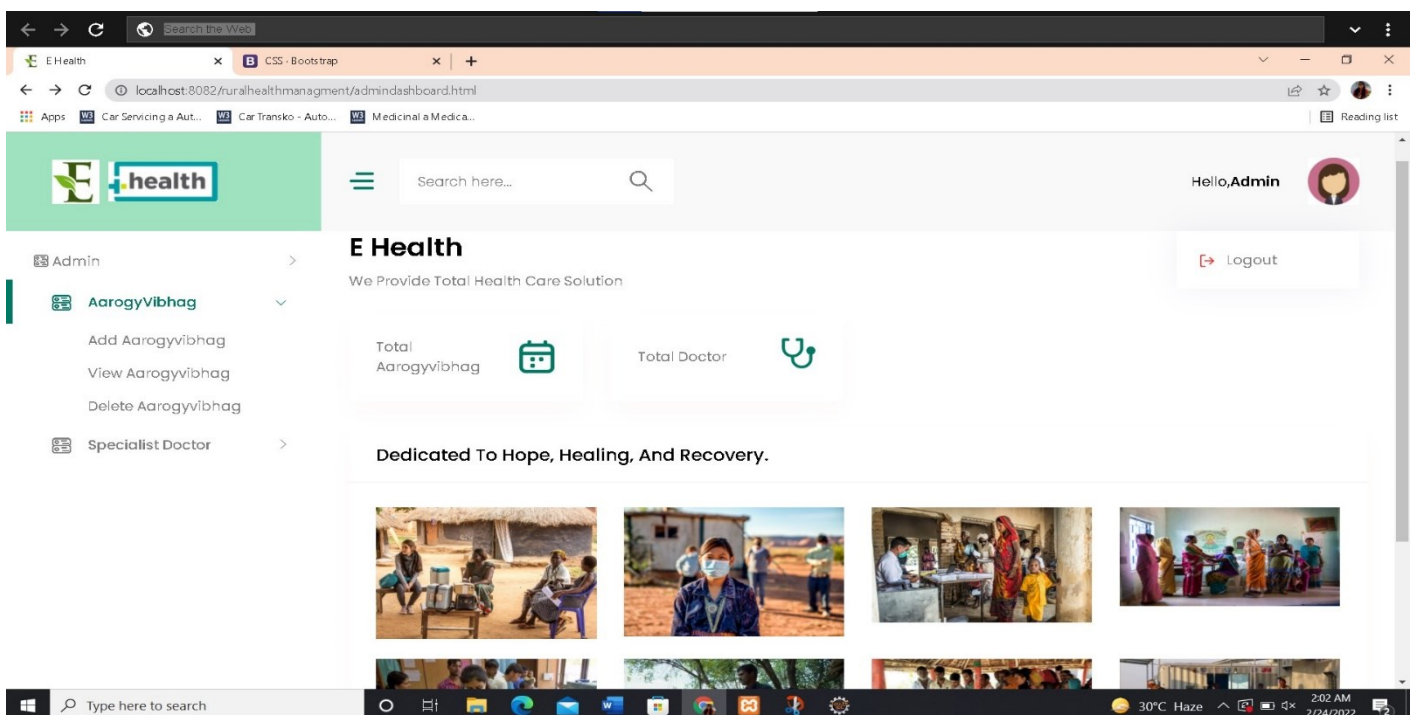
Project- Rural EHealth

Admin Department

1) Admin Login



2) Admin Dashboard



3) Add Aarogyvibhag

The screenshot shows the 'Add Aarogyvibhag' form in the E Health application. The form is located at `localhost:8082/ruralhealthmanagment/addaarogyvibhag.html`. The left sidebar shows the 'Admin' menu with 'AarogyVibhag' selected, and 'Add Aarogyvibhag' is the active option. The form fields are as follows:

Field	Value
Username *	Pradnya
Phone *	7775005614
Village *	Chalisgaon
District *	Jalgaon
Pincode *	424101
Email *	pradnya@gmail.com
Password *	*****

The bottom of the screen shows the Windows taskbar with the time 2:04 AM on 2/24/2022.

4) View Aarogyvibhag

The screenshot shows the 'View Aarogyvibhag' page in the E Health application. The page is located at `localhost:8082/ruralhealthmanagment/viewaarogyvibha.jsp`. The left sidebar shows the 'Admin' menu with 'AarogyVibhag' selected, and 'View Aarogyvibhag' is the active option. The main content area displays the 'E Health' logo and the tagline 'We Provide Total Health Care Solution'. Below this, the 'Aarogyvibhag Details' table is shown:

Name	Contact	Email	Village	District	Pincode	Delete
pradnya	7775005614	pradnya@gmail.com	chalisgaon	jalgaon	424101	Delete
Nikita	965796757	niki@gmail.com	Shirpur	Dhule	123456	Delete
Guresh	9675567890	g@gmail.com	Nashik	Nashik	434201	Delete
Aachal	9933226679	aachal@gmail.com	Yaval	Jalgaon	424101	Delete

The bottom of the screen shows the Windows taskbar with the time 1:16 PM on 2/25/2022. The footer of the page contains the text: 'Copyright © Designed & Developed by DesignZone 2020'.

5) Delete Aarogyvibhag Through Contact no .

The screenshot shows a web browser window with the URL `localhost:8082/ruralhealthmanagement/deleteaarogyvibhag.html`. The application has a header with the 'E+health' logo, a search bar, and a user profile 'Hello, Admin'. A sidebar on the left contains a menu with 'Admin', 'AarogyVibhag', and 'Specialist Doctor'. The 'AarogyVibhag' menu is expanded, showing 'Add Aarogyvibhag', 'View Aarogyvibhag', and 'Delete Aarogyvibhag'. The 'Delete Aarogyvibhag' option is selected. The main content area is titled 'E Health' with the tagline 'We Provide Total Health Care Solution'. Below this is a 'Delete Doctor' form. The form has a label 'Enter Phone No *' and a text input field containing '7775005614'. A green button labeled 'Delete Aarogyvibhag' is positioned below the input field. At the bottom of the page, there is a copyright notice: 'Copyright © Designed & Developed by DesignZone 2020'.

6) Add Doctros Form

The screenshot shows a web browser window with the URL `localhost:8082/ruralhealthmanagement/adddoctors.html`. The application has a header with the 'E+health' logo, a search bar, and a user profile 'Hello, Admin'. A sidebar on the left contains a menu with 'Admin', 'AarogyVibhag', and 'Specialist Doctor'. The 'Specialist Doctor' menu is expanded, showing 'Add Doctors', 'View Doctors', and 'Delete Doctors'. The 'Add Doctors' option is selected. The main content area is titled 'Add Doctors'. The form has several fields: 'Username *' with the value 'DR.Gauresh', 'Phone *' with the value '7775005614', 'City *' with the value 'Nashik', 'Specailization *' with the value 'Cardiologists', 'Disease Treat *' with a dropdown menu showing 'Heart disease', 'Email *' with the value 'g@gmail.com', and 'Password *' with a masked input field. A green button is partially visible at the bottom of the form.

7) View Doctors

The screenshot shows the 'View Doctors' page in the E Health application. The page has a sidebar with navigation options: Admin, AarogyVibhag, Specialist Doctor (selected), Add Doctors, View Doctors, and Delete Doctors. The main content area is titled 'Doctors Details' and contains a table with the following data:

Id	DR.Name	Contact	City	Specialization	Diseased Treat	Email Id	Delete
1	dr rane	9657966757	nashik	Internists	cancer	rane@gmail.com	Delete
2	Dr. Mali	9877886677	mumbai	Allergists	Immune system disorders	mali@gmail.com	Delete
3	Dr. nilima	9090767879	pune	Family Physicians	Flue	nilu@gmail.com	Delete
4	dr. Manasi	9657966757	Thane	Cardiologists	Heart Disease	Manasi@gmail.com	Delete
5	Dr. Solanki	9260332456	pune	Dermatologists	Skin diseases	solanki@gmail.com	Delete
6	dr. Mane	9968467890	Nashik	Endocrinologists	Thyroid	mane@gmail.com	Delete
7	Dr. Gauresh	7776600568	Aurangabad	Hematologists	Blood diseases	gauresh@gmail.com	Delete
8	Dr. Gauresh	9230104147	Nashik	Cardiologists	Heart diseases	gauresh@gmail.com	Delete

8) Delete Doctor Through Contact no.

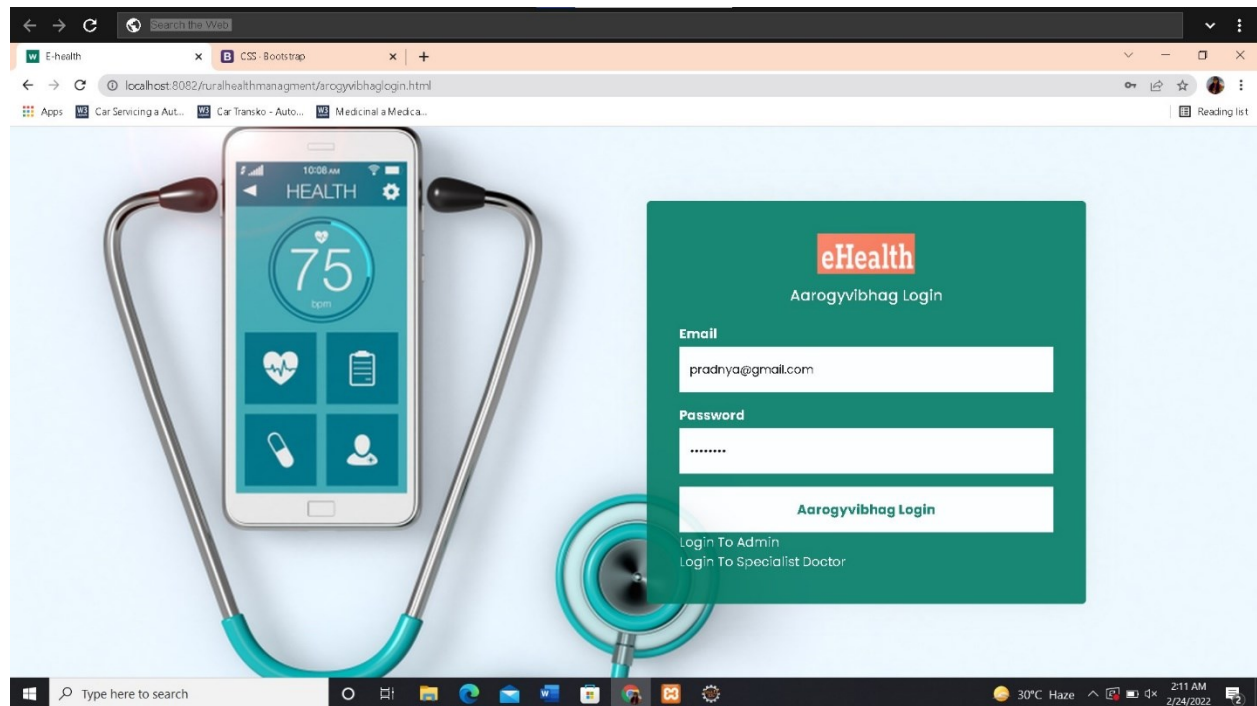
The screenshot shows the 'Delete Doctors' page in the E Health application. The page has a sidebar with navigation options: Admin, AarogyVibhag, Specialist Doctor (selected), Add Doctors, View Doctors, and Delete Doctors. The main content area is titled 'Delete Doctors' and contains a form with the following fields:

Enter Phone No *

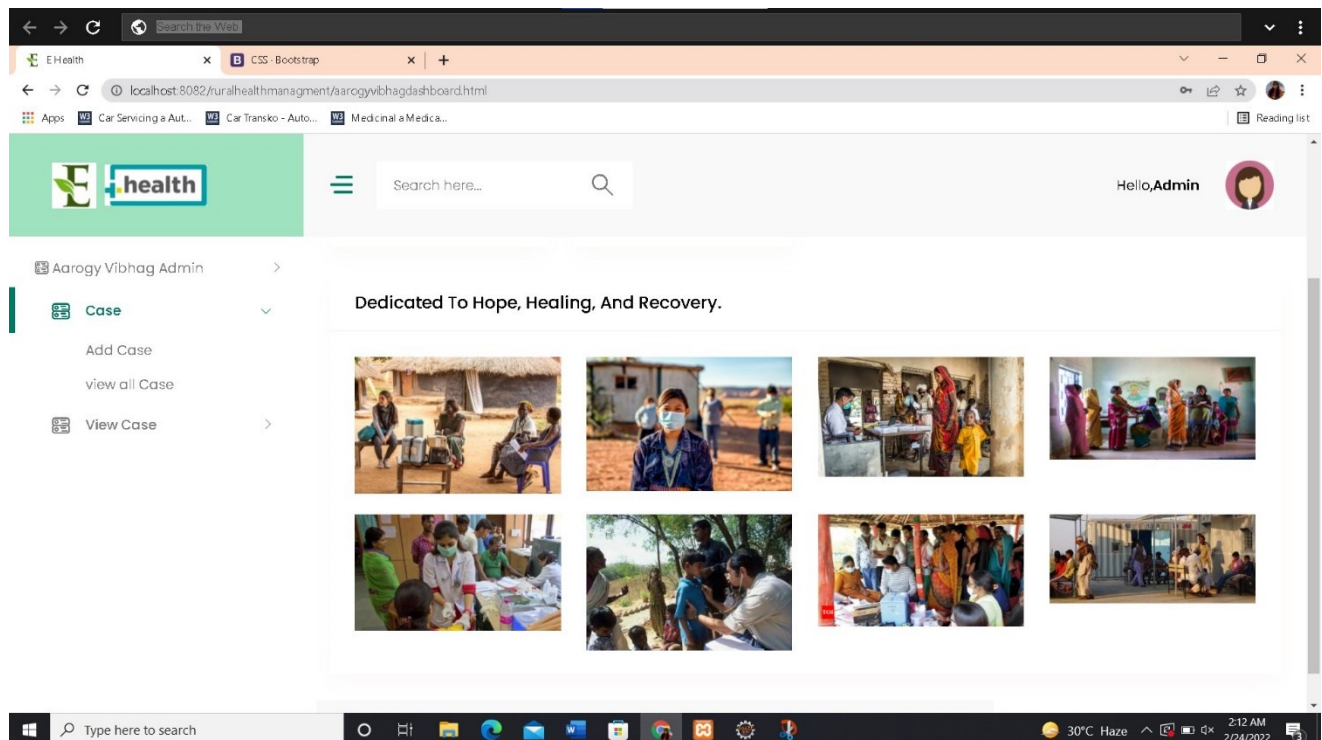
Copyright © Designed & Developed by DesignZone 2020

Aarogyvibhag Department

1) Aarogyvibhag Login



2) Aarogyvibhag Dashboard



3) Add Patient Form (Add Case)

Untitled x E Health x +

localhost:8082/ruralhealthmanagement/addcase.jsp

Apps Car Servicing a Aut... Car Transko - Auto... Medicinal a Medica... Reading list

E+health

Search here...

Hello, Admin

Aarogy Vibhag Admin >

Case >

Add Case

View Case >

Patient Name * Pradnya

Patient Age * 22

Gender * Female

Address * Nashik

Contact No * 7775005614

Symptom 1 * Fatigue

Symptom 2 * Lump or area of thickening

Symptom 3 * Weight changes

Submit

4) View All Patient (In These Table According to Symptom of Patient The Disease and Doctor Will Be Predicted .)

Untitled x E Health x +

localhost:8082/ruralhealthmanagement/viewallpatient.jsp

Apps Car Servicing a Aut... Car Transko - Auto... Medicinal a Medica... Reading list

E+health

Search here...

Hello, Admin

Aarogy Vibhag Admin >

Case >

view all Case

View Case >

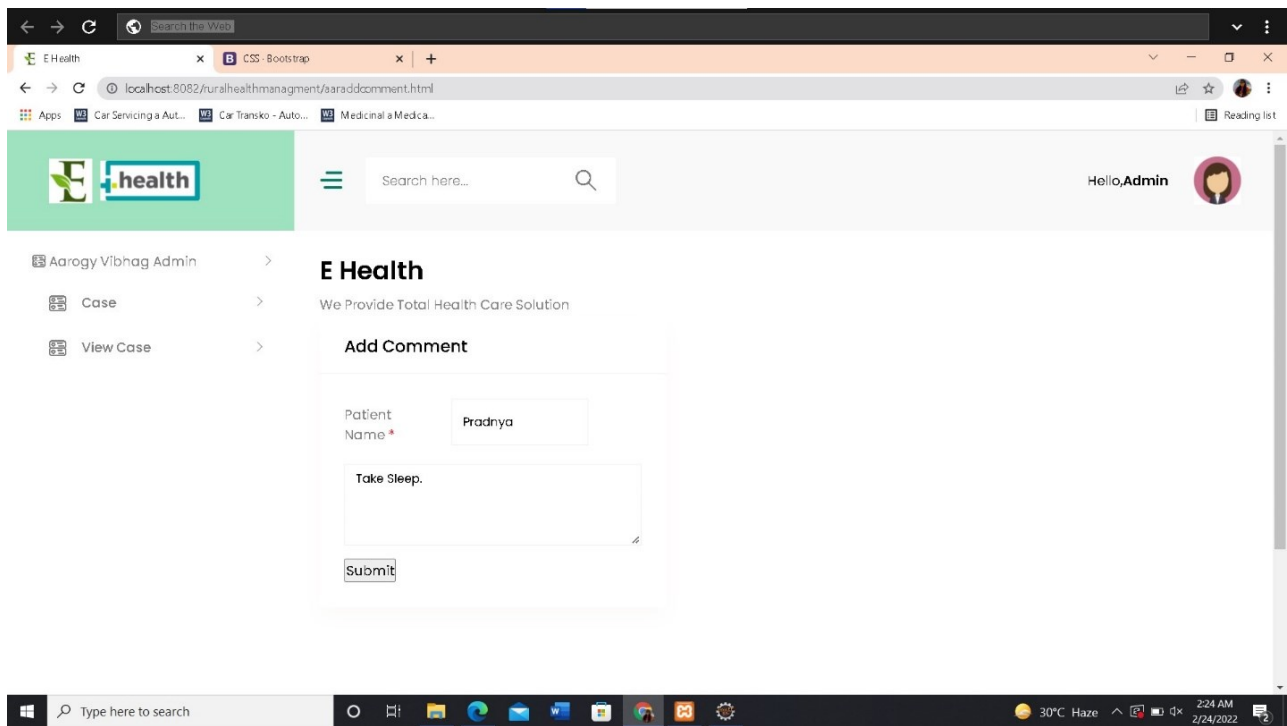
E Health

We Provide Total Health Care Solution

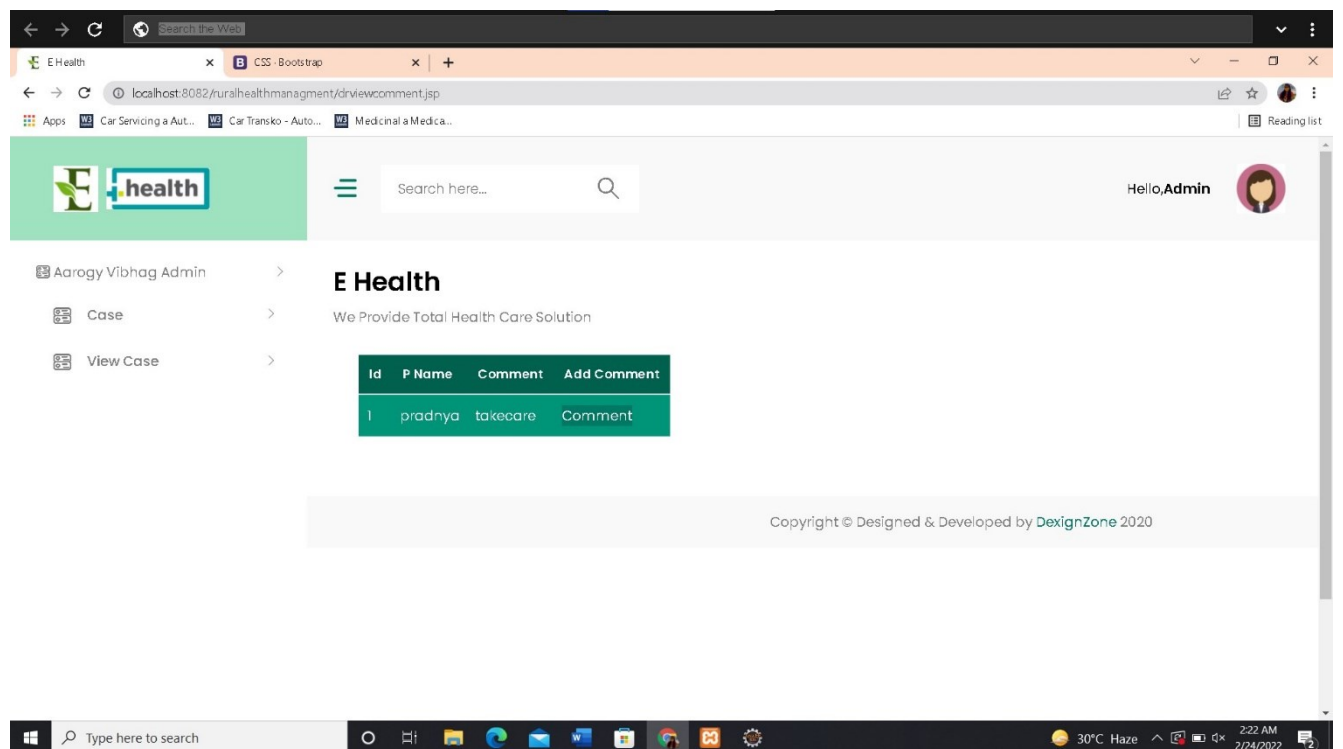
All Patients Detail

P Id	P Name	age	P Address	P Mobile	Symptom1	Symptom2	Symptom3	P Disease	Doctor Name	View	Comment
3	pradnya	22	nashik	1234567890	Fatigue	Lump or area of thickening that can be felt under the skin	Weight changes	Cancer	dr rane	View	Comment
4	pradnya	33	bdsf	123345567890	Fatigue	Lump or area of thickening that can be felt under the skin	Weight changes	Cancer	dr rane	View	Comment

5) Aarogyvibhag Add Comment(Dr. Can See These Comment)

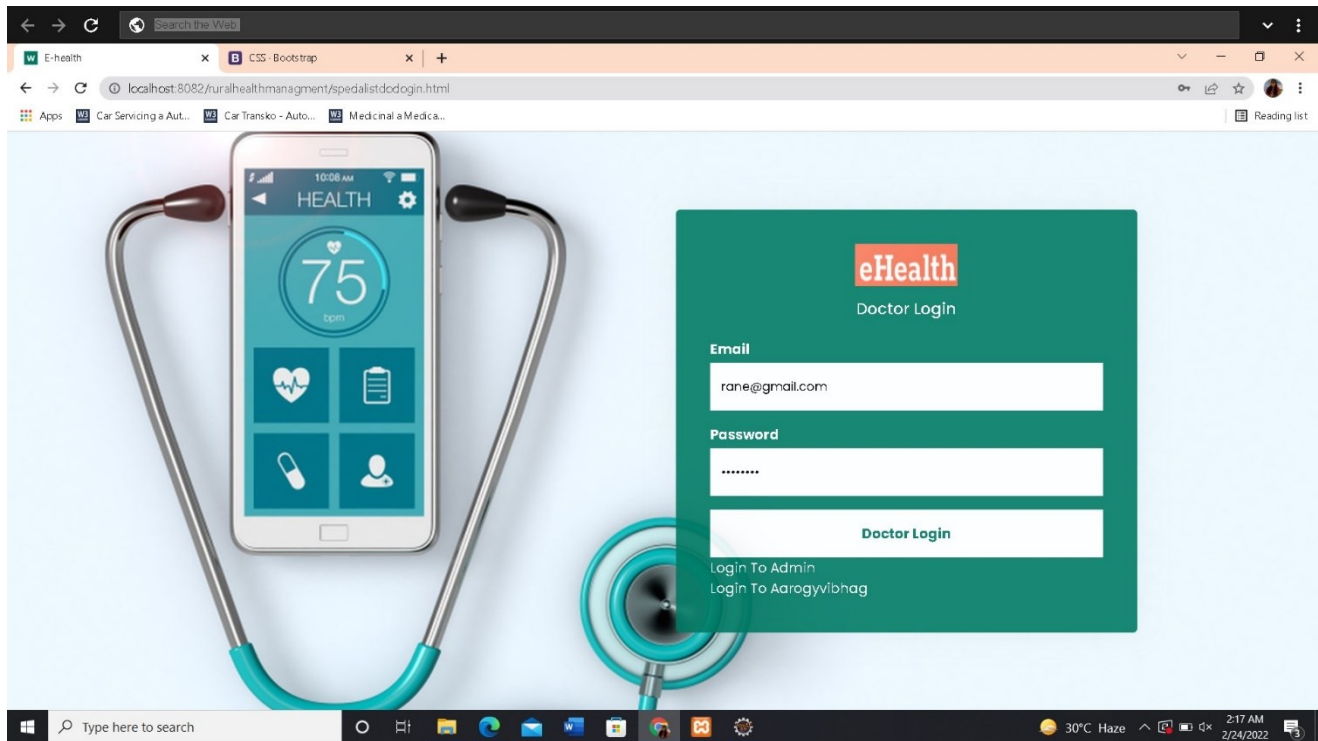


6) Comment From Doctor On Patient (View By AarogyVibhag)

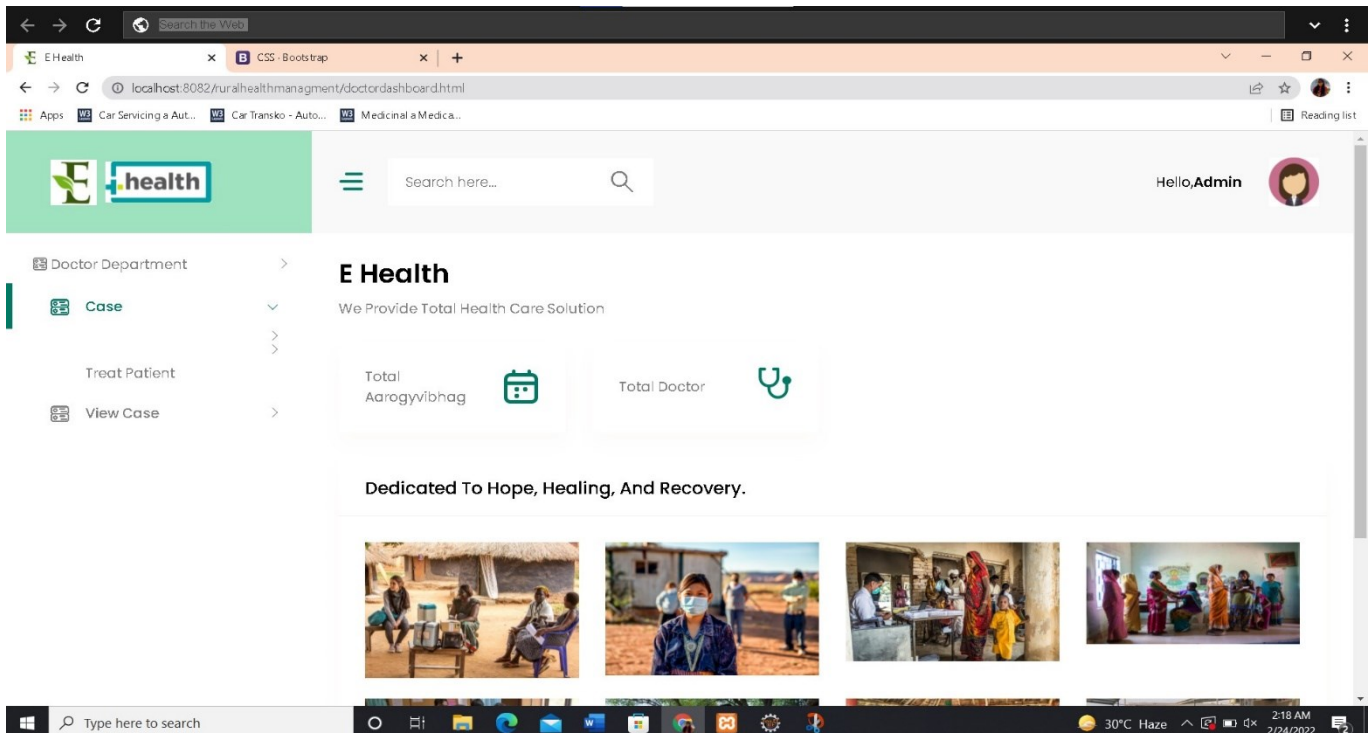


Specialist Doctor Department

1) Doctor Login



2) Doctor DashBoard



3) Assigned Patient Detail (Doctor Can see there Assignd patient only)

The screenshot shows a web browser window with the URL `localhost:8082/ruralhealthmanagement/viewpatienttreatbydr.jsp`. The page title is "E Health" and the subtitle is "We Provide Total Health Care Solution". The user is logged in as "Admin".

The page features a sidebar with the following menu items:

- Doctor Department
- View Case

The main content area displays the "Assigned Patient Detail" section. It contains a table with the following data:

Id	P Name	age	P Address	P Mobile	P Disease	Doctor Name	comment	View
3	pradnya	22	nashik	1234567890	Cancer	dr.rane	comment	View
4	pradnya	33	bdsf	123345567890	Cancer	dr.rane	comment	View

Below the table, there is a footer that reads "Copyright © Designed & Developed by DesignZone 2020".

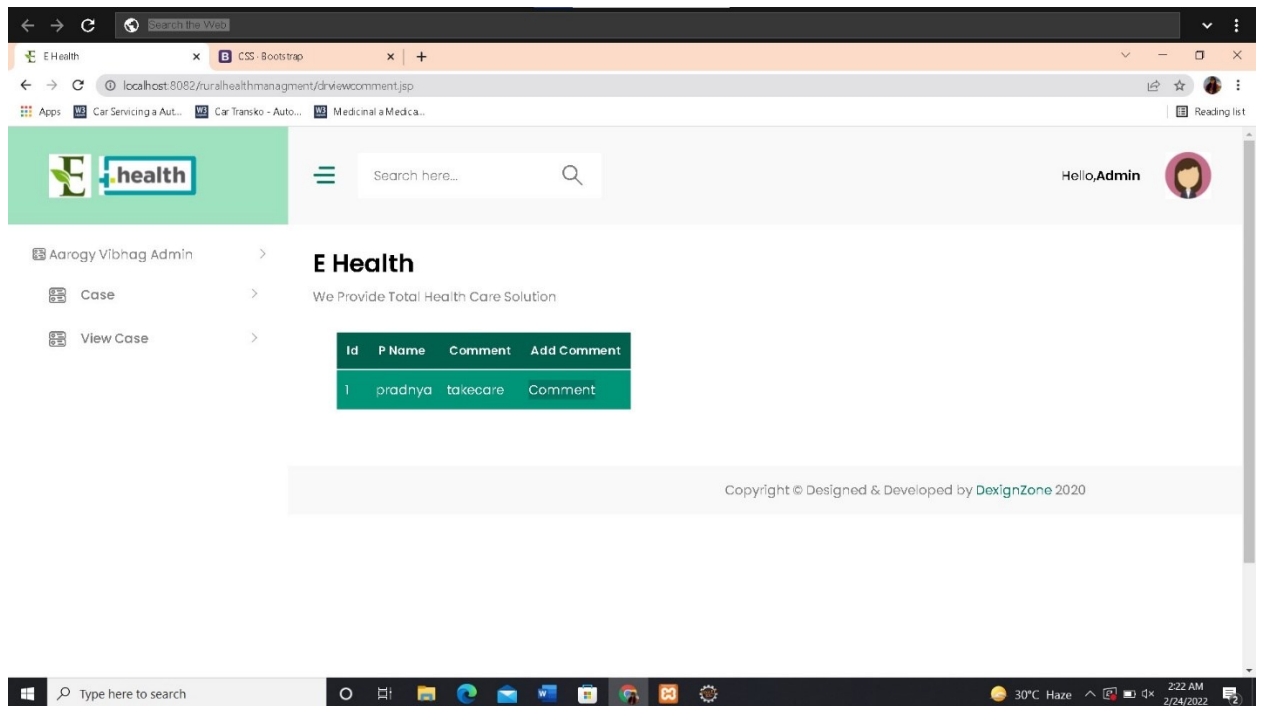
4) Doctor Add Comment On Patient-

The screenshot shows the same web browser window as before, but with the "Add Comment" modal form open. The form contains the following fields:

- Patient Name: Pradnya
- Patient ID: 2
- Comment: Take Care

There is an "Add" button at the bottom of the form. The background of the page is dimmed, showing the same "Assigned Patient Detail" table and sidebar as in the previous screenshot.

5) Doctor View Comment(Comment Which is From Aarogyvibhag)



6) Doctor Can Add Prescription

