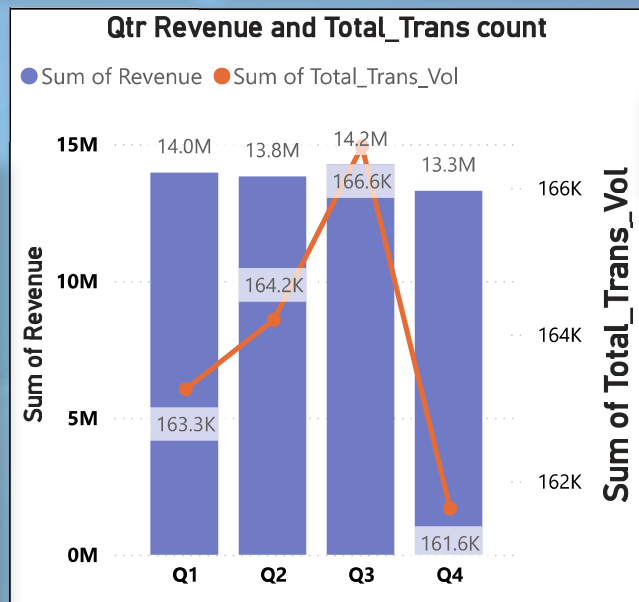


# Credit Card Transaction Report

Revenue	Interest Earned	Transaction amt	Transaction count
55.32M	7.84M	45M	656K

Card_Category	Sum of Revenue	Sum of Total_Trans_Amt	Sum of Interest_Earned
Blue	4,61,39,397.74	36957875	64,95,887.74
Gold	24,54,072.16	2024078	3,73,784.16
Platinum	11,35,608.05	953314	1,61,629.05
Silver	55,86,332.28	4586746	8,12,081.28
Total	5,53,15,410.23	44522013	78,43,382.23



Week\_Start\_Date

All

F

M

Blue

Gold

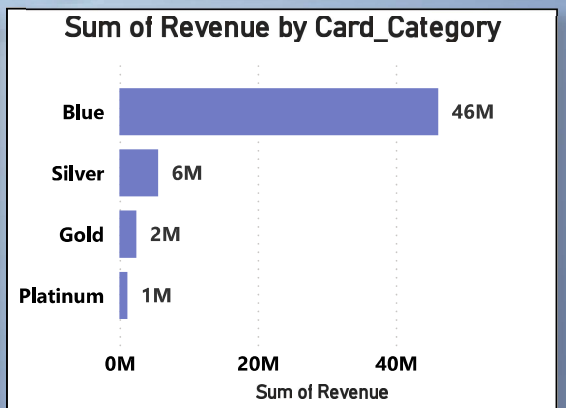
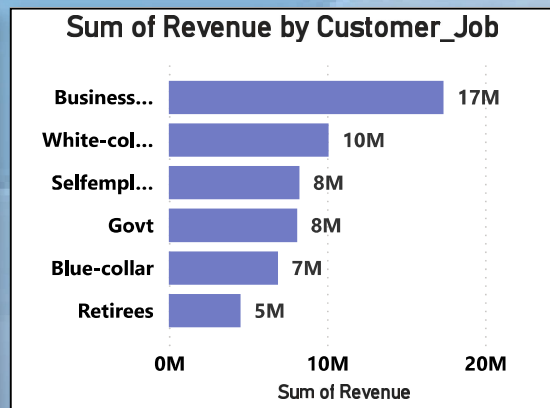
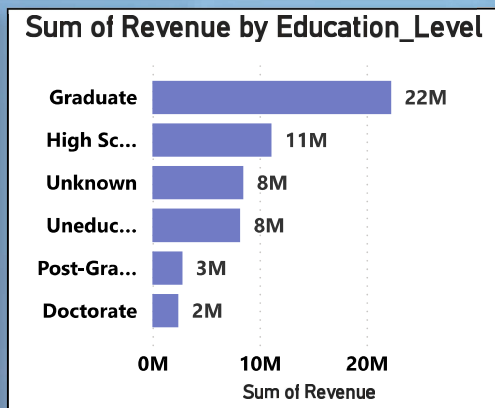
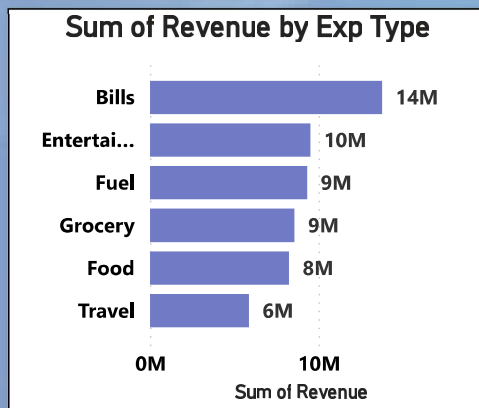
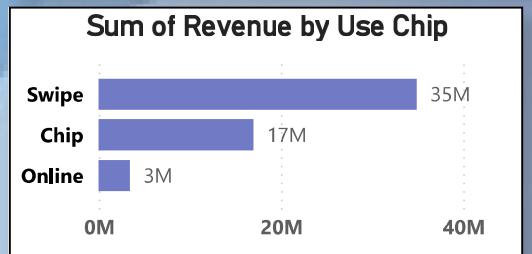
Platinum

Silver

High income

Low income

Medium income



# Credit Card Customer Report

Week\_Start\_Date

All

Revenue

55.32M

Interest  
Earned

7.84M

Transaction  
amt

45M

Transaction  
count

656K

Q1

Q2

Q3

Q4

Blue

Gold

Platinum

Silver

F

M

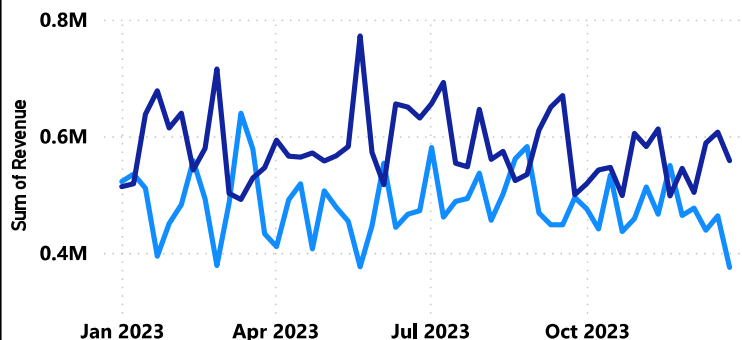
High  
income

Low  
income

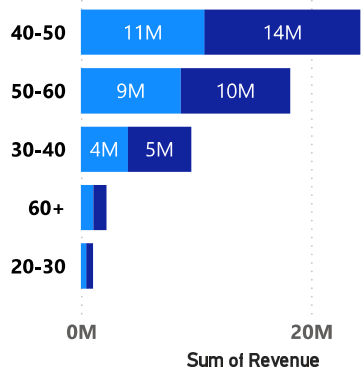
Medium  
income

Sum of Revenue by Year, Month, Day and Gender

Gender ● F ● M

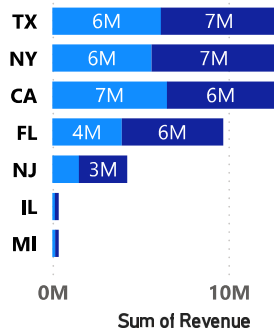


Revenue by Age group

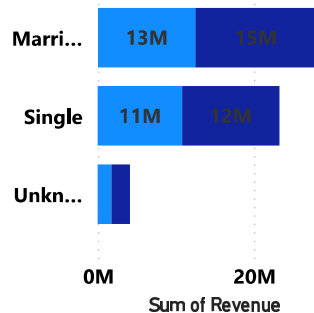


Customer_Job	Sum of Revenue	Sum of Interest_Earned	Sum of Income
Businessman	1,73,87,832.31	25,39,390.31	186959919
White-collar	1,01,14,655.93	14,41,073.93	103930055
Selfemployeed	82,61,757.81	11,19,741.81	75313288
Govt	81,11,701.37	11,60,016.37	88773989
Blue-collar	69,04,278.57	9,52,800.57	72262158
Retirees	45,35,184.24	6,30,359.24	48675030
Total	5,53,15,410.23	78,43,382.23	575914439

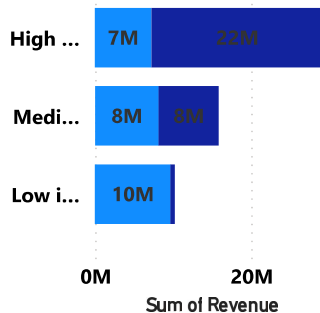
Top 5 States



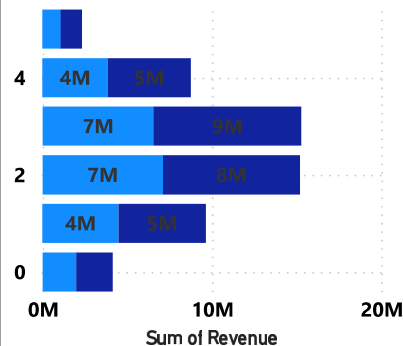
Revenue by Marital\_Status



Revenue by Income group



Revenue by Dependent



Revenue by Education Level

