

Credit Card Transaction Report

Q4

Q3

Q2

Q1

Week_Start_Date

All

F

M

Silver

Blue

Gold

Platinum

Med

Low

High

Revenue

55.3...

Total Interest

7.84M

Transaction Amount

45M

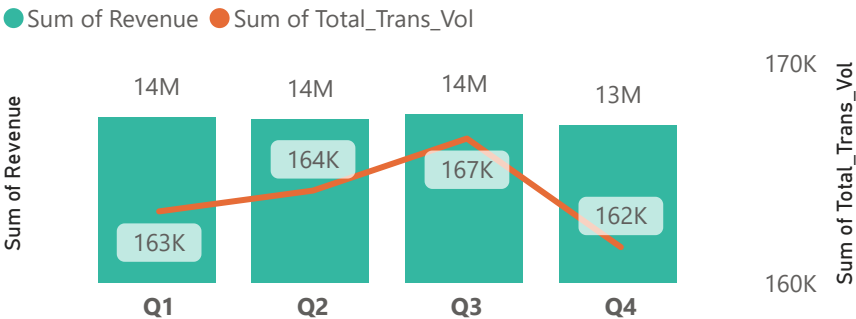
Transaction Count

656K

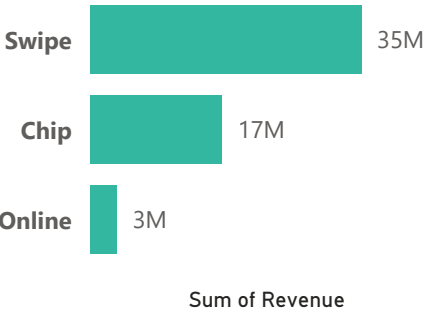
Sum of Revenue Sum of Interest_Earned Sum of Total_Trans_Amt Card_Category

46139521	64,95,887.74	36957875	Blue
5586343	8,12,081.28	4586746	Silver
2454073	3,73,784.16	2024078	Gold
1135608	1,61,629.05	953314	Platinum
55315545	78,43,382.23	44522013	

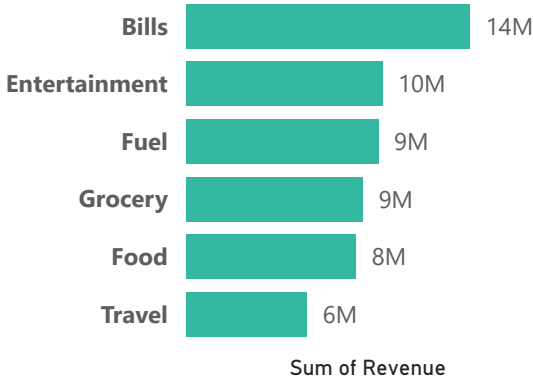
QTR Revenue and Total Trans Count



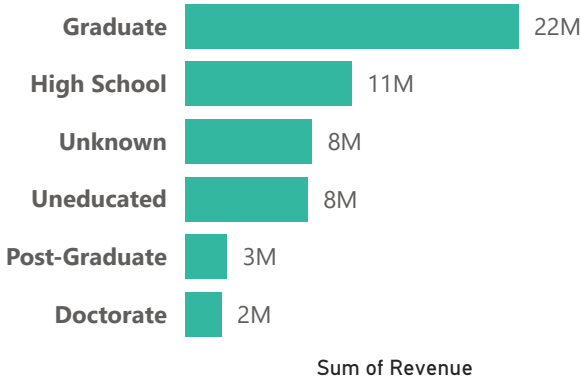
Sum of Revenue by Use Chip



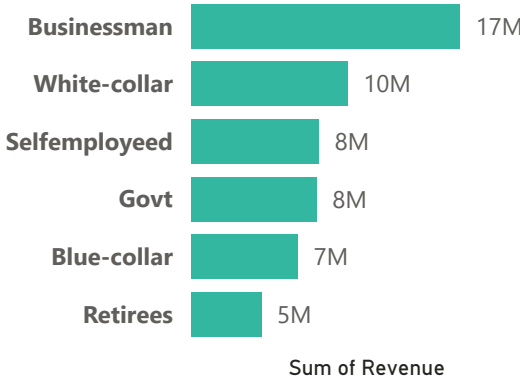
Revenue by Expenditure Type



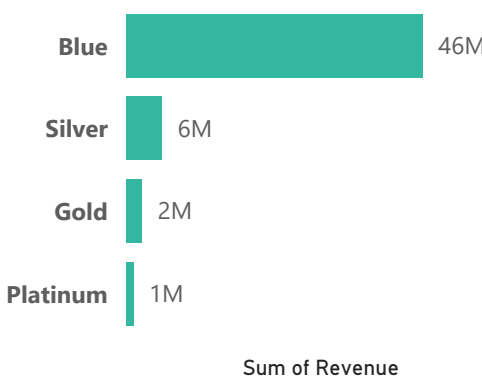
Revenue by Education_Level



Revenue by Customer_Job



Revenue by Card_Category



Credit Card Customer Report

M

30.22M

F

25.09M

Week_Start_Date

All

Revenue

55.3...

Total Interest

7.84M

Income

576M

CSS

3.19

Silver

Blue

Gold

Platinum

Swipe

Online

Chip

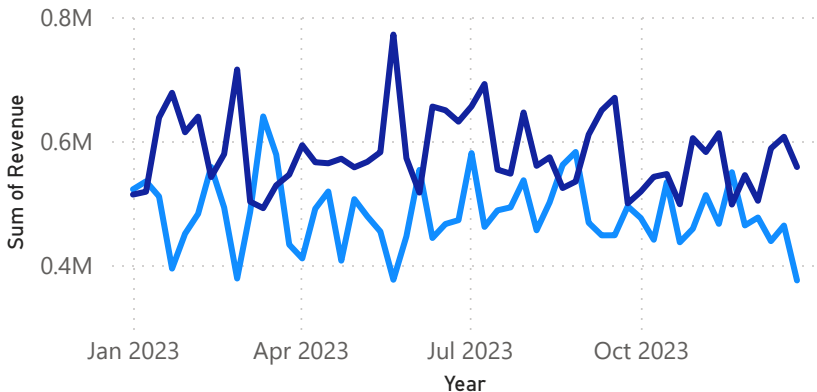
Q4

Q3

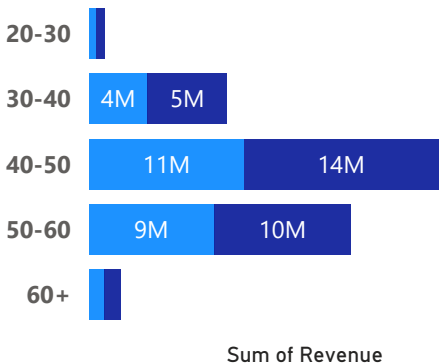
Q2

Q1

Sum of Rvenue by Week

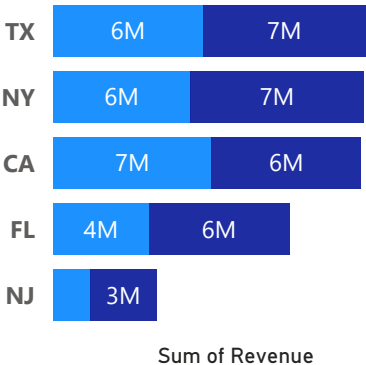


Revenue by Age Group

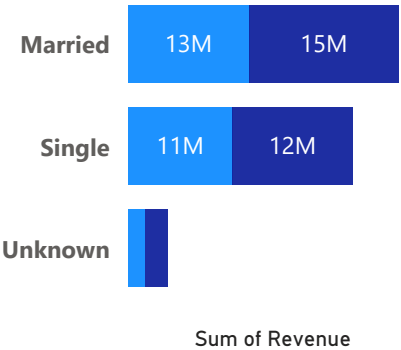


Customer_Job	Sum of Income	Sum of Interest_Earned	Sum of Revenue
Blue-collar	72262158	9,52,800.57	6904307
Businessman	186959919	25,39,390.31	17387850
Govt	88773989	11,60,016.37	8111727
Retirees	48675030	6,30,359.24	4535195
Selfemployeed	75313288	11,19,741.81	8261781
Total	575914439	78,43,382.23	55315545

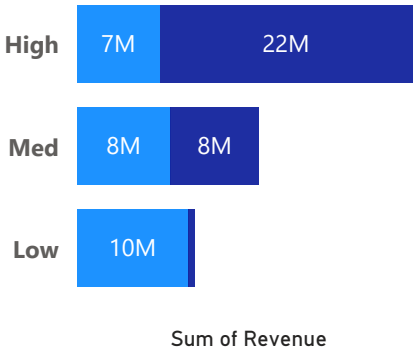
Top 5 states



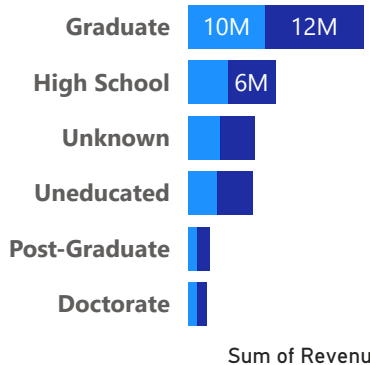
Revenue by Marital Status



Revenue by Income



Revenue by Education Level



Revenue by Dependent Count

