

FILTER PANEL

Outlet Location Type

All

Outlet Size

All

Item Type

All

\$1.20M
TOTAL SALES



\$141
AVG SALES



3.9
AVG RATING

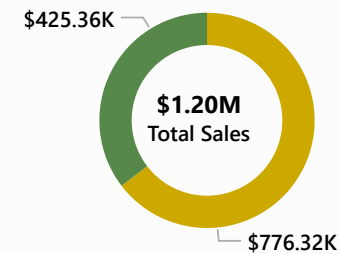


8523
NO. OF ITEMS



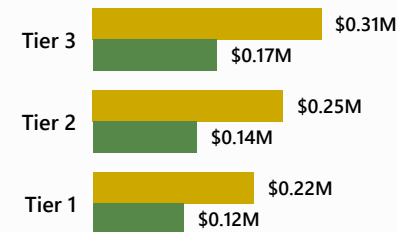
Fat Content

Low Fat Regular

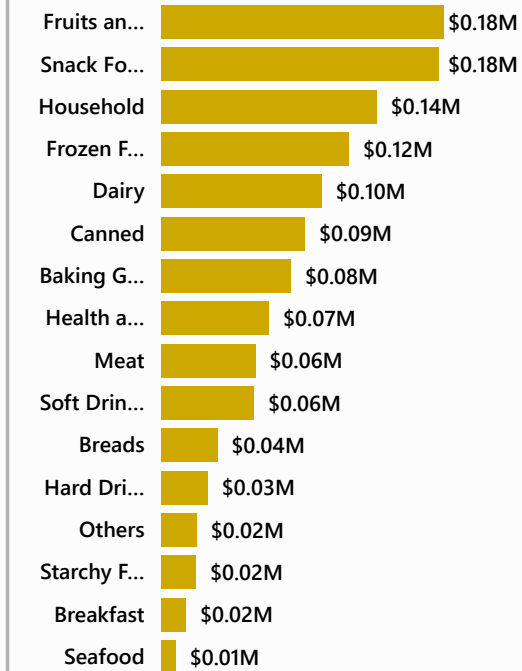


Fat by Outlet

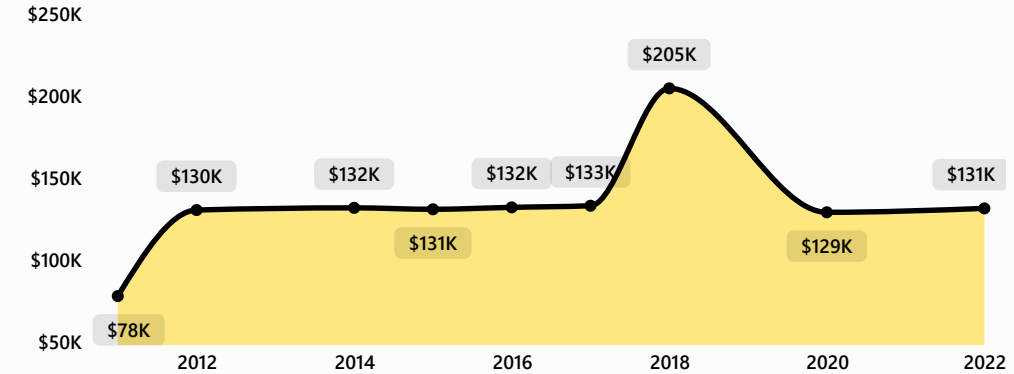
Low Fat Regular



Item Type

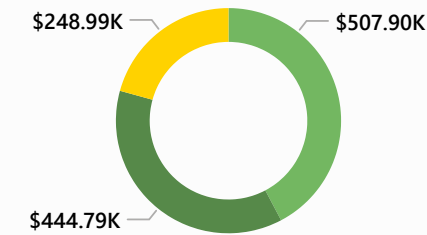


Outlet Establishment

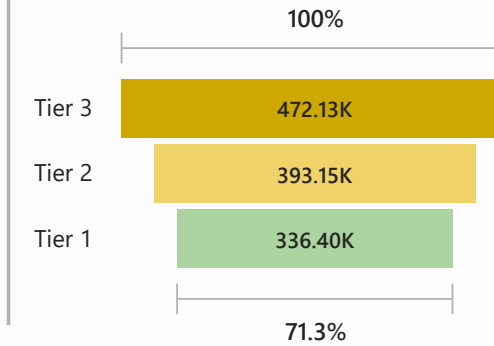


Outlet Size

Medium Small High



Outlet Location



Outlet Type

Outlet Type	Total Sales	No. of Items	Avg Sales	Avg Rating	Item Visibility
Supermarket Type2	\$131.48K	928	\$142	4	56.62
Supermarket Type1	\$787.55K	5577	\$141	4	338.65
Grocery Store	\$151.94K	1083	\$140	4	113.57
Supermarket Type3	\$130.71K	935	\$140	4	54.80