

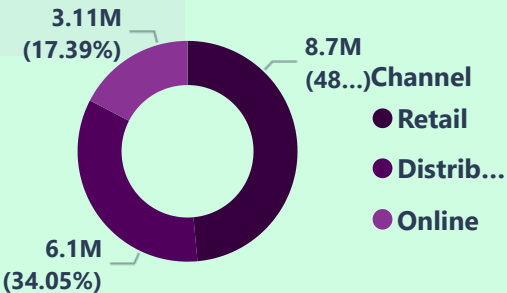
Food and Beverages Sales Analysis Dashboard

Total Revenue
17.91M

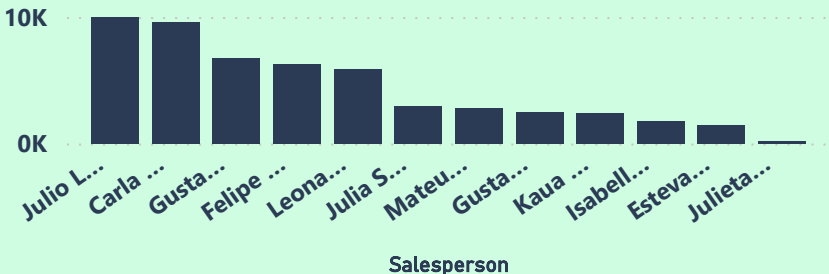
ATP
340.74

Total Orders
53K

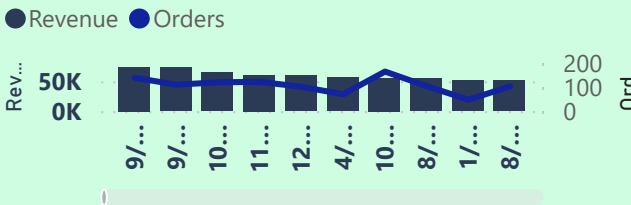
Revenue by Channel



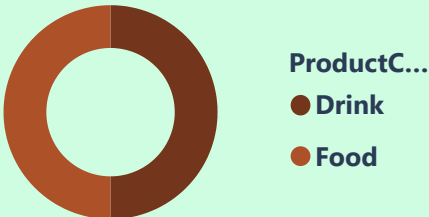
Orders by Salesperson



Revenue and Orders by OrderDate




Revenue by ProductCategory



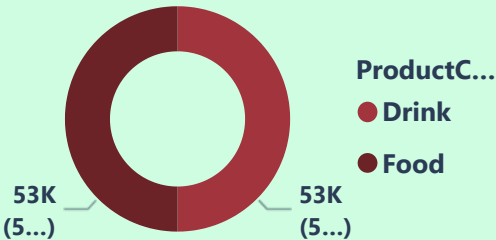
Revenue by Salesperson



Revenue by ProductGroup



Orders by ProductCategory



Product Category

Drink

Food

Channel

Distributor

Online

Retail

Salesperson	Orders	ATP	Revenue
Carla Ferreira	9570	491.89	47,07,402.55
Estevan Souza	1455	240.48	3,49,897.22
Felipe Goncalves	6285	266.72	16,76,337.10
Gustavo Barros	2497	265.99	6,64,172.30
Gustavo Gomes	6790	360.40	24,47,136.24
Isabella Sousa	1772	491.14	8,70,301.84
Julia Silva	2973	219.33	6,52,072.53
Julieta Gomes	99	263.17	26,053.51
Julio Lima	10022	329.42	33,01,482.32
Kaua Araujo	2429	338.17	8,21,424.61
Total	52560	340.74	1,79,09,232.49