

Years

2019

2020

Quarter

QTR 1

QTR 2

QTR 3

QTR 4

Rank

Store 1

Store 2

127M

Total Revenue

39K

Average Revenue

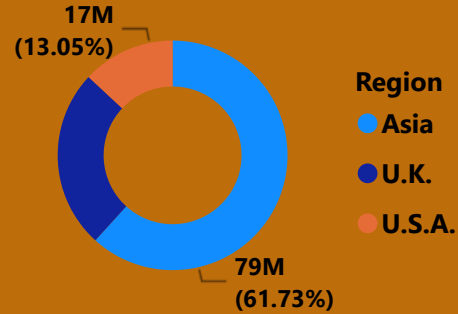
3264

Total Country

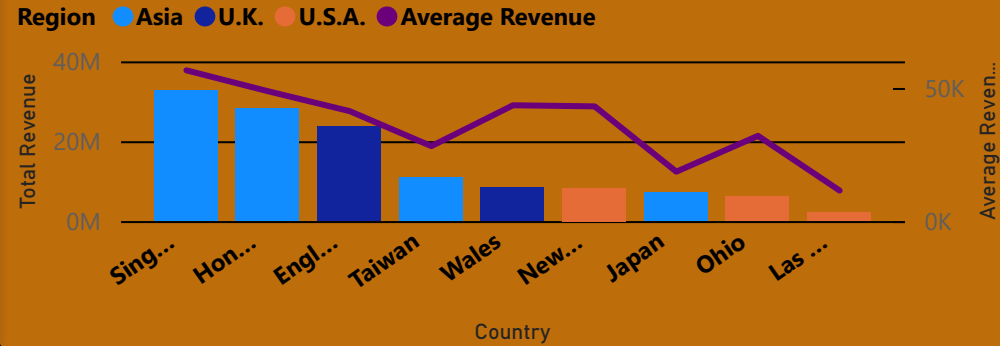
3264

Total transaction


Total Revenue by Region



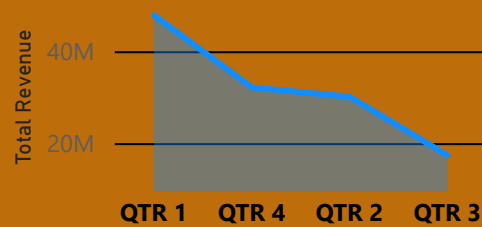
Total Revenue and Average Revenue by Country and Region



Total Revenue by Rank



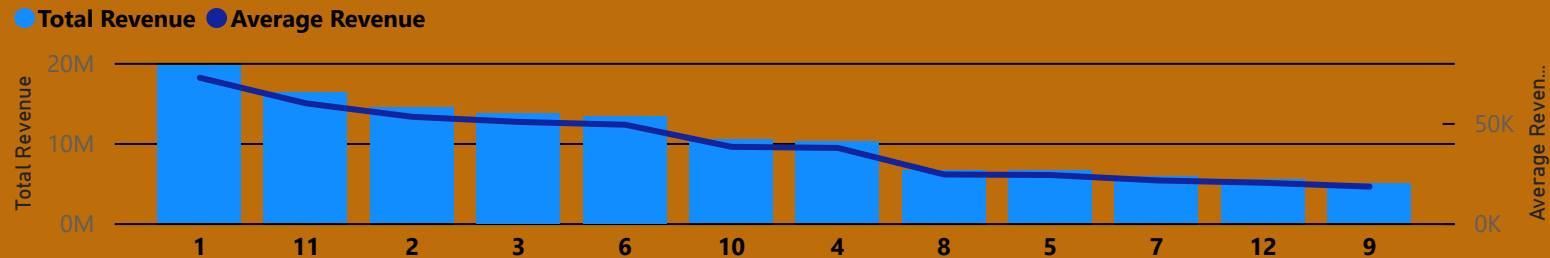
Total Revenue by Quarter



Total Revenue by Products and Rank



Total Revenue and Average Revenue by Month



Sales Reps Average Revenue Total Revenue

Sales Reps	Average Revenue	Total Revenue
Andrew T.	1,08,961.91	20920686
Louis N.	99,003.20	19008614
Jansen B.	71,582.15	13743773
Dennis C.	45,049.42	8649489
Trevor P.	43,504.30	8352826
Jason W.	43,301.97	8313979
Bryan K.	43,089.52	8273187
Claire P.	36,098.65	6930941
George C.	32,020.04	6147847
Winnie C.	29,333.35	5632004
Toshiro T.	20,414.42	3919568
Edson L.	17,985.94	3453301
Michelle L.	17,628.88	3384744
Yui M.	16,701.27	3206643
Simon W.	16,388.87	3113141
Total	39,036.17	127414063