

# HR ANALYSIS DASHBOARD

69.02K

Avg Salary

311

Cumulativ Employ...

250K

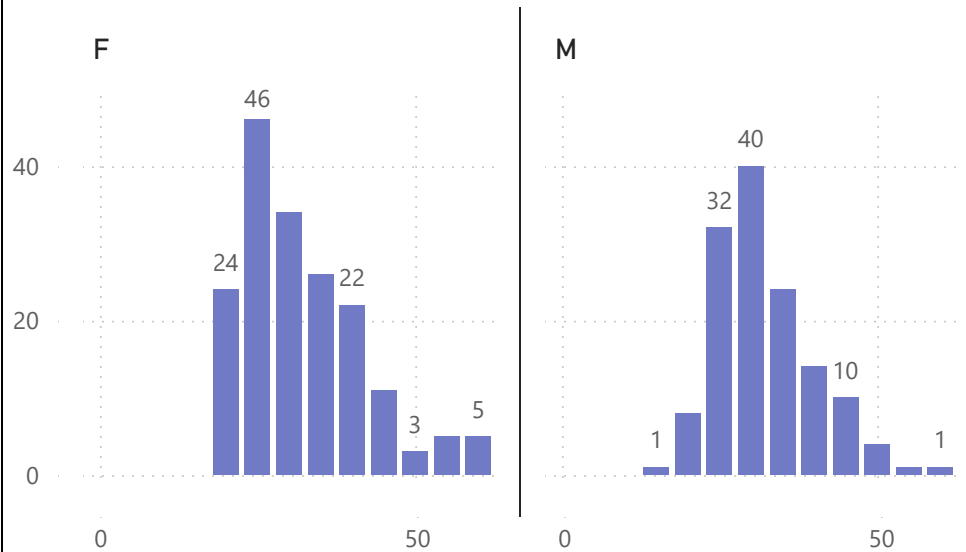
Max Salary

45K

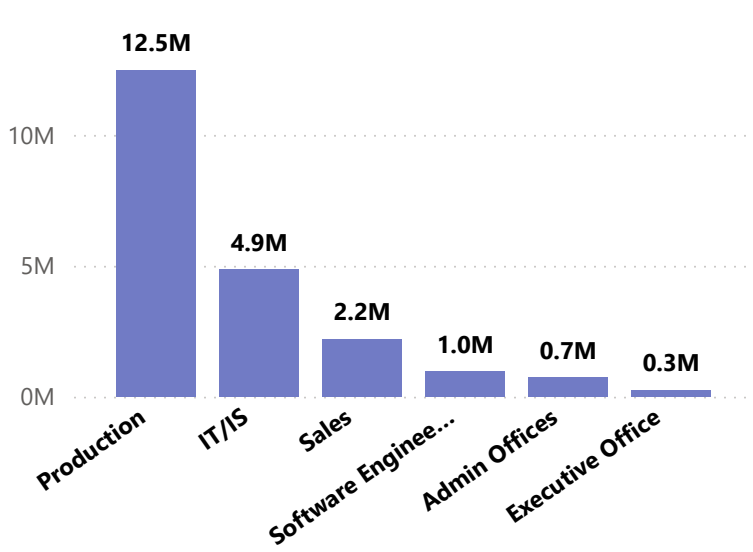
MIn Salary

Department  
All

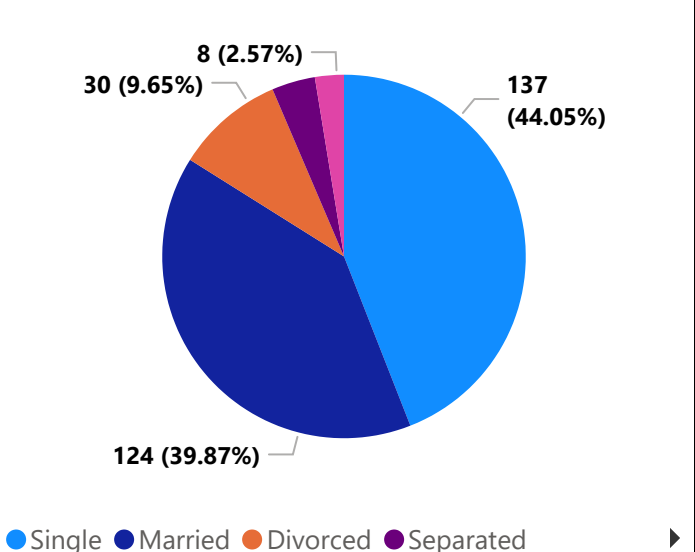
Total Employees by Age (bins) and Sex



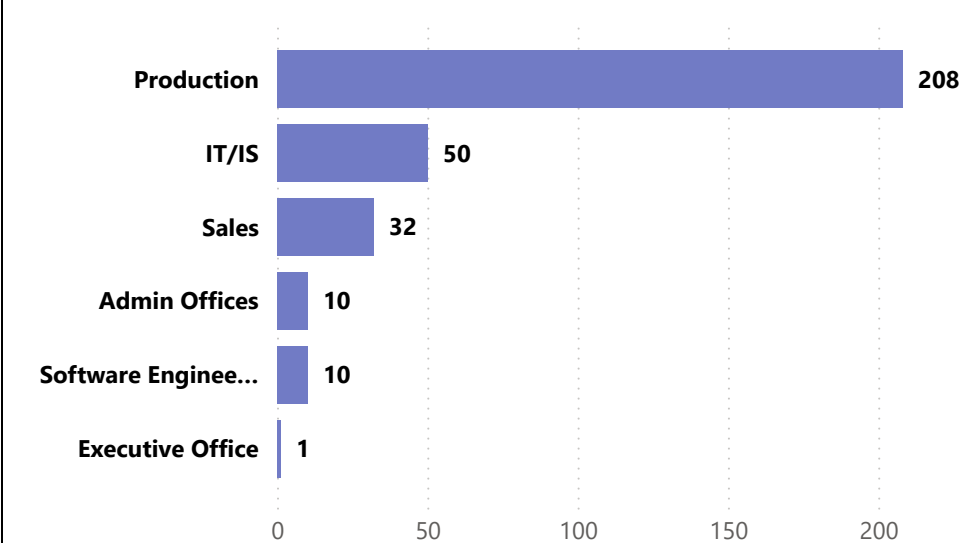
Total Salary by Department



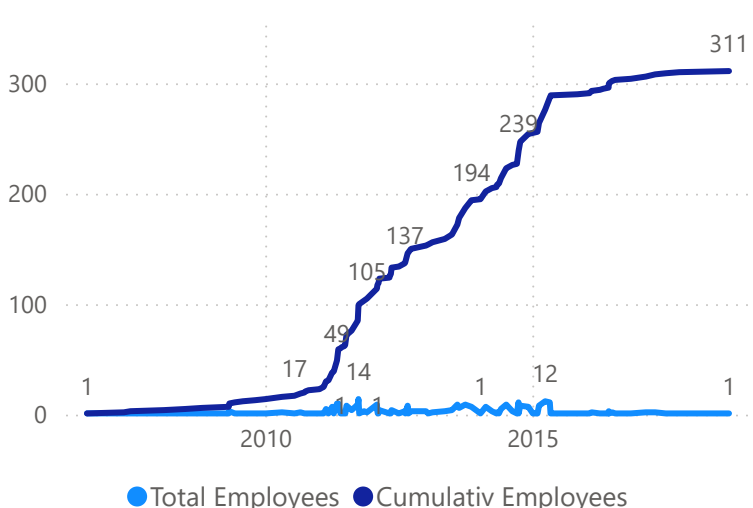
Emp Count by MaritalDesc



Total Employees by Department



Total Employees and Cumulativ Employees by DateofHire

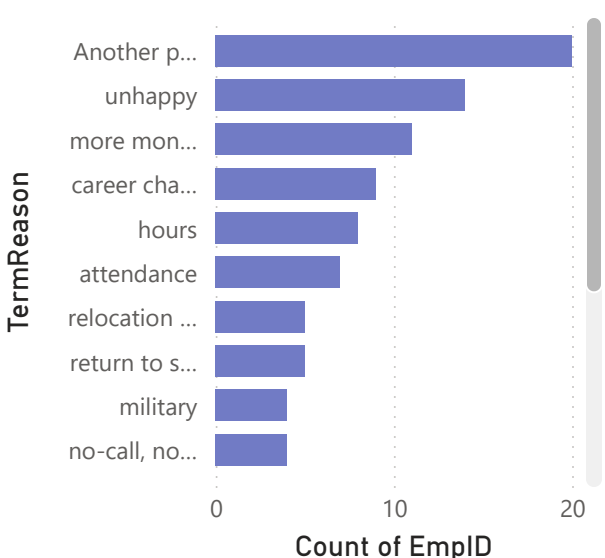


# HR ANALYSIS DASHBOARD

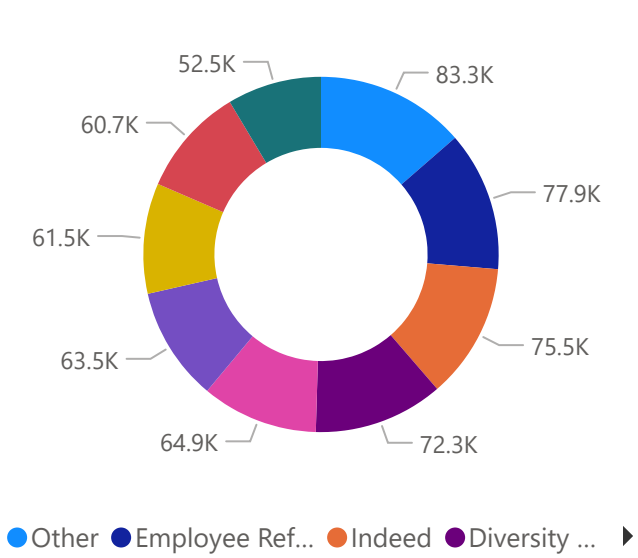
## Employee Details

Employee Name	Salary
King, Janet	\$2,50,000
Zamora, Jennifer	\$2,20,450
Houlihan, Debra	\$1,80,000
Foss, Jason	\$1,78,000
Corleone, Vito	\$1,70,500
Monroe, Peter	\$1,57,000
Roper, Katie	\$1,50,290
Ruiz, Ricardo	\$1,48,999
Roup, Simon	\$1,40,920
Dougall, Eric	\$1,38,888
Roehrlich, Bianca	\$1,20,000
<b>Total</b>	<b>\$2,14,65,433</b>

## Emp Count by TermReason



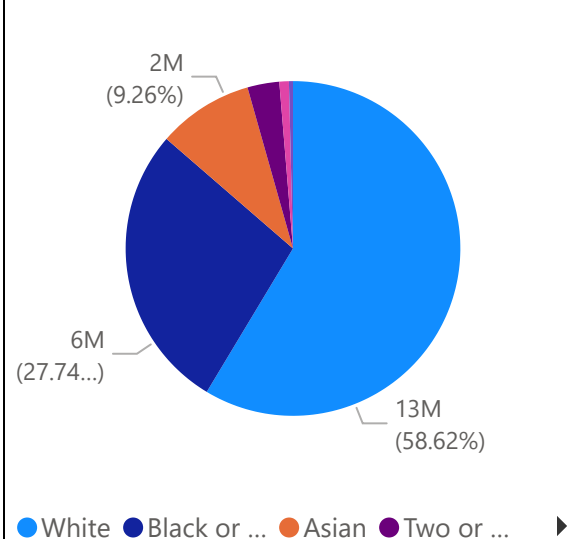
## Avg Salary by RecruitmentSource



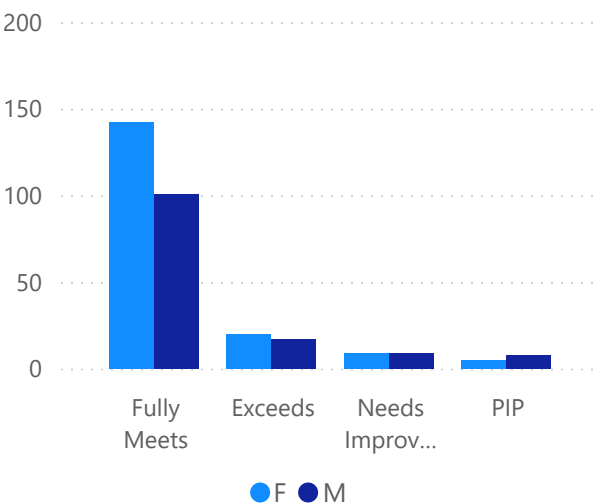
Employee_Name	EmpID	Sex	Salary
Houlihan, Debra	10272	F	\$1,80,000
King, Janet	10089	F	\$2,50,000
Zamora, Jennifer	10010	F	\$2,20,450

Employee_Name	Age
Adinolfi, Wilson K	28
Ait Sidi, Karthikeyan	40
Akinkuolie, Sarah	23
Alagbe, Trina	20
Anderson, Carol	22
Anderson, Linda	35
Andreola, Colby	35

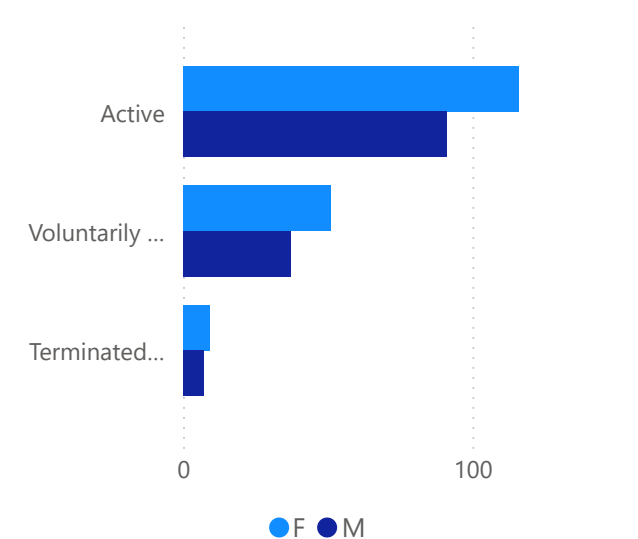
## Total Salary by RaceDesc



## Emp Count and Total Salary by PerformanceScore and Sex



## Emp Count by EmploymentStatus and Sex



Department	Emp Count	% Distributic
Software Engineering	10	3.22
Sales	32	10.29
Production	208	66.88
IT/IS	50	16.08
Executive Office	1	0.32
Admin Offices	10	3.22
<b>Total</b>	<b>311</b>	<b>100.00</b>

Emp Satisfaction	Emp Count	% Distribution
1	2	0.64%
2	9	2.89%
<b>Total</b>	<b>311</b>	<b>100.00%</b>