

Credit Card Customer Report

Total Revenue

57M

Total Interest

8.0M

Income

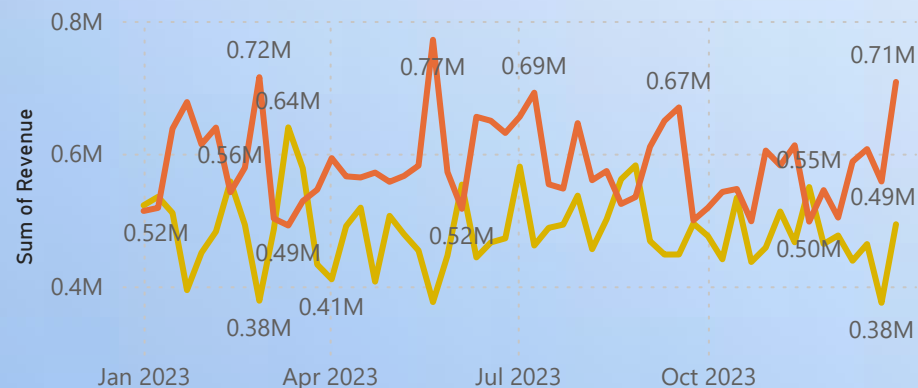
588M

CSS

3.19

Revenue by Week

gender ● F ● M



Q4

Q3

Q2

Q1

week_start_date

All

Swipe

743.50M

Online


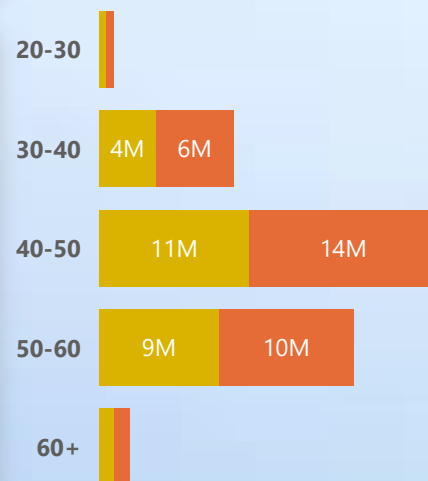
740.94M

Chip

740.36M

Age Group


gender ● F ● M



customer_job	Sum of Revenue	Sum of income	Sum of interest_earned
Blue-collar	7040606	73516911	9,67,751.42
Businessman	17697472	190350431	25,84,604.01
Govt	8335534	90834727	11,82,230.84
Retirees	4617448	49619308	6,41,692.22
Selfemployeed	8542826	77659931	11,41,510.40
White-collar	10283124	105618475	14,64,690.92
Total	56517011	587599783	79,82,479.81


Top 5 State

gender ● F ● M



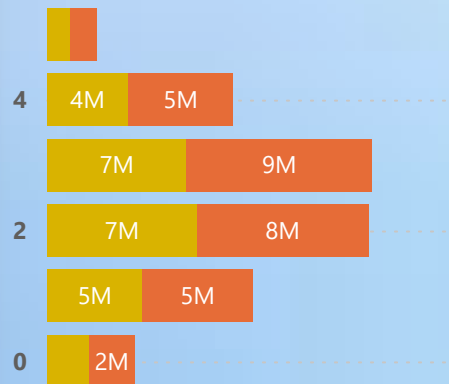
Salary Group

gender ● F ● M



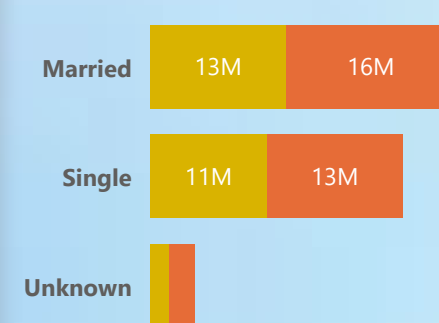
Dependent Count

gender ● F ● M



Marital Status

gender ● F ● M



Education Level

gender ● F ● M

