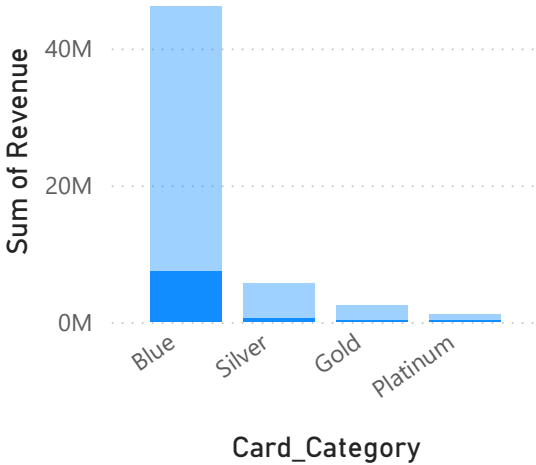


Sum of Revenue by Card_Category



Delinquent_Acc	Blue-collar	Businessman	Govt	Retirees	Selfemployeed	White-collar	Total
0	14.76%	17.81%	13.97%	9.15%	23.82%	14.41%	93.93%
1	0.86%	1.00%	1.12%	0.60%	1.65%	0.84%	6.07%
Total	15.62%	18.81%	15.09%	9.75%	25.47%	15.26%	100.00%

week_num2	Current_week_revenue	Previous_weeek_revenue	Wow_Revenue
52	9,33,134.43	10,70,439.10	-12.83%
51	10,70,439.10	10,26,549.11	4.28%
50	10,26,549.11	9,80,152.37	4.73%
49	9,80,152.37	10,08,776.60	-2.84%

Activation_30_Days	%GT Count of Activation_30_Days
0	42.10%
1	57.90%
Total	100.00%

Credit Card Transaction Report

Revenue

55M

Transaction Amount

45M

Total Interest

8M

Transaction Count

656K

Q4

Q3

Q2

Q1

Week_Start_Date

All

F

M

Silver

Blue

Gold

Platinum

Med

Low

High

Card_Category	Sum of Revenue	Sum of Total_Trans_Amt	Sum of Interest_Earned
---------------	----------------	------------------------	------------------------

Platinum	1135608	953314	161629
----------	---------	--------	--------

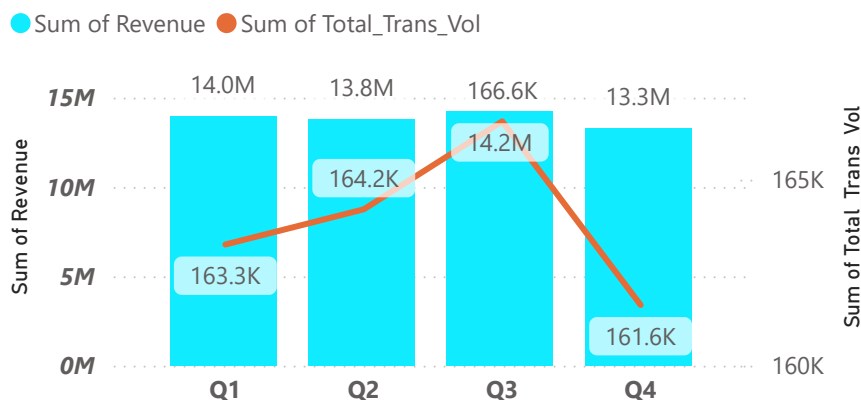
Gold	2454072	2024078	373784
------	---------	---------	--------

Silver	5586332	4586746	812081
--------	---------	---------	--------

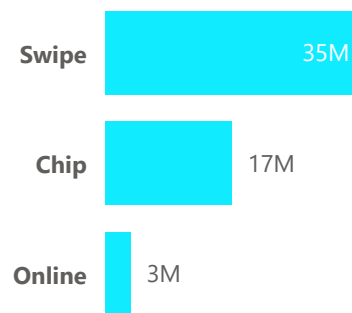
Blue	46139398	36957875	6495888
------	----------	----------	---------

Total	55315410	44522013	7843382
-------	----------	----------	---------

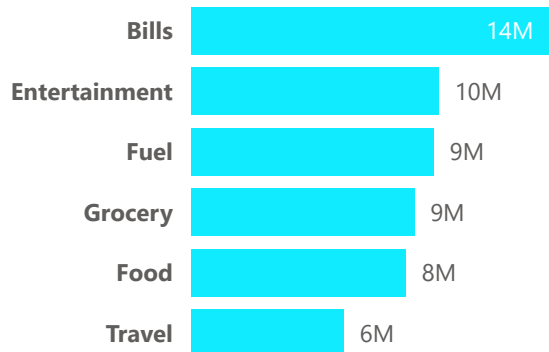
QTR Revenue and Total Trans



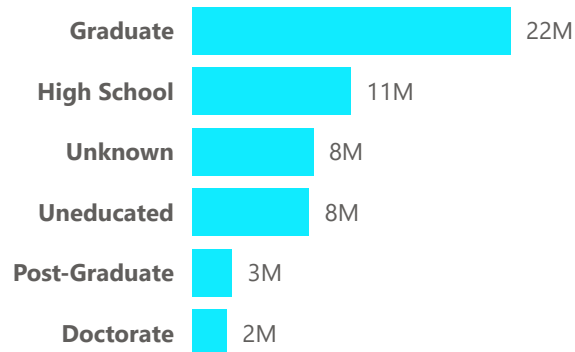
Revenue by Use Chip



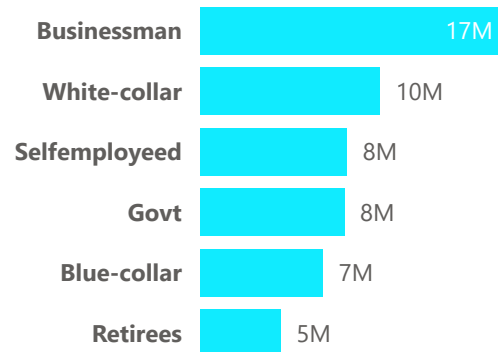
Revenue by Exp Type



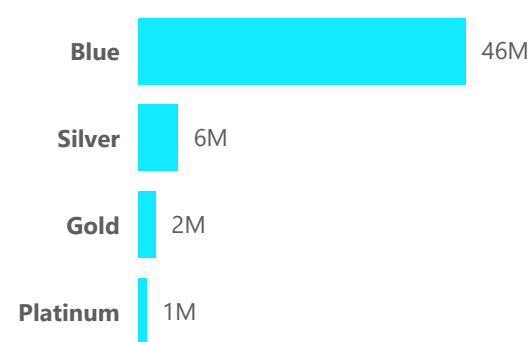
Revenue by Education



Revenue by Customer job



Revenue by Card Category



Credit Card Customer Report

Revenue

55M

Income

588M

Total Interest

8M

CSS

3.19

Q4

Q3

Q2

Q1

Date

All

M

30M

F

25M

Swipe

Online

Chip

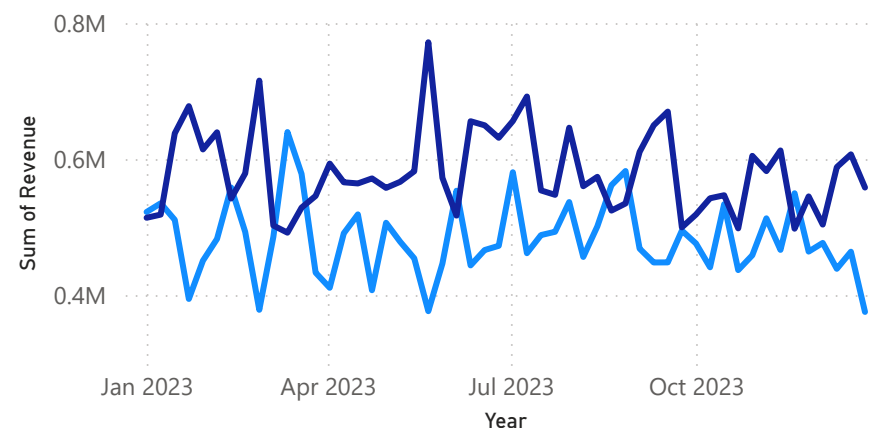
Silver

Blue

Gold

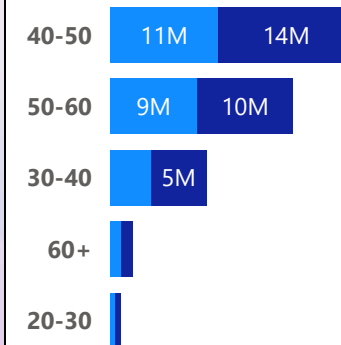
Platinum

Sum of Revenue by Year, Quarter, Month, Day and Gender

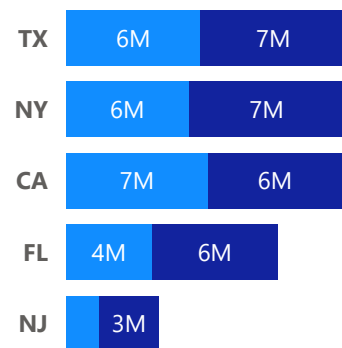


Customer_Job	Sum of Revenue	Sum of Income	Sum of Interest_Earned
Blue-collar	6904279	73516911	952801
Businessman	17387832	190350431	2539390
Govt	8111701	90834727	1160016
Retirees	4535184	49619308	630359
Selfemployed	8261758	77659931	1119742
Total	55315410	587599783	7843382

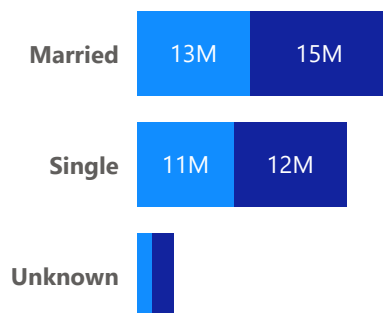
Revenue by Age Group



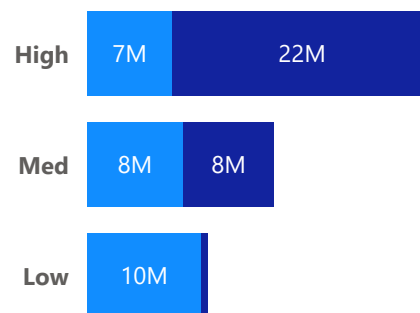
Revenue by State



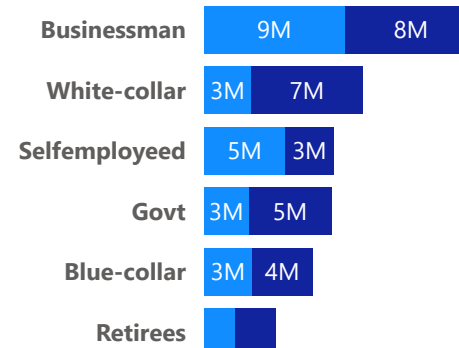
Revenue by Marital Status



Revenue by Income Group



Revenue by Customer Job



Revenue by Dependent

