

COVID CARE CENTRE

INTRODUCTION

1.1 Introduction to Project

Covid-19 pandemic is sweeping through India at a pace that has staggered scientists. Daily case numbers have exploded since early March 2020 and are increasing exponentially. This pandemic has affected the lives of many people in different ways. In a country like India where there is a huge population, it is very difficult for the governments to provide all required amenities for the people. Social distancing was mandated and everything was preferred online as it is risky to be present at a place where there are chances for the virus to be spread. For the safety of oneself in these tough times, best practice is to get adapted to online systems.

During these difficult times, it is very hard for a person to go to the hospital to book an appointment and also is very risky. It is also better if we are able to see the doctor's availability in advance so that they can plan accordingly. With the use of advancements in technology, we have come up with a solution to overcome this situation and make the process easier and safer.

1.2 Purpose of the Project

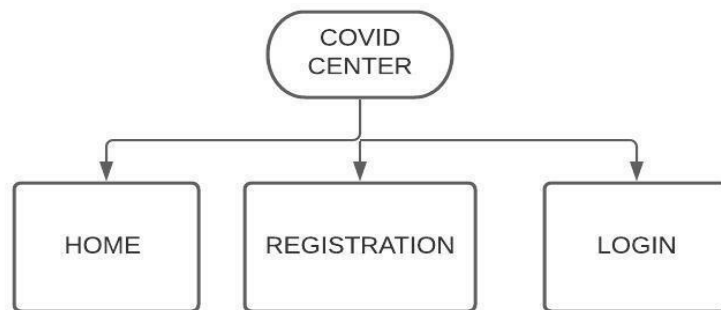
The entire project is an online based application. It deals with multiple services that a hospital offers which makes it easier for people to book their slots in prior.

1. This application has features like Booking an appointment, ambulance, Bed, etc. It can also show the availability of the bed and also the doctor for the day. This application will be showing the availability of beds in all the areas in order to help people during an emergency.

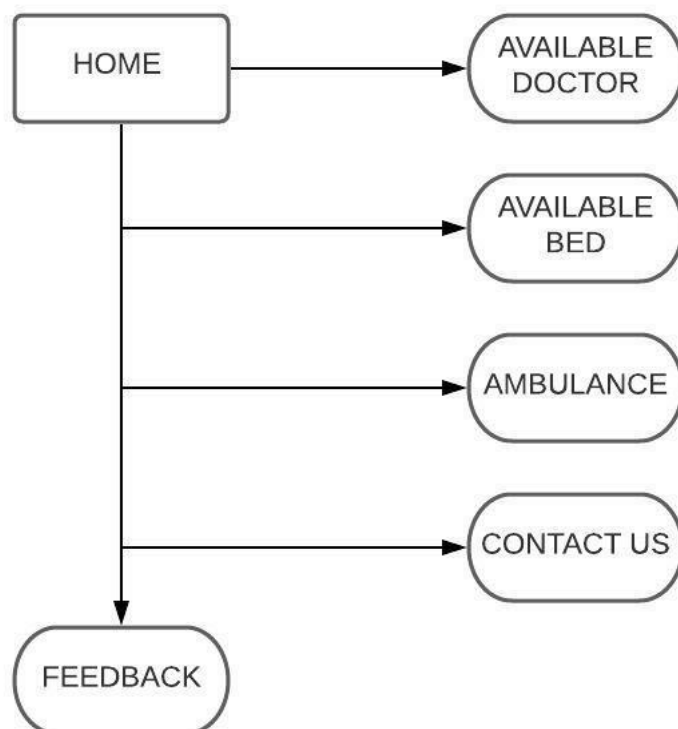
2. The system is very user friendly, and users can post help requests very easily just with a click.

3. Currently the system allows requests for basic services like, Booking a slot for vaccination , Booking an ambulance and checking the availability of the beds.
4. The application has a user login in which people can track their bookings and contact the officials in case of any need.
5. Users will have to register themselves so that they can book for slots near their area of residence and also keep a track of what they have booked and the status.

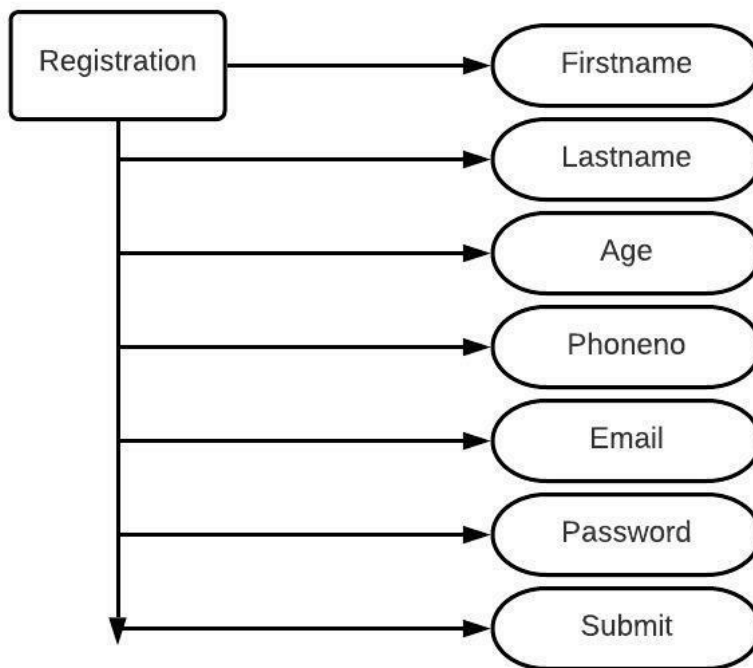
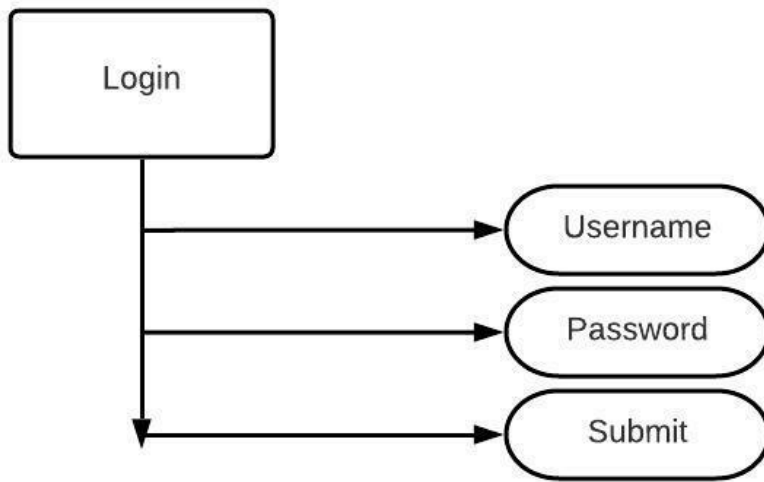
Module 1: Project Overview



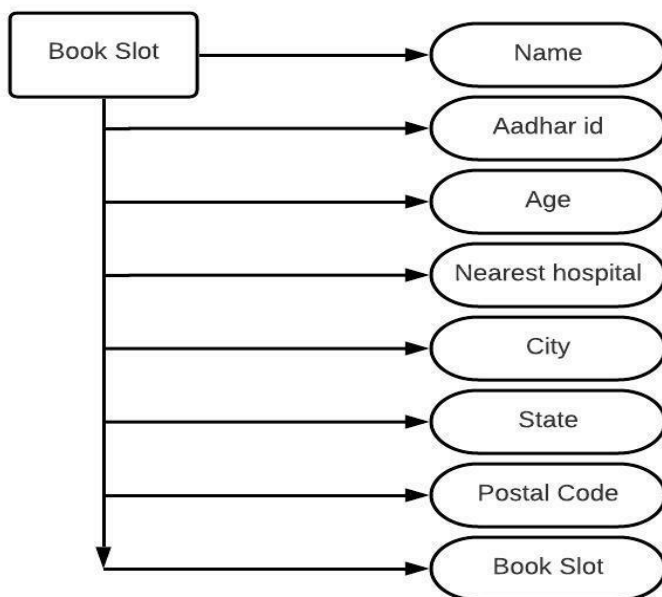
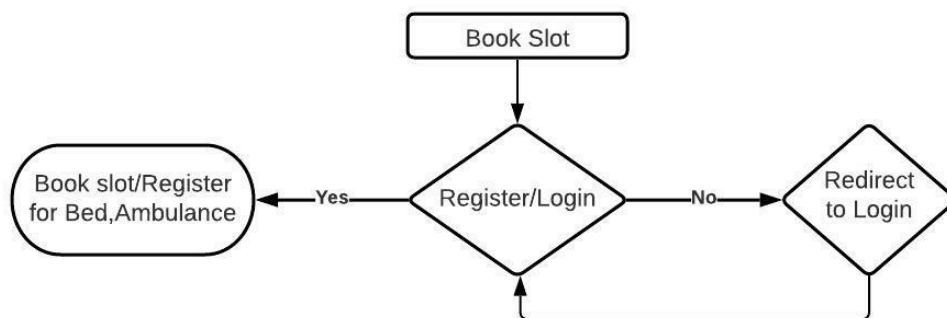
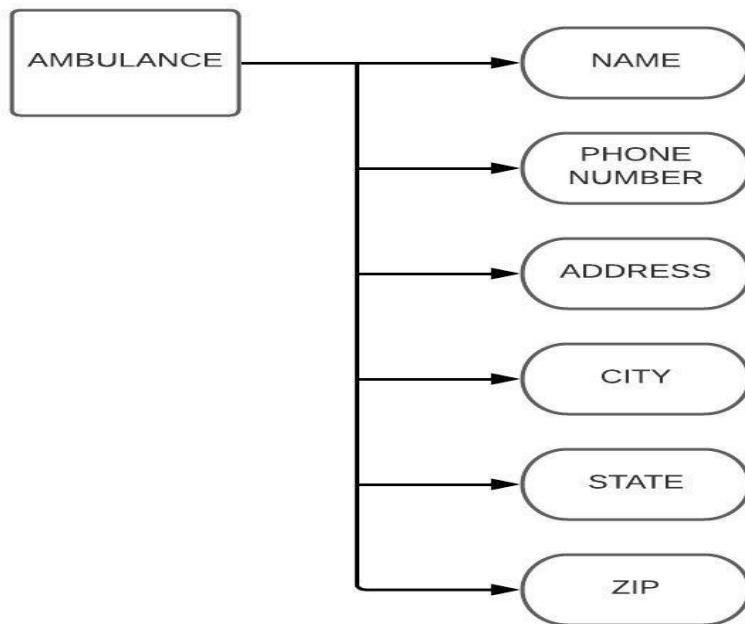
Module 2: Home Page Contents



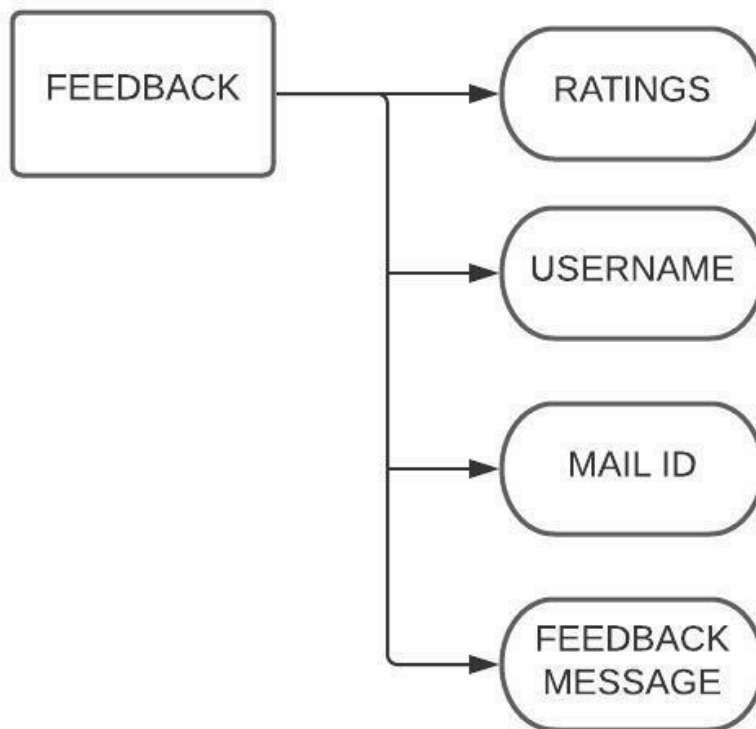
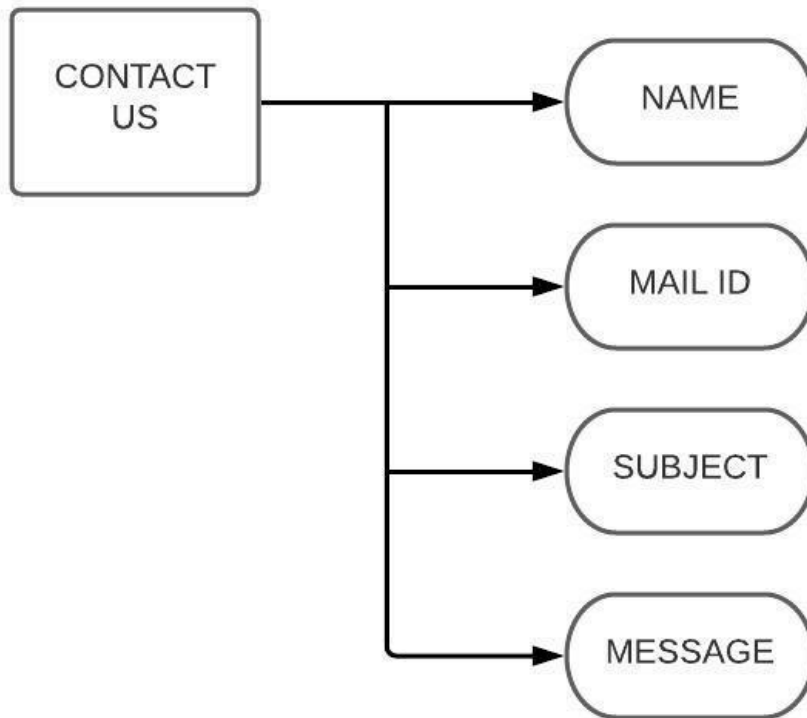
Module 3 : Login & Register page



Module 4 : Booking Page



Module 5: Contact us and Feedback Page



FORMS:

1. Login Form:

Username	<input type="text"/>
Password	<input type="password"/>
	<input type="submit" value="submit"/>

2. Register Form:

Firstname	<input type="text"/>
Lastname	<input type="text"/>
Age	<input type="text"/>
Phone Number	<input type="text"/>
Email	<input type="text"/>
Password	<input type="password"/>
<input type="checkbox"/>	Is Aarogya Setu App installed in your phone
	<input type="submit" value="submit"/>

3. Slot Booking Form:

Name	<input type="text"/>
Aadhar Card Number	<input type="text"/>
Age	<input type="text"/>
Nearest Hospital	<input type="text"/>
City	<input type="text"/>
State	<input type="text"/>
Postal Code	<input type="text"/>
	<input type="button" value="Book Slot"/>

4. Bed Booking Form:

Name

Full Name

Cost of Bed

500

Oxygen Needed

10
20
30
40
50

Address

Submit

5. Ambulance Booking Form:

Full Name

name

Enter Phone Number

+91

Address

Apartment, studio, or floor

City

State

Choose...

Zip

Submit

6. Contact Us Form:


Contact us

Do you have any questions?

<input type="text"/>	<input type="text"/>
Your name	Your email
<input type="text"/>	
Subject	
<input type="text"/>	
Your message	
<input type="button" value="Send"/>	

7. Feedback Form:

Feedback

<input type="text"/>	<input type="text"/>
Your name	Your email
<input type="text"/>	
Your message	
<div></div>	
<input type="button" value="Send"/>	