

E**NTERTAINERS DATA ANALYSIS**

- ▶ Analyzing entertainers data & extract helpful insights

INTRODUCTION

- ❖ Have you ever wondered what makes your favorite singers, actors, and performers so special?
- ❖ They're the entertainers who light up our screens and stages, bringing joy and excitement into our lives. But have you ever thought about how they do it?



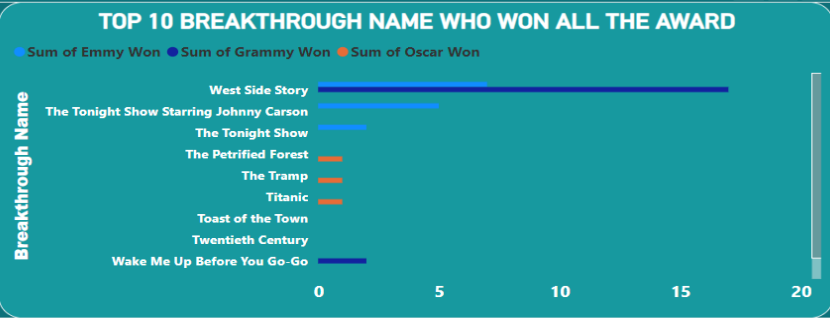
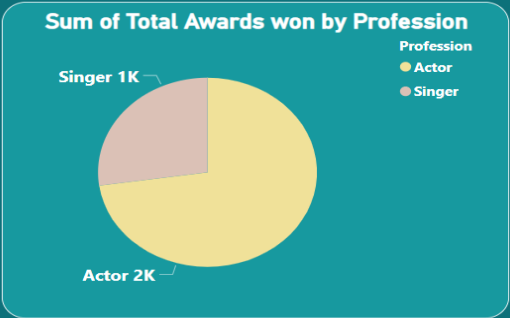
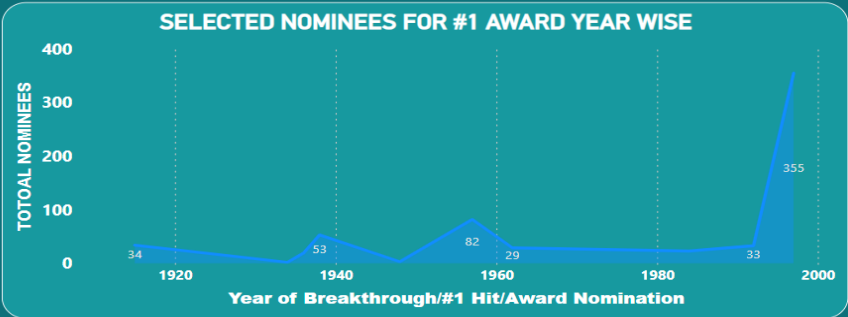
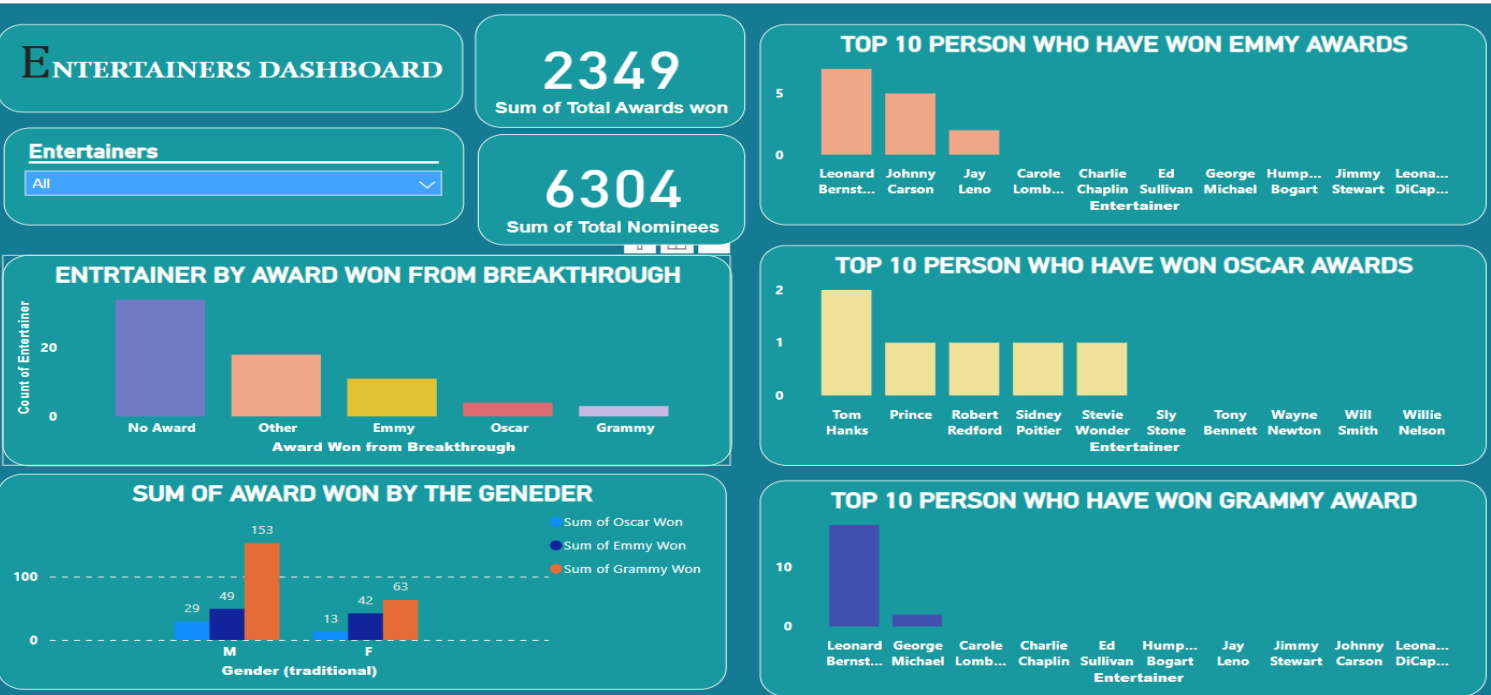
Project Methodolgy

- **Data Cleaning**
- **Analyzing Data**
- **Critical Thinking**
- **Draw Insights**

Tools

- **Microsoft Excel**
- **Microsoft Power Bi**

Insights Dashboard



Analyzed Insights

❑ top 1 leonard Bernstein who have won emmy award and grammy award more than all participants

❑ Top 1 tom hanks who have won Oscar award more than all participants

❑ Highest ratio is emmy awards won by the entertainers is 15.71%

❑ Highest ratio is other awards won by the entertainers is 25.71%

❑ Gender ratio : male vs female

	M	F
1. Gammy award	49	13
2. Oscar award	153	63
3. Emmy award	29	42

Answer – it means the male ratio is more than the female ratio

❑ Actor professions that are highly selected for #1 in 1997 and this is more than all years

❑ Actors win more award than singer

❑ West side story and the tonight show starring johnny carson this is breakthrough name
that can lot of award able to win

THANK YOU