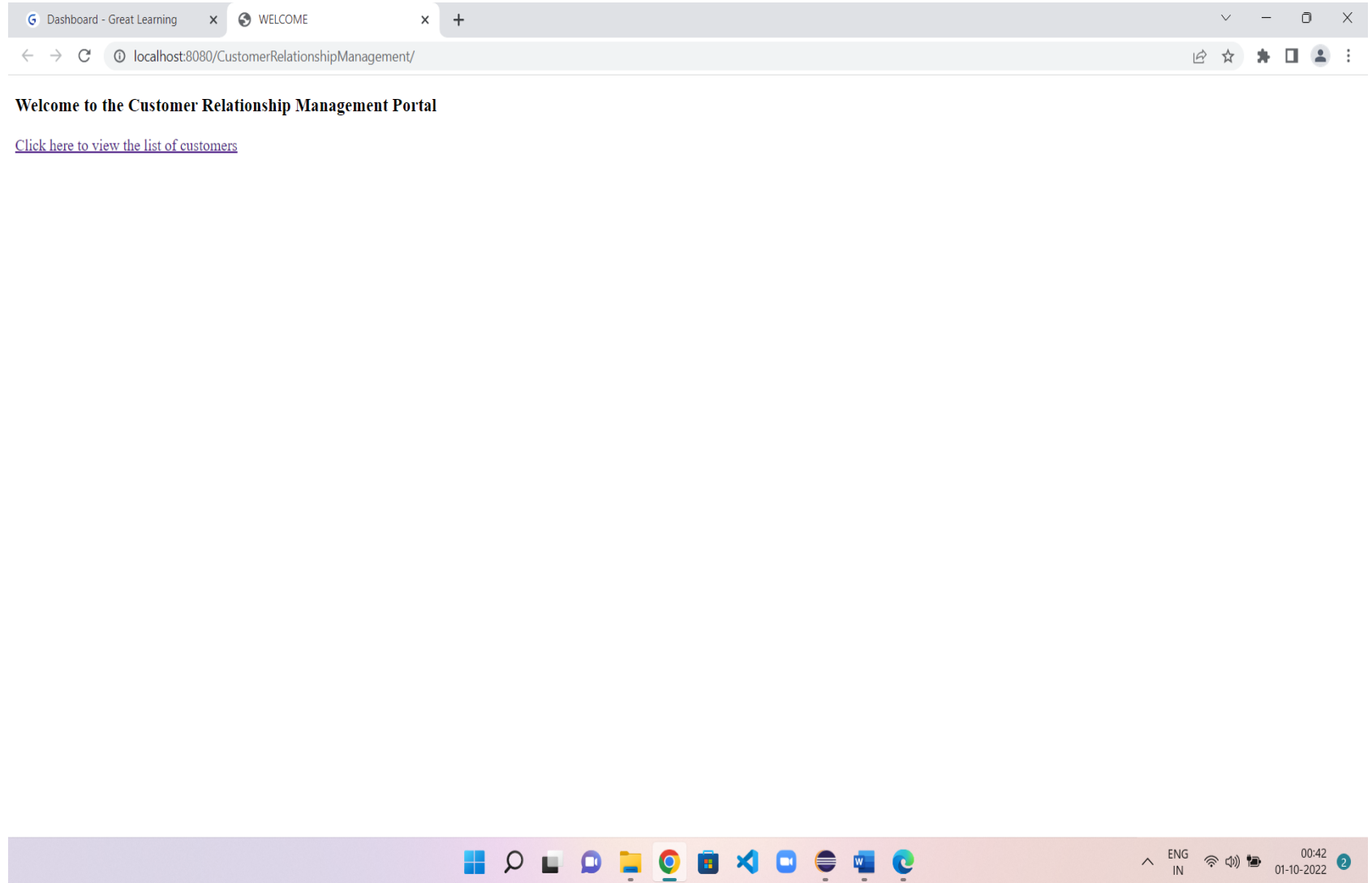


SCREENSHOTS OF DEMONSTRATION OF CRUD OPERATIONS

- **WELCOME PAGE**



- **Display list of customers**



Customers Directory

Add Customer

FirstName	LastName	Email	Action
Prajyoti	sabale	prajyoti.sabale1234@gmail.com	<button>Update</button> <button>Delete</button>
anup	mahalle	anup.mahale@gmail.com	<button>Update</button> <button>Delete</button>
Priti	Lothey	priti.lothey@gmail.com	<button>Update</button> <button>Delete</button>



1. ADD OPERATION

[Customer details form]

Dashboard - Great Learning x Save Customer x +

localhost:8080/CustomerRelationshipManagement/customer/showFormForAdd

Customer Directory

Customer

FirstName

LastName

Email

Save

[Back to Customer List](#)

Windows taskbar: ENG IN, 00:46, 01-10-2022

1.A) Entering new customer details

Dashboard - Great Learning x Save Customer x +

localhost:8080/CustomerRelationshipManagement/customer/showFormForAdd

Customer Directory

Customer

Trilok

Tripathi

trilok.tripathi@gmail.com

Save

[Back to Customer List](#)

localhost:8080/CustomerRelationshipManagement/customer/list

Windows taskbar: ENG IN, 00:48, 01-10-2022

1.B) Updated table after adding new customer named as “Trilok Tripathi”

Dashboard - Great Learning

Customers Directory













+

localhost:8080/CustomerRelationshipManagement/customer/list




Customers Directory

Add Customer

FirstName	LastName	Email	Action
Prajyoti	sabale	prajyoti.sabale1234@gmail.com	<button>Update</button> <button>Delete</button>
anup	mahalle	anup.mahale@gmail.com	<button>Update</button> <button>Delete</button>
Priti	Lothey	priti.lothey@gmail.com	<button>Update</button> <button>Delete</button>
Trilok	Tripathi	trilok.tripathi@gmail.com	<button>Update</button> <button>Delete</button>



ENG
IN



00:49
01-10-2022

2

2.UPDATE OPERATION

[Here, I am updating email-id of **Prajyoti Sabale** from '**prajyoti.sabale1234@gmail.com**' to '**prajyoti.sabale24@yahoo.com**']

Dashboard - Great Learning x Save Customer x +

localhost:8080/CustomerRelationshipManagement/customer/showFormForUpdate?customerId=6

Customer Directory

Customer

Prajyoti

sabale


prajyoti.sabale24@yahoo.com

Save

[Back to Customer List](#)

Windows taskbar: ENG IN, 00:52, 01-10-2022

2.a) After updating email to “prajyoti.sabale24@yahoo.com”



Customers Directory

Add Customer

FirstName	LastName	Email	Action
Prajyoti	sabale	prajyoti.sabale24@yahoo.com	<button>Update</button> <button>Delete</button>
anup	mahalle	anup.mahale@gmail.com	<button>Update</button> <button>Delete</button>
Priti	Lothey	priti.lothey@gmail.com	<button>Update</button> <button>Delete</button>
Trilok	Tripathi	trilok.tripathi@gmail.com	<button>Update</button> <button>Delete</button>



3.DELETE OPERATION

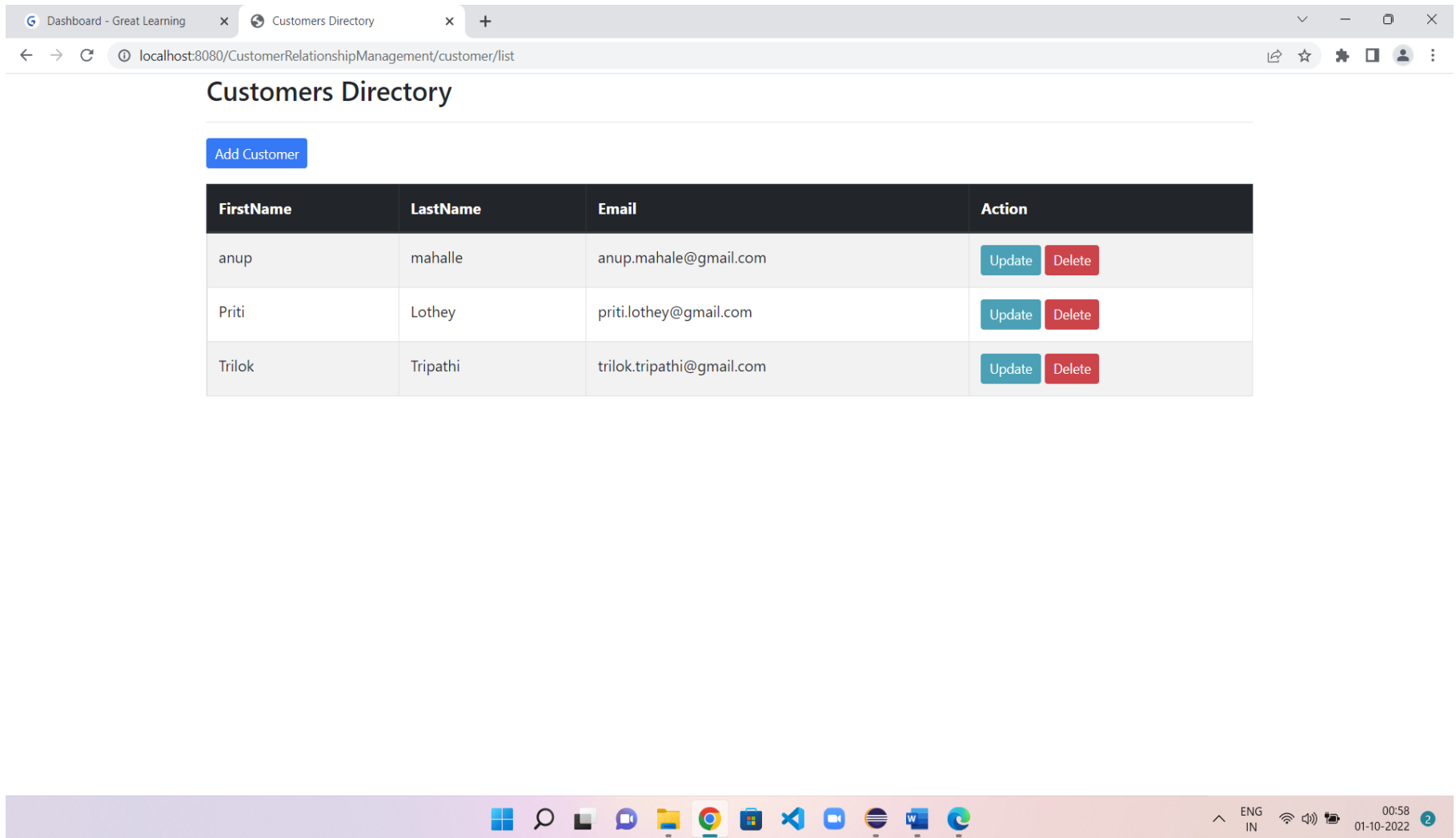
3.A) Deleting record of “Prajyoti Sabale”

The screenshot shows a web browser window with two tabs: "Dashboard - Great Learning" and "Customers Directory". The address bar displays the URL `localhost:8080/CustomerRelationshipManagement/customer/list`. The page title is "Customers Directory". A blue button labeled "Add Customer" is visible. A confirmation dialog box is open, displaying the text "localhost:8080 says" and "Are you sure you want to delete this Customer?", with "OK" and "Cancel" buttons. Below the dialog is a table with customer records.

FirstName	LastName	Email	Action
Prajyoti	sabale	prajyoti.sabale24@yahoo.com	<button>Update</button> <button>Delete</button>
anup	mahalle	anup.mahale@gmail.com	<button>Update</button> <button>Delete</button>
Priti	Lothey	priti.lothey@gmail.com	<button>Update</button> <button>Delete</button>
Trilok	Tripathi	trilok.tripathi@gmail.com	<button>Update</button> <button>Delete</button>

At the bottom of the browser window, the address bar shows `localhost:8080/CustomerRelationshipManagement/customer/delete?customerId=6`. The Windows taskbar at the bottom includes icons for the Start menu, Search, File Explorer, Chrome, and other applications, along with system status icons and a clock showing 00:55 on 01-10-2022.

3.b) Updated Table after Deleting record of “Prajyoti Sabale”



Customers Directory

Add Customer

FirstName	LastName	Email	Action
anup	mahalle	anup.mahale@gmail.com	<button>Update</button> <button>Delete</button>
Priti	Lothey	priti.lothey@gmail.com	<button>Update</button> <button>Delete</button>
Trilok	Tripathi	trilok.tripathi@gmail.com	<button>Update</button> <button>Delete</button>

“Prajyoti Sabale” record got deleted.

Here I am submitting the screenshots of all the CRUD operations.