



BANK LOAN REPORT | SUMMARY



Summary

Overview

Detail

State

AK

Grade

All

Purpose

All

Total Loan Applications

78

MTD

0.0K

MOM

77.8%

Total Funded Amount

\$1.0M

MTD

\$268K

MOM

116.3%

Total Amount Received

\$1.1M

MTD

\$300K

MOM

136.7%

Average Interest Rate

12.8%

MTD

13.3%

MOM

9.1%

Average DTI

15.0%

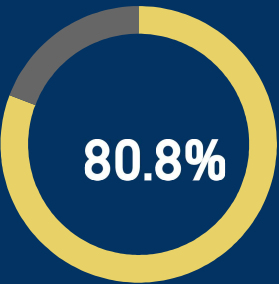
MTD

17.4%

MOM

24.8%

Good Loan Issued



Good Loan Applications

63.0

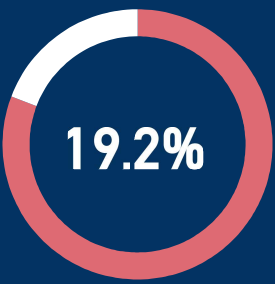
Good Loan Funded Amount

\$820.9K

Good Loan Amount Received

\$972.4K

Bad Loan Issued



Bad Loan Applications

15.0

Bad Loan Funded Amount

\$210.9K

Bad Loan Amount Received

\$136.2K

Loan Status

Loan_Status	Total Funded Amount	Total Amount Received	MTD Funded Amount	MTD Total Amount Received	Average Interest Rate	Average DTI
Charged Off	\$210,875	\$136,210	\$78,400	\$68,947	15.46%	14.89%
Current	\$58,000	\$76,063	\$58,000	\$76,063	16.05%	23.97%
Fully Paid	\$762,925	\$896,297	\$132,000	\$154,582	12.03%	14.79%
Grand Total	\$1,031,800	\$1,108,570	\$268,400	\$299,592	12.79%	15.04%



BANK LOAN REPORT | Overview



Total Loan Applications

38.6K

MTD
4.3K

MOM
6.9%

Total Funded Amount

\$435.8M

MTD
\$54M

MOM
13.0%

Total Amount Received

\$473.1M

MTD
\$58M

MOM
15.8%

Average Interest Rate

12.0%

MTD
12.4%

MOM
3.5%

Average DTI

13.3%

MTD
13.7%

MOM
2.7%

Summary

Overview

Detail

Select Measure

Total Loan applicat... ▾

State

All ▾

Grade

All ▾

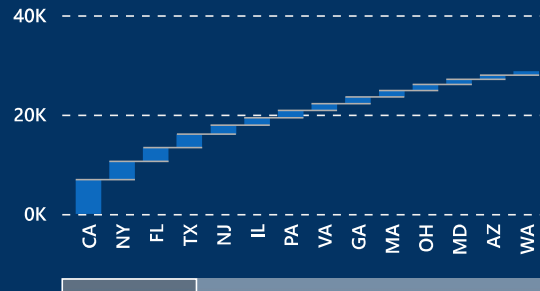
Good vs Bad Loan

All ▾

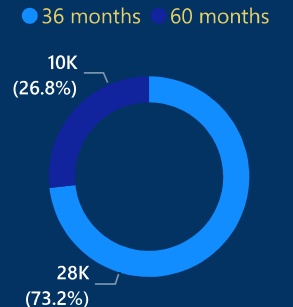
Total Loan applications by Month



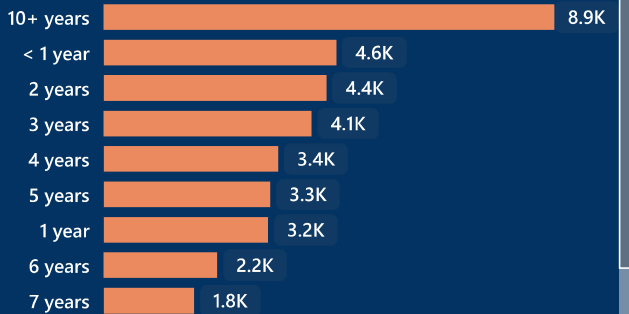
Total Loan applications and Good Loan % by State



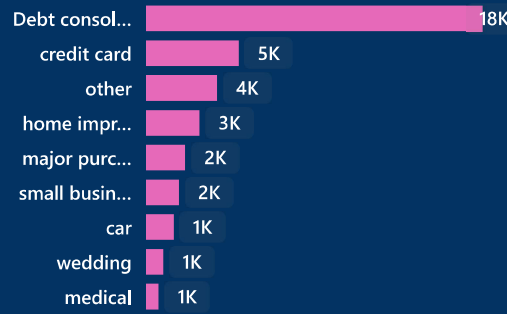
Total Loan applications by Term



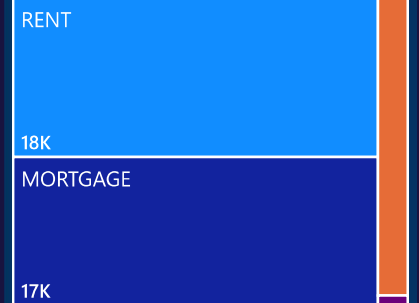
Total Loan applications by Employee_length



Total Loan applications by purpose



Total Loan applications by Home_ownership





BANK LOAN REPORT | Details



Total Loan Applications

38.6K

MTD 4.3K
MOM 6.9%

Total Funded Amount

\$435.8M

MTD \$54M
MOM 13.0%

Total Amount Received

\$473.1M

MTD \$58M
MOM 15.8%

Average Interest Rate

12.0%

MTD 12.4%
MOM 3.5%

Average DTI

13.3%

MTD 13.7%
MOM 2.7%

Summary

Overview

Detail

State

All

Grade

All

Good Vs Bab Loan

All

ID	Purpose	Home_Ownership	Grade	Sub_Grade	Issue_Date	Total Funded Amount	Sum of Int_rate	Sum of Installment	Total Amount Received
632417	small business	OWN	F	F1	Tuesday, May 11, 2021	\$35,000	0.20	932.17	\$10,430
653921	renewable_ene rgy	MORTGAGE	D	D5	Thursday, March 11, 2021	\$35,000	0.16	851.51	\$39,846
668166	credit card	MORTGAGE	G	G2	Thursday, February 11, 2021	\$35,000	0.20	936.66	\$53,494
670409	Debt consolidation	RENT	F	F3	Thursday, February 11, 2021	\$35,000	0.19	907.73	\$49,122
672549	credit card	MORTGAGE	E	E3	Thursday, February 11, 2021	\$35,000	0.17	872.48	\$52,349
672680	Debt consolidation	OWN	E	E1	Thursday, February 11, 2021	\$35,000	0.16	858.59	\$35,479
673070	Debt consolidation	MORTGAGE	E	E4	Thursday, February 11, 2021	\$35,000	0.18	879.47	\$3,511
673667	credit card	MORTGAGE	D	D5	Thursday, February 11, 2021	\$35,000	0.16	851.51	\$41,509
674426	Debt consolidation	MORTGAGE	F	F1	Thursday, March 11, 2021	\$35,000	0.18	893.54	\$53,612
674448	Debt consolidation	MORTGAGE	G	G2	Thursday, February 11, 2021	\$35,000	0.20	936.66	\$56,199
674846	home improvement	MORTGAGE	C	C4	Thursday, February 11, 2021	\$35,000	0.14	1,192.83	\$41,819
674982	Debt	MORTGAGE	G	G4	Thursday, February 11, 2021	\$35,000	0.21	951.21	\$14,374