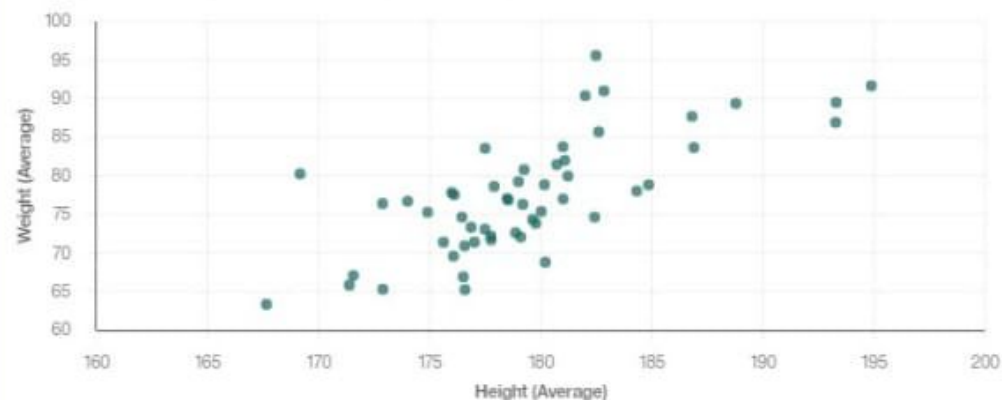
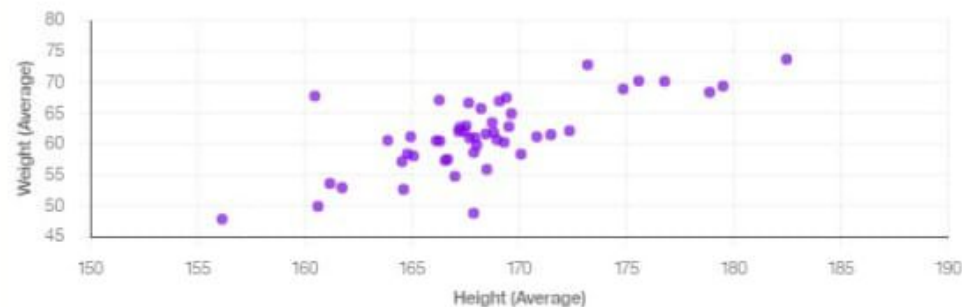


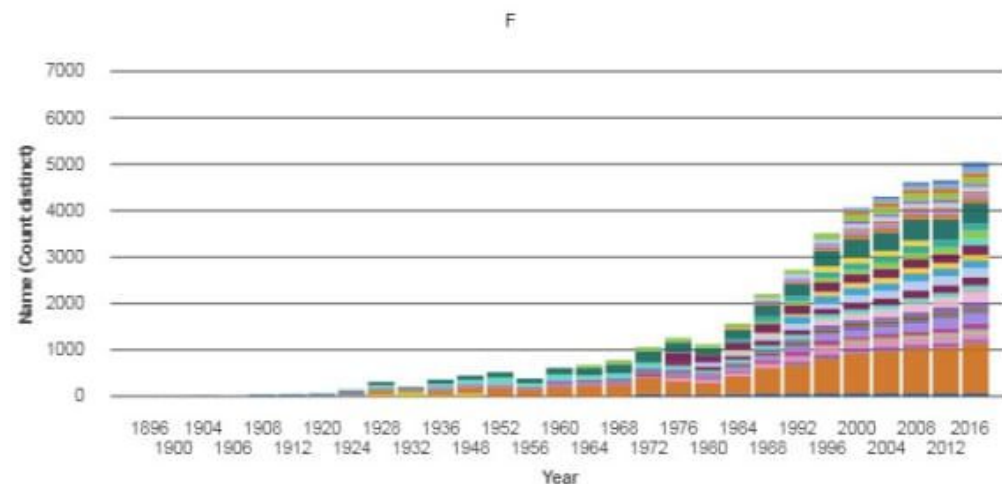
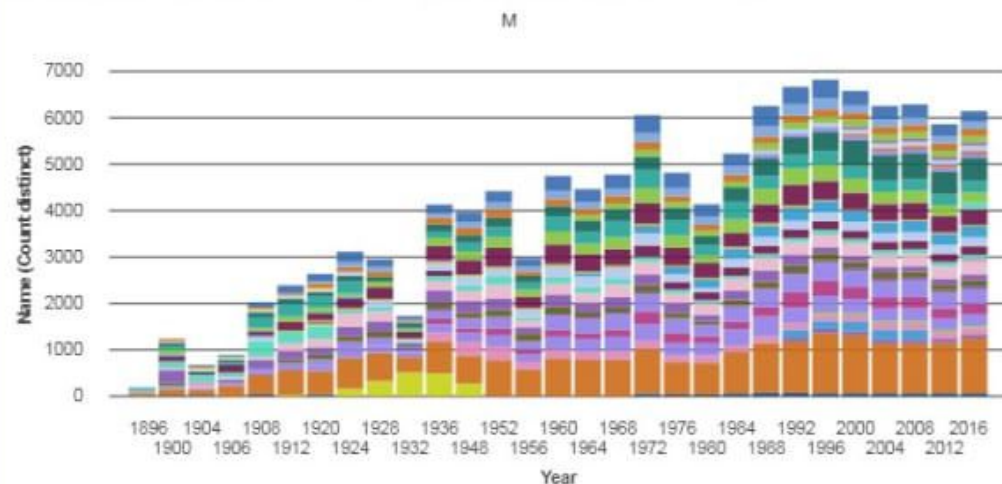
Average in height vs Average in weight across men's sports



Average in height vs Average in weight across women's sports



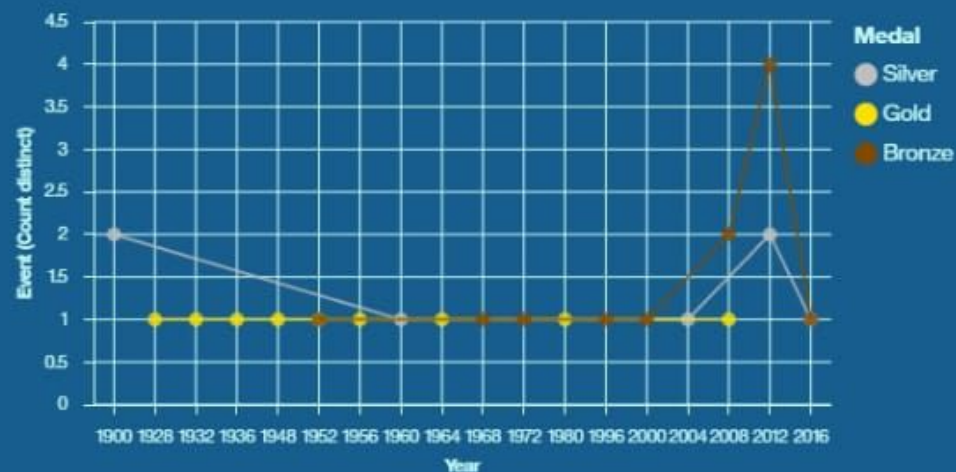
M - F participation in various sports throughout the years



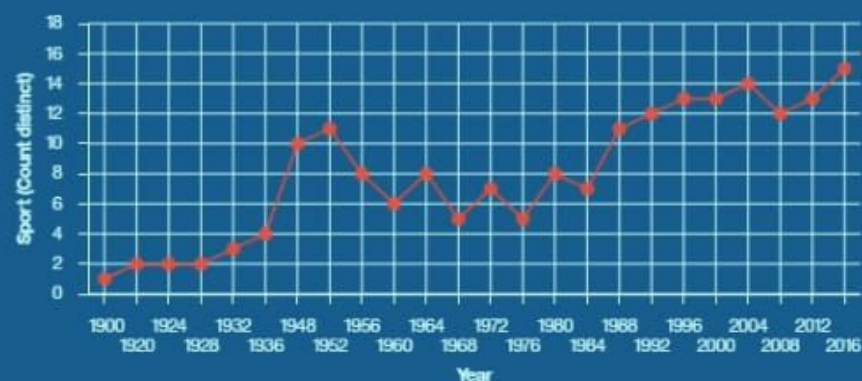


Analysis Of Countries

Medals Growth Rate Graph




Sports Growth Rate Graph



Athlete

| | Medal | |
|---------------------|-------|--|
| Abhiv Bindra | 1 | |
| Ahmed Sher Khan | 1 | |
| Ahsan Muhammad Khan | 1 | |
| Ajitpal Singh Kular | 1 | |

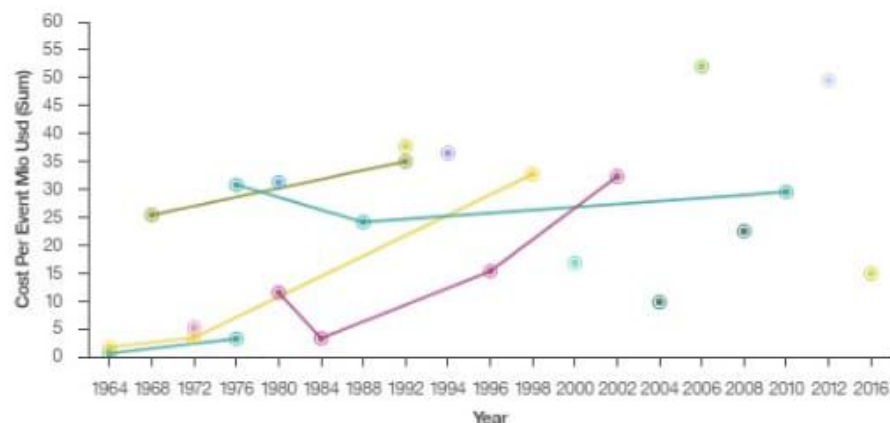
Average Age w.r.t Sports held





Financial Analysis of Olympic Games

Host Wise Cost Per Event



Cost Per Athlete In Every Olympic



Year - Games

- 1980 | Lake Placid
- 1964 | Innsbruck
- 1968 | Grenoble
- 1972 | Munich
- 1992 | Barcelona
- 2000 | Sydney
- 1984 | Los Angeles
- 2004 | Athens
- 2012 | London
- 1972 | Sapporo

Net Revenue Per Olympics





Analysis Of Athletes

Total Athletes

11,174

No. of Athletes who had won Medal

1,855

Gold

306

Silver

304


Bronze

305

Comparing The top 2 Olympic Athletes Ever Played



| | | |
|------------------|--|-----------------------------------|
| Name : | Jesse Owens | Michael Phelps |
| Sports : | Track & Field | Swimming |
| Medals Won : | 4 Gold Medals | 28 (23 G, 3 S, 2 B) |
| No. of Records : | 3 World Records, 1 Tied Olympic Record | 7 World Records, 1 Olympic Record |
| Years Active : | 10 Years (USA) | 16 Years (USA) |

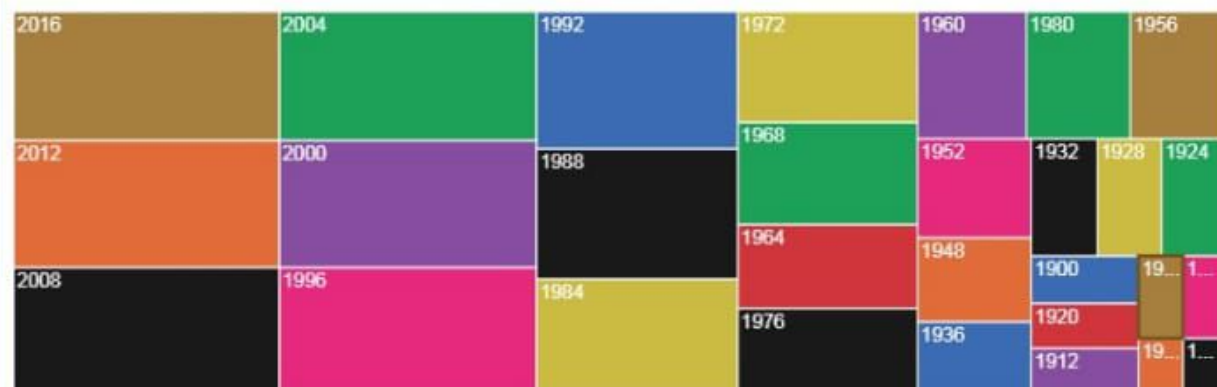




ANALYSIS OF OLYMPIC GAMES (1896 - 2016)



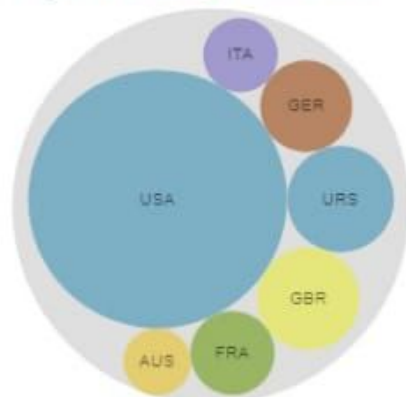
Participating Nations



Host Cities



Top 7 Winning Countries



Year wise M-F participation in %

