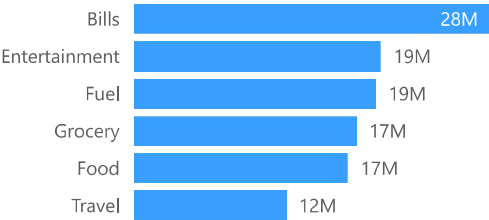


Credit Card transaction report

Revenue by exp_type



Interest earned

16M

Total Revenue

111M

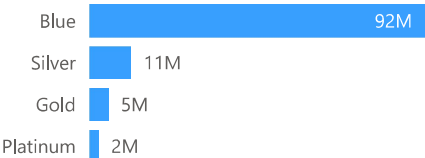
Transaction Amount

89M

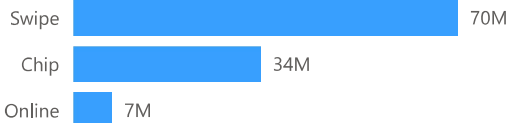
Transaction Count

1M

Revenue by card_category

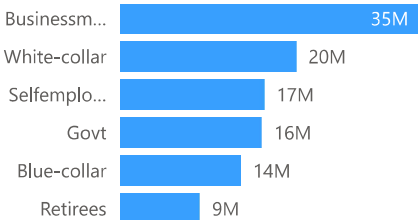


Revenue by Chip

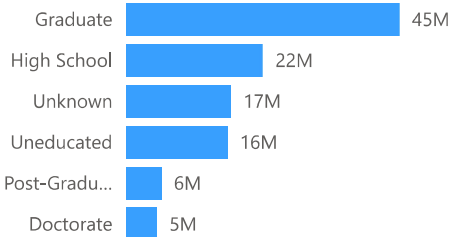


card_category	Sum of revenue	Sum of total_trans_amt	Sum of interest_earned
Blue	9,22,78,795.48	73915750	1,29,91,775.48
Gold	49,08,144.32	4048156	7,47,568.32
Platinum	22,71,216.10	1906628	3,23,258.10
Silver	1,11,72,664.56	9173492	16,24,162.56
Total	11,06,30,820.46	89044026	1,56,86,764.46

Revenue by Customer_Job



Revenue by Education



week_start_date

01 January 2023	08 January 2023	15 January 2023
22 January 2023	29 January 2023	05 February 2023
12 February 2023	19 February 2023	26 February 2023

Qtr revenue and transaction count

