

# Credit Card Customer Report

Revenue

57M

Total Interest

8M

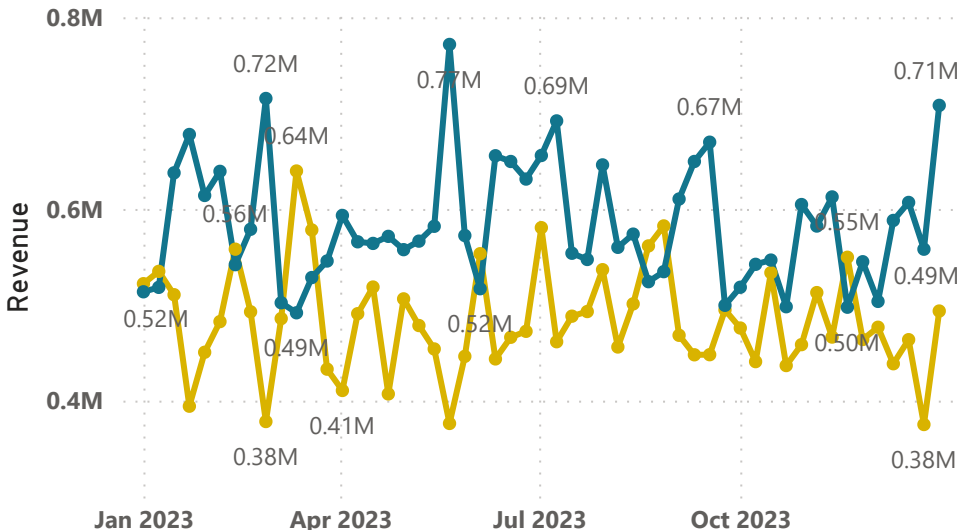
Income

588M

CSS

3.19

Revenue by Week



Q4

Q3

Q2

Q1

Week\_Start\_Date

All

Age Group

20-30

30-40

40-50

50-60

60+

6M

11M

9M

10M

6M

14M

10M

10M

M

31M

F

26M

Gold

Silver

Blue

Platinum

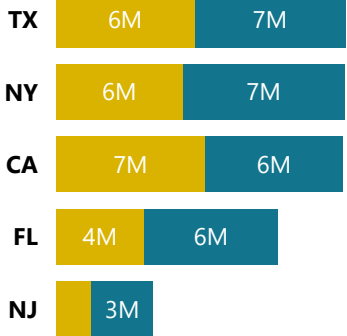
Low

Med

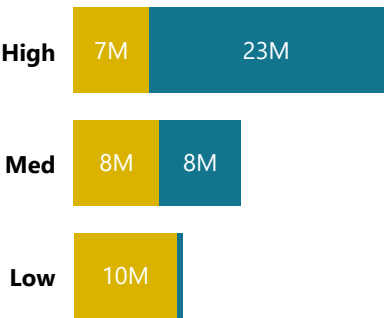
High

Customer_Job	Sum of Revenue	Sum of Total_Trans_Amt	Sum of Income
Businessman	1,76,97,472	1,45,38,883	19,03,50,431
White-collar	1,02,83,124	83,59,688	10,56,18,475
Selfemployeed	85,42,826	66,40,301	7,76,59,931
Govt	83,35,534	67,01,573	9,08,34,727
Blue-collar	70,40,606	56,02,930	7,35,16,911
Retirees	46,17,448	36,89,646	4,96,19,308
Total	5,65,17,011	4,55,33,021	58,75,99,783

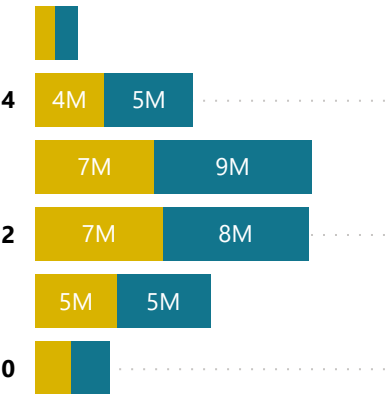
Top 5 States



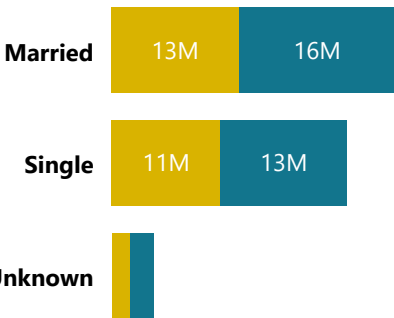
Income Group



Dependent Count



Marital Status



Education Level

