

BANK LOAN REPORT | SUMMARY



Summary

Overview

Details

State

All

Grade

All

Purpose

All

Total Loan Applications

38.6K

MTD

4.3K

MoM

6.9%

Total Funded Amount

\$435.8M

MTD

\$54.0M

MoM

13.0%

Total Amount Received

\$473.1M

MTD

\$58.1M

MoM

15.8%

Average Interest Rate

12.0%

MTD

12.4%

MoM

3.5%

Average DTI

13.3%

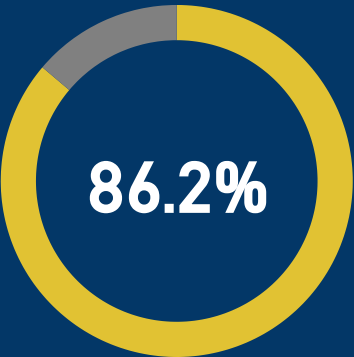
MTD

13.7%

MoM

2.7%

GOOD LOAN ISSUED



Good Loan Application

33K

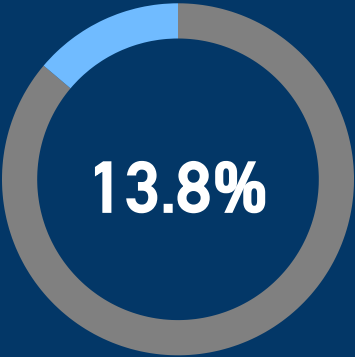
Good Loan Funded Amount

\$370.2M

Good Loan Received Amount

\$435.8M

BAD LOAN ISSUED



Bad Loan Application

5K

Bad Loan Funded Amount

\$65.5M

Bad Loan Received Amount

\$37.3M

LOAN STATUS

Loan Status	Total Loan Applications	Total Funded Amount	Total Amount Received	MTD Funded Amount	MTD Total Amount Received	AVG Interest Rate	AVG DTI
Current	1098	\$1,88,66,500	\$2,41,99,914	\$39,46,625	\$49,34,318	15.10%	14.72%
Charged Off	5333	\$6,55,32,225	\$3,72,84,763	\$87,32,775	\$53,24,211	13.88%	14.00%
Fully Paid	32145	\$35,13,58,350	\$41,15,86,256	\$4,13,02,025	\$4,78,15,851	11.64%	13.17%
Grand Total	38576	\$43,57,57,075	\$47,30,70,933	\$5,39,81,425	\$5,80,74,380	12.05%	13.33%

# BANK LOAN REPORT | OVERVIEW



Summary

Overview

Details

Select Measure

Total Loan Applications

State

All

Grade

All

Good vs Bad Loan

All

Total Loan Applications

38.6K

MTD

4.3K

MoM

6.9%

Total Funded Amount

\$435.8M

MTD

\$54.0M

MoM

13.0%

Total Amount Received

\$473.1M

MTD

\$58.1M

MoM

15.8%

Average Interest Rate

12.0%

MTD

12.4%

MoM

3.5%

Average DTI

13.3%

MTD

13.7%

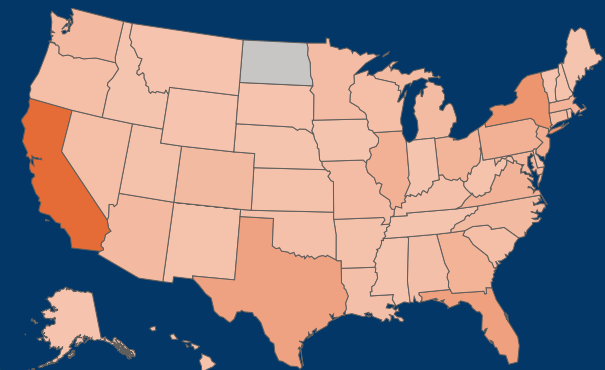
MoM

2.7%

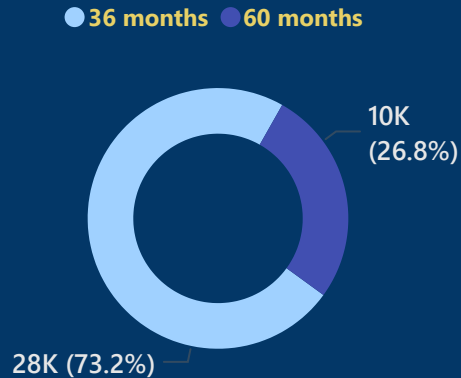
Total Loan Applications by Month



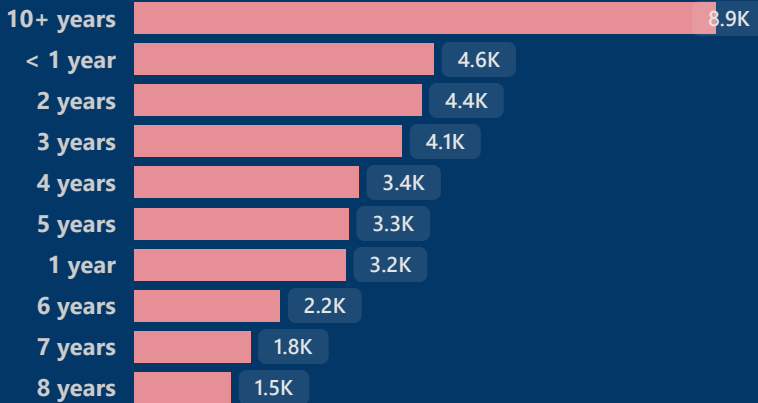
Total Loan Applications by State



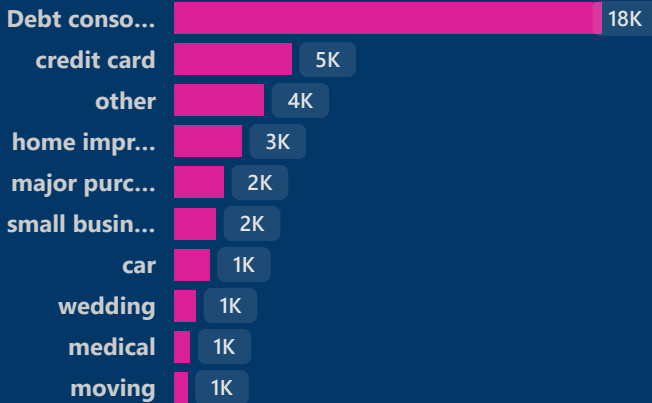
Total Loan Applications by term



Total Loan Applications by Employee Length



Total Loan Applications by Purpose



Total Loan Applications by Home Ownership



# BANK LOAN REPORT | DETAILS



Total Loan Applications

38.6K

MTD

4.3K

MoM

6.9%

Total Funded Amount

\$435.8M

MTD

\$54.0M

MoM

13.0%

Total Amount Received

\$473.1M

MTD

\$58.1M

MoM

15.8%

Average Interest Rate

12.0%

MTD

12.4%

MoM

3.5%

Average DTI

13.3%

MTD

13.7%

MoM

2.7%

Summary

Overview

Details

State

All

Grade

All

Good vs Bad Loan

All

ID	Purpose	Home Ownership	Grade	Sub Grade	Issue Date	Funded Amount	Interest Rate	Installment	Amount Received
802401	Debt consolidation	RENT	F	F1	11 July 2021	\$35,000	0.20	1,305.19	\$23,396
737345	Debt consolidation	OWN	G	G1	11 April 2021	\$35,000	0.20	1,302.69	\$6,457
741236	Debt consolidation	MORTGAGE	E	E5	11 May 2021	\$35,000	0.20	1,295.21	\$39,727
810107	Debt consolidation	RENT	E	E4	11 July 2021	\$35,000	0.19	1,288.10	\$27,049
872736	Debt consolidation	MORTGAGE	E	E4	11 September 2021	\$35,000	0.19	1,288.10	\$45,955
1038229	Debt consolidation	RENT	E	E2	11 December 2021	\$35,000	0.19	1,283.50	\$46,206
879702	Debt consolidation	RENT	E	E1	11 September 2021	\$35,000	0.19	1,276.60	\$45,958
936915	Debt consolidation	RENT	E	E1	11 October 2021	\$35,000	0.19	1,276.60	\$37,414
1025160	Debt consolidation	MORTGAGE	E	E1	11 November 2021	\$35,000	0.19	1,276.60	\$45,279
755241	credit card	RENT	E	E2	11 May 2021	\$35,000	0.18	1,272.20	\$44,791
971188	Debt consolidation	MORTGAGE	D	D5	11 October 2021	\$35,000	0.18	1,269.73	\$45,710
988119	Debt consolidation	MORTGAGE	D	D5	11 November 2021	\$35,000	0.18	1,269.73	\$36,545
991612	credit card	RENT	D	D5	11 October 2021	\$35,000	0.18	1,269.73	\$36,864
995368	Debt consolidation	RENT	D	D5	11 October 2021	\$35,000	0.18	1,269.73	\$42,529
796251	Debt consolidation	OWN	E	E1	11 July 2021	\$35,000	0.18	1,265.16	\$45,546
700298	small business	MORTGAGE	E	E5	11 March 2021	\$35,000	0.18	1,263.23	\$45,476
880667	Debt consolidation	MORTGAGE	D	D4	11 September 2021	\$35,000	0.18	1,257.98	\$44,914
965848	house	MORTGAGE	D	D4	11 October 2021	\$35,000	0.18	1,257.98	\$43,300
758869	Debt consolidation	MORTGAGE	D	D5	11 May 2021	\$35,000	0.17	1,256.40	\$44,450