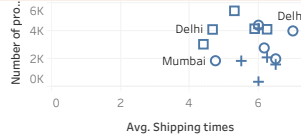


Supply Chain Management Dashboard Report

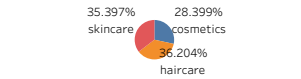
Total Revenue Generated: 577.605

Total Order Quantities: 4,922

Transit times by carrier and delivery status



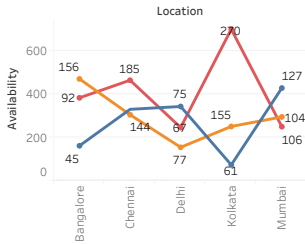
Distribution of costs by type



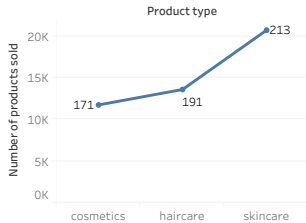
Average delivery time by supplier.

Sh.	Supplier name
200	6.074
	5.500
	5.200
	5.556
	6.222
	Supplier.. Supplie.. Supplie.. Supplie.. Supplie..

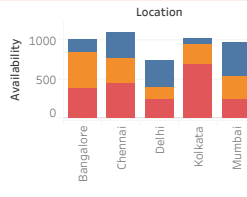
Inventory trends over time



Delivery status over time



Current inventory levels by product and warehouse



Product type

- cosmetics
- haircare
- skincare

Order quantities

1,343 2,099

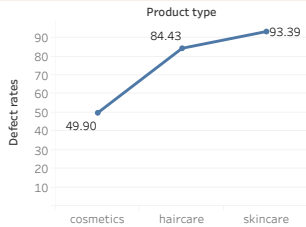
Shipping carriers

- Carrier A
- Carrier B
- Carrier C

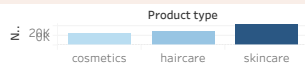
Shipping costs

554.81

Defect rates over time.



On-time delivery rates by product or customer



Supply chain costs over time

