



MOBILE SALES DASHBOARD



Mobile Model

All

Payment Method

All

Brand

All

MTD Report

Same Period
Last Year

Total_sales

769M



Total_Quantity

19K



Transcation

4K



Average_price

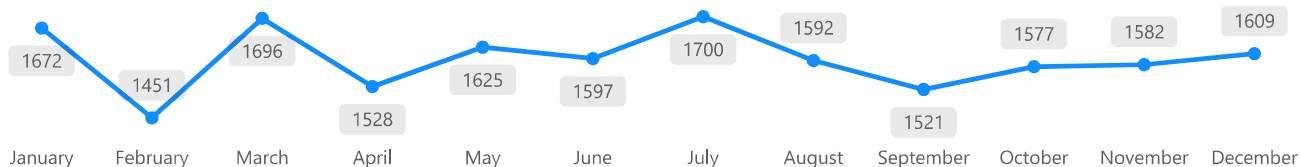
40.11K



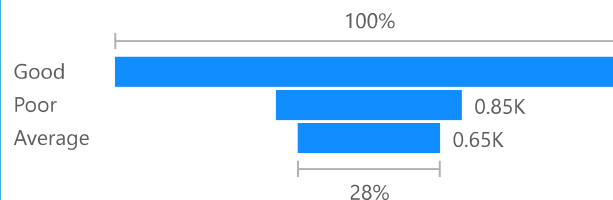
Total_sales by City



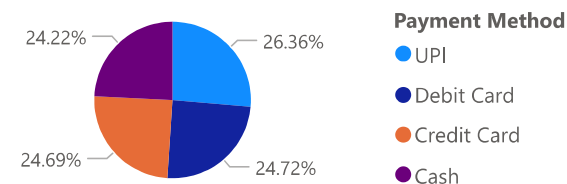
Total_Quantity by Month




Rating Status




Transcation by Payment Method



Total_sales by Mobile Model



Total_sales by Day Name



January

February

March

April

May

June

July

August

September

October

November

December

Brand Total_sales Transcation

Apple	161615730	783
Samsung	160038055	775
OnePlus	153719439	768
Vivo	150078428	766
Xiaomi	143753337	743
Total	769204988	3835