

Credit Card Transaction Report

Revenue
55M

Interest
8M

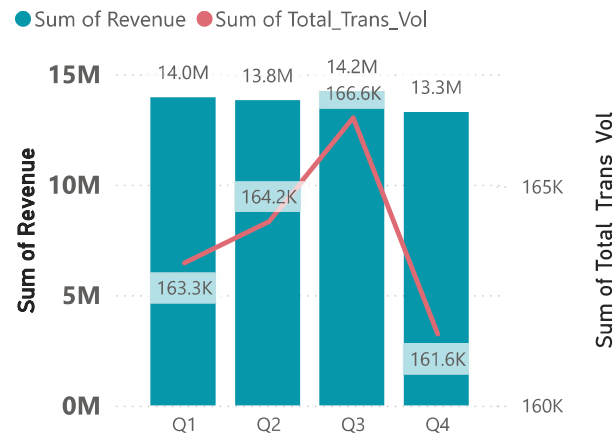
Amount
45M

Count
656K

Card_Category	Sum of Revenue	Sum of Total_Trans_Amt	Sum of Interest_Earned
Blue	46139398	36957875	649588
Silver	5586332	4586746	81208
Gold	2454072	2024078	37378
Platinum	1135608	953314	16162
Total	55315410	44522013	784338



Sum of Revenue and Sum of Total_Trans_Vol by Qtr

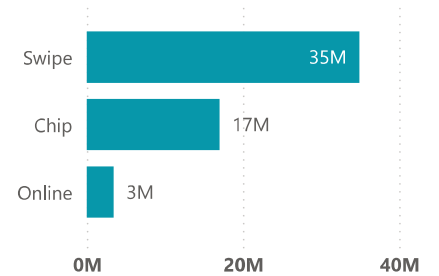


Week_Start_Date
All

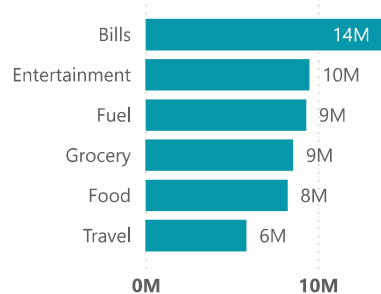
M F

Gold Silver Platinum Blue

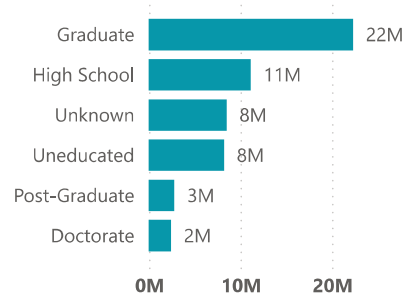
Revenue by Expenditure Type



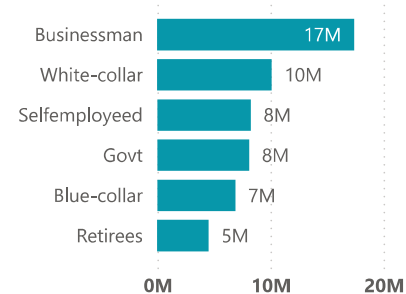
Revenue by Expenditure Type



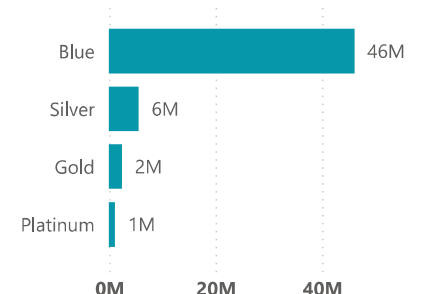
Revenue by education level



Revenue by Customer job



Revenue by Card Category



Credit Card Customer Report

Q4

Q3

Q2

Q1

Week_Start_Date

All

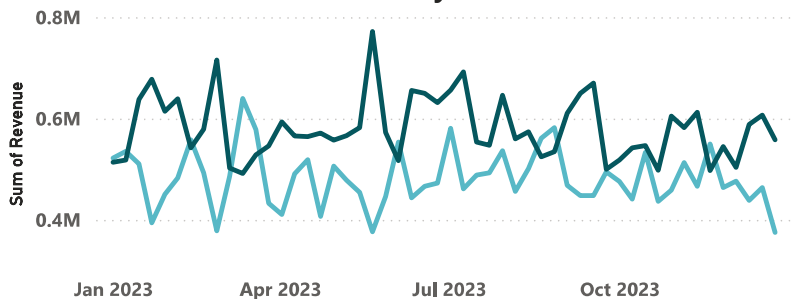
Revenue
55M

Interest
8M

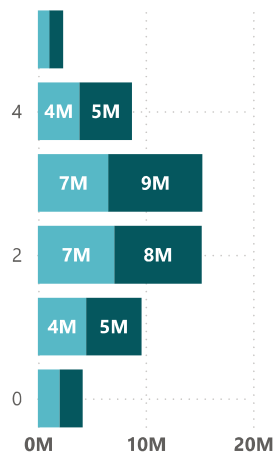
Income
576M

CSS
3.19

Revenue by Week



Revenue by CustomerJob



M

30M

F

25M

Online

Swipe

Chip

Gold

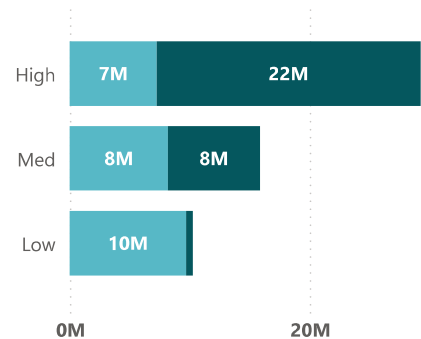
Silver

Platinum

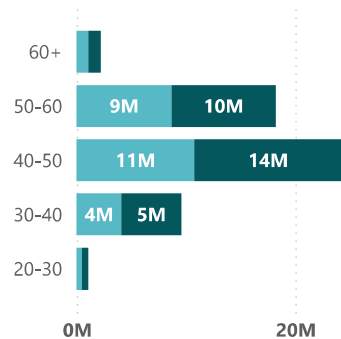
Blue

Customer_Job	Sum of Revenue	Sum of Income	Sum of Interest_Earned
Businessman	17387832	186959919	2539390
White-collar	10114656	103930055	1441074
Selfemployeed	8261758	75313288	1119742
Govt	8111701	88773989	1160016
Total	55315410	575914439	7843382

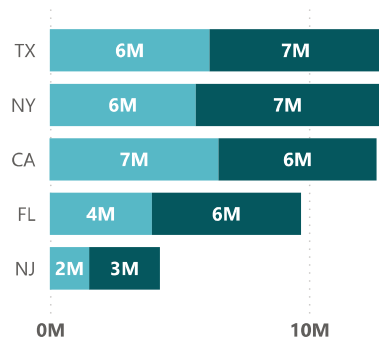
Revenue by IncomeGroup



Revenue by AgeGroup



Revenue by CustomerJob



Revenue by EducationLevel

