



Presence Pulse: Unveiling HR Insights

Apr 22

May 22

Jun 22

91.8%

Presence %

10.0%

Wfh %

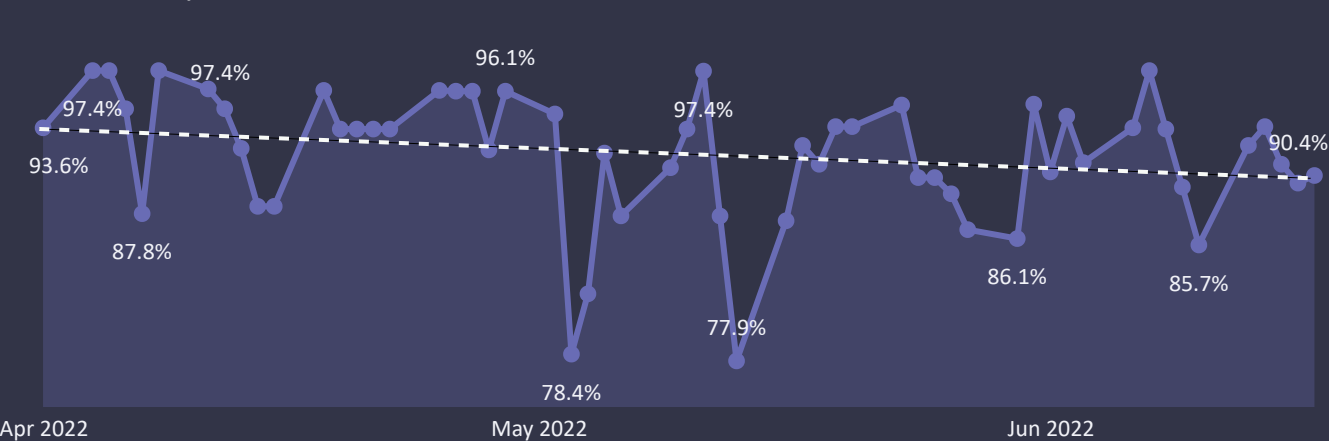
1.1%

SL %

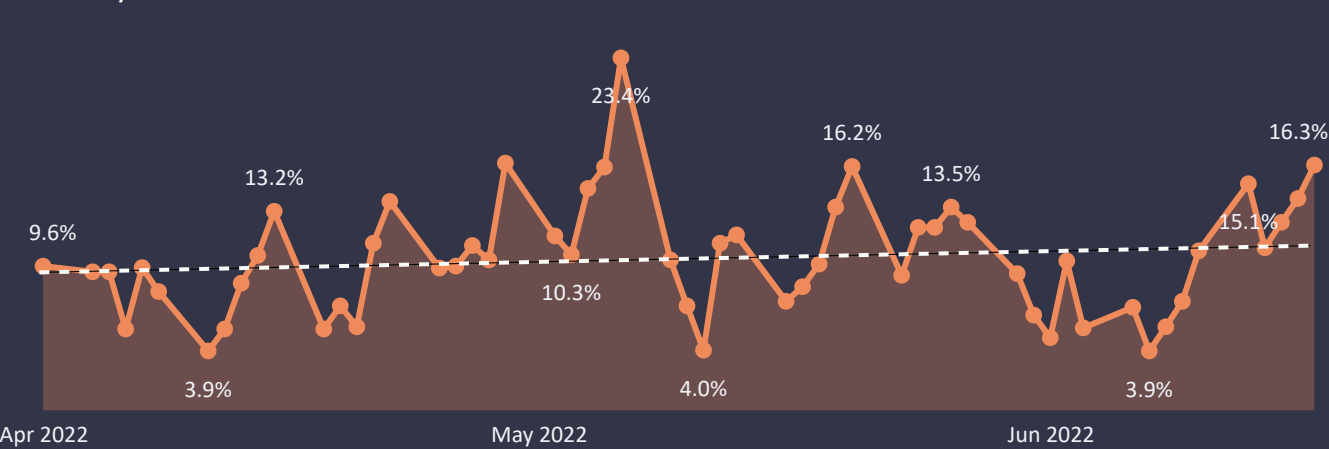
Emp_name	Total working days	Present Days	Presence %	Wfh Count	Wfh %	SL Count	SL %
Aditya Walls	30	28	93%	2.00	7%	0.0	0%
Adriel Pace	56	55	98%	3.00	5%	0.0	0%
Adyson Moyer	56	55	98%	6.00	11%	0.0	0%
Alexander Davenport	13	13	100%	13.00	100%	0.0	0%
Alyson Huber	13	13	100%	0.00	0%	0.0	0%
Ana Little	55	42	76%	0.00	0%	1.0	2%
Andrew Cummings	21	20	95%	8.00	40%	0.0	0%

Emp_code	01-04-2022	04-04-2022	05-04-2022	06-04-2022	07-04-2022
<input type="checkbox"/> Atq -331					
Jonah Hamilton	HPL	WFH	WFH	PL	P
<input type="checkbox"/> Atq -334					
Boston Morse	P	P	P	P	P
Charity Singleton					
<input type="checkbox"/> Atq -335					
Madelynn Gray	P	P	P	P	P

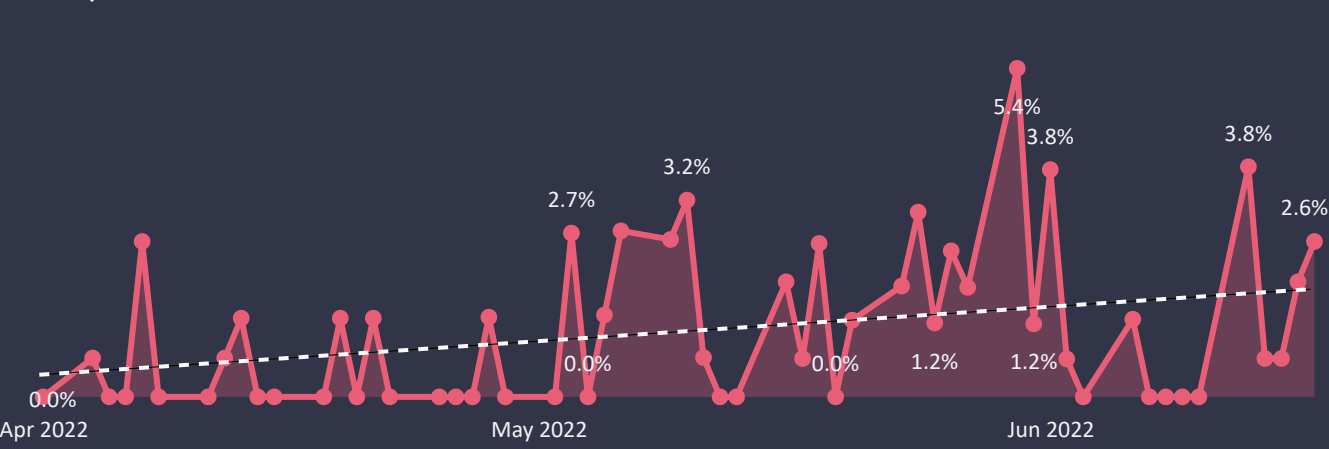
Presence % by Date



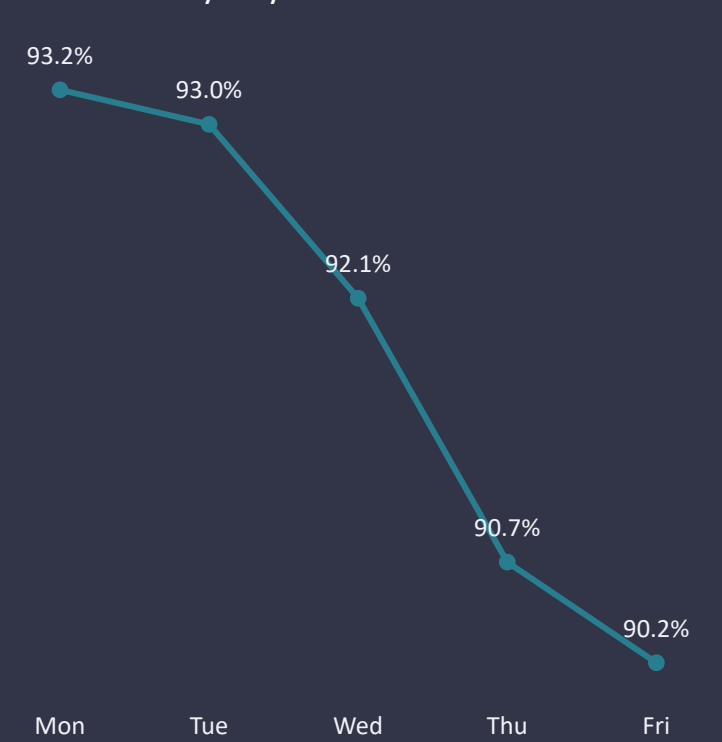
Wfh % by Date



SL % by Date



Presence % by Day of Week



Wfh % by Day of Week

