

Super Store Sales Dashboard

Central

East

South

West

154.88K

Sum of Sales

21.95K

Sum of Profit

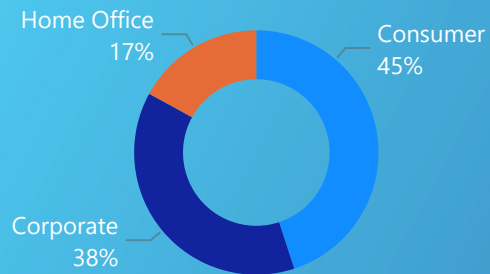
2452

Sum of Quantity

4

Average of AvgDelivery

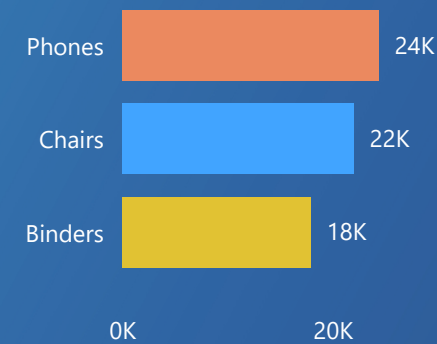
Sum of Sales by Segment



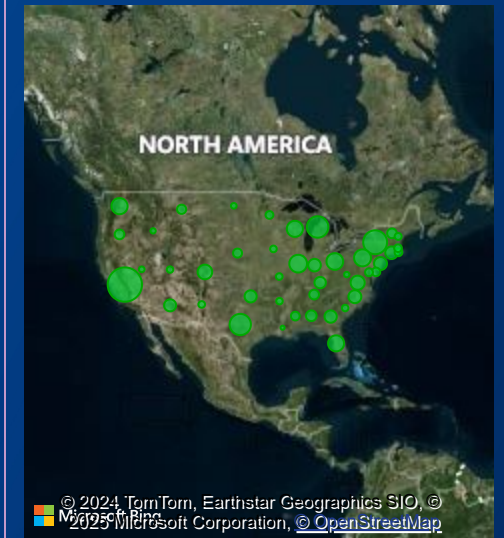
Monthly Profit By YOY



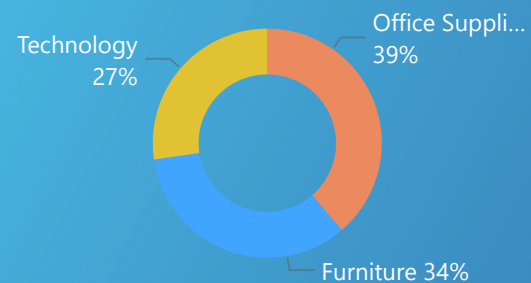
Sales by SubCategory




Sum of Sales and Sum of Profit by State



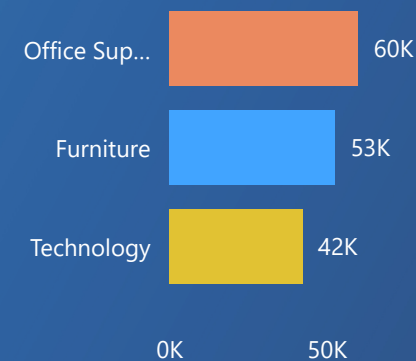
Sum of Sales by Category



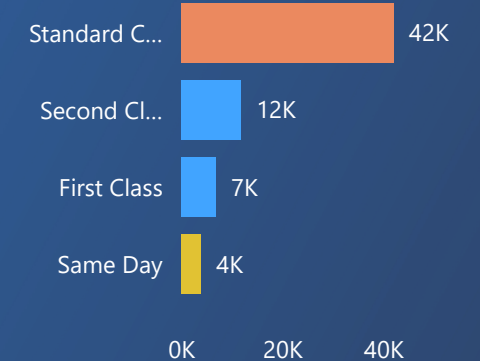
Monthly Sales by YOY

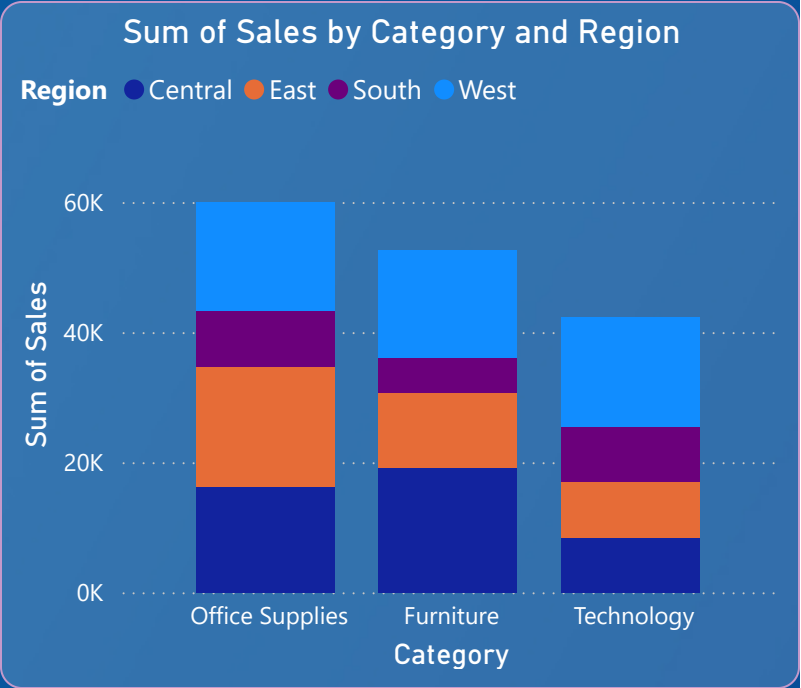
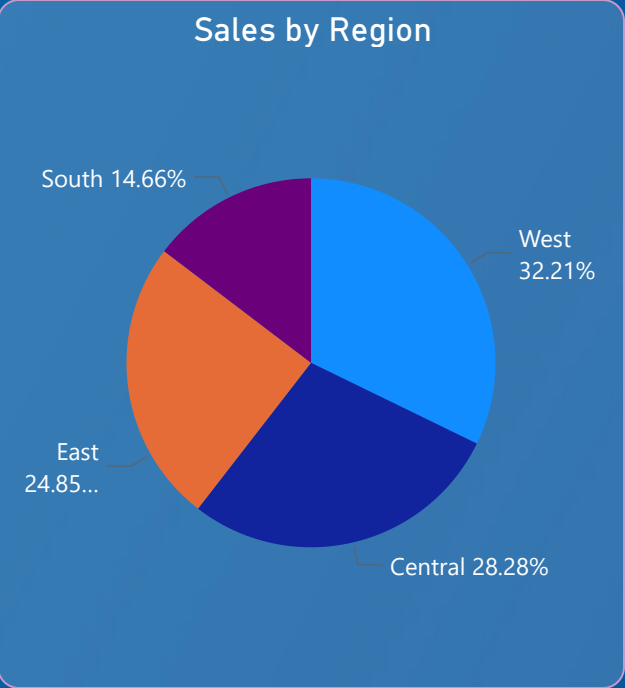
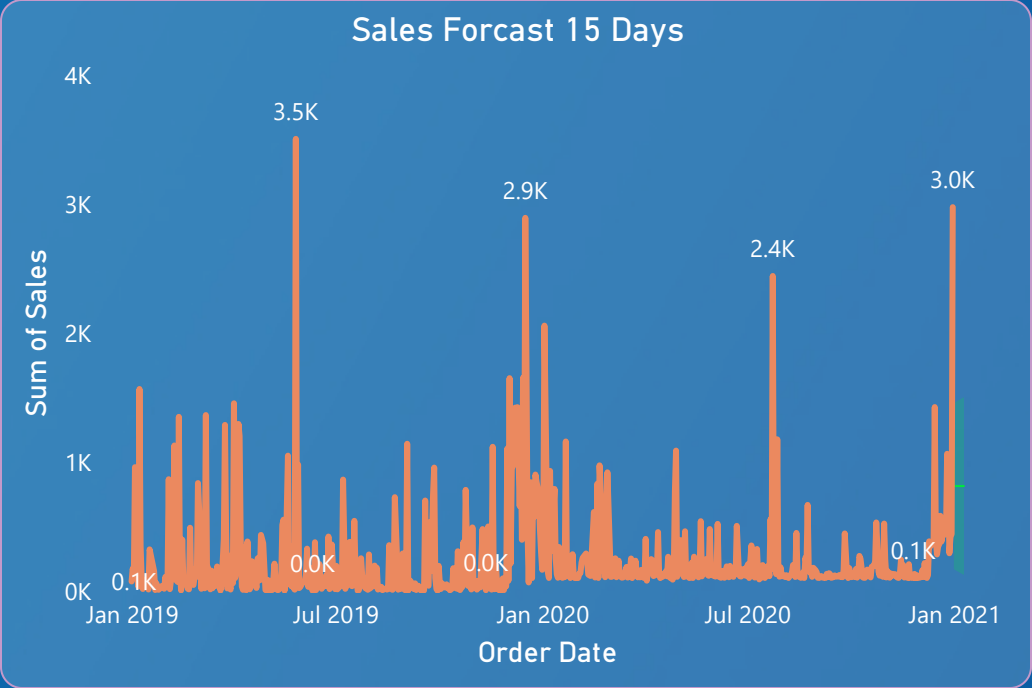


Sales by Category



Sales by ShipMode





Customer Name	Order ID	Category	Sub-Category	Sum of Sales	Sum of Profit	Ship Mode
Paul MacIntyre	CA-2019-102092	Furniture	Tables	1,056.86	158.53	First Class
Brian Dahlen	CA-2019-112102	Furniture	Tables	343.92	75.66	Standard Class
Mike Caudle	CA-2019-129868	Furniture	Tables	902.71	33.85	Standard Class
Stefania Perrino	CA-2019-131289	Furniture	Tables	1,421.66	-195.48	Standard Class
Nona Balk	CA-2019-132066	Furniture	Tables	142.18	-37.92	Standard Class
Erin Smith	CA-2019-134936	Furniture	Tables	455.97	-218.87	Standard Class
Michael Paige	CA-2019-142335	Furniture	Tables	1,652.94	231.41	Standard Class
Rob Williams	CA-2019-142958	Furniture	Tables	1,114.27	41.79	Standard Class
Barry Französisch	CA-2019-156265	Furniture	Tables	136.46	15.35	Second Class
Christine Phan	CA-2019-164889	Furniture	Tables	71.09	-1.78	Second Class
David Wiener	CA-2020-101581	Furniture	Tables	195.23	-120.51	Standard Class
Joost Martijn	CA-2020-105031	Furniture	Tables	450.30	5.33	Standard Class
Total				1,54,884.55	21,952.54	

