

STEP BY STEP GUIDENCE FOR CANDIDATE

Registration step 1:

The screenshot shows the 'CANDIDATE REGISTRATION' section of the ecounseling system. It includes input fields for 'Enrollment No:', 'Rank:', and 'Date of Birth:'. A calendar is open for the month of July 1990, with the date 18 selected. Annotations with arrows point to these fields: 'Enter your enrollment number here' points to the Enrollment No. field, 'Enter your rank here' points to the Rank field, and 'Select your birth date from the calender' points to the selected date 18 in the calendar.

ecounseling

HOME PAGE OVER VIEW COUNSELLING RULES PARTICIPATING INSTITUTIONS COUNSELLING SCHEDULES DEMO COUNSELLING

QUICK LINKS

- » Counselling Process
- » Eligibility Criteria
- » Fees & Payments
- » Document Information
- » Allotment Process
- » Frequently Asked Questions

LATEST NEWS

NOTICE OF JOINT ENTRANCE EXAMINATION FOR ADMISSION TO MASTER OF COMPUTER APPLICATION (MCA) COURSE, 2014 (JECA â€” 2014) **NEW**

CANDIDATE REGISTRATION

Enrollment No:

Rank:

Date of Birth: **Clear**

IMPORTANT DATES WITH TIMING

Registration Closing on 5th April 2014.

Next Process Will after 7th April 2014.

Calendar: July 1990

| Su | Mo | Tu | We | Th | Fr | Sa |
|----|----|----|----|----|----|----|
| 1 | 2 | 3 | 4 | 5 | 6 | 7 |
| 8 | 9 | 10 | 11 | 12 | 13 | 14 |
| 15 | 16 | 17 | 18 | 19 | 20 | 21 |
| 22 | 23 | 24 | 25 | 26 | 27 | 28 |
| 29 | 30 | 31 | 1 | 2 | 3 | 4 |
| 5 | 6 | 7 | 8 | 9 | 10 | 11 |


Today **GO**

Annotations:

- Enter your enrollment number here
- Enter your rank here
- Select your birth date from the calender

STEP BY STEP GUIDENCE FOR CANDIDATE

Registration step 2:



[HOMEPAGE](#) [OVER VIEW](#) [COUNSELLING RULES](#) [PARTICIPATING INSTITUTIONS](#) [COUNSELLING SCHEDULES](#) [DEMO COUNSELLING](#)

QUICK LINKS

- » Counselling Process
- » Eligibility Criteria
- » Fees & Payments
- » Document Information
- » Allotment Process
- » Frequently Asked Questions

LATEST NEWS

NOTICE OF JOINT ENTRANCE EXAMINATION FOR ADMISSION TO MASTER OF COMPUTER APPLICATION (MCA) COURSE, 2014 (JECAC[®] 2014) **NEW**

CANDIDATE REGISTRATION

Name:

Email Id:

Password:

Retype Password:

Address:

Contact:

Arnab Nandy

arnabnandy2@gmail.com

.....

.....

Madhyamgram, Bankimpally(E)

+91 8013888888

Next

IMPORTANT DATES WITH TIMING

Registration Closing on 5th April 2014.

Next Process Will after 7th April 2014.

Give your password two times in both places

Enter your current address here

Enter your current phone number here, it must be 10 digit long

Name will be automatically selected here when succesfully data verified of candidate

Enter an working mail id here

Give your password two times in both places

Enter your current address here

Enter your current phone number here, it must be 10 digit long

After filling up the above form click on Next to complete this step of registration, you will recieve an activation code in your mail id which you have provided above, in next step you need to use that

STEP BY STEP GUIDENCE FOR CANDIDATE

Registration step 3:

ecounselling

[HOMEPAGE](#) [OVER VIEW](#) [COUNSELLING RULES](#) [PARTICIPATING INSTITUTIONS](#) [COUNSELLING SCHEDULES](#) [DEMO COUNSELLING](#)

QUICK LINKS

- » Counselling Process
- » Eligibility Criteria
- » Fees & Payments
- » Document Information
- » Allotment Process
- » Frequently Asked Questions

CANDIDATE REGISTRATION

An E-mail is sent to your email id with an activation link and activation code. Use any one of it.

Activation Code:

Validate

Enter the code sent by our system to your mail id. e.g.: rUHct

Click on Validate after filling above code

IMPORTANT DATES WITH TIMING

Registration Closing on 5th April 2014.


Next Process Will after 7th April 2014.

LATEST NEWS

NOTICE OF JOINT ENTRANCE EXAMINATION FOR ADMISSION TO MASTER OF COMPUTER APPLICATION (MCA) COURSE, 2014 (JECA 2014) **NEW**


STEP BY STEP GUIDENCE FOR CANDIDATE

Processing Registration:



[HOMEPAGE](#) [OVER VIEW](#) [COUNSELLING RULES](#) [PARTICIPATING INSTITUTIONS](#) [COUNSELLING SCHEDULES](#) [DEMO COUNSELLING](#)

Your Registration is Processing! Please Wait



[This loader will redirect you to our homepage and you can log in afterward only.](#)

STEP BY STEP GUIDENCE FOR CANDIDATE

Candidate Homepage:

The screenshot shows the candidate homepage of the ecounselling system. The header is dark blue with the 'ecounselling' logo and a navigation menu: HOMEPAGE, OVER VIEW, COUNSELLING RULES, PARTICIPATING INSTITUTIONS, COUNSELLING SCHEDULES, and DEMO COUNSELLING. An arrow points to the DEMO COUNSELLING link with the text 'For demo counselling session click here'.

On the left, the 'Candidates Panel' shows a user profile for 'Hi, Arnab Nandy' with a 'logout' link and a 'last login' timestamp of 'April 29, 2014, 9:27 AM'. Below this is a 'My Account' section with a plus sign icon. An arrow points to this icon with the text 'Click on the plus sign to manage your a/c'.

Below the 'My Account' section is the 'Counselling Panel' with a list of links: 'Counselling Rules', 'Counselling Instructions', and 'Previous Year Statistics'. An arrow points to the 'Counselling System' section with the text 'Click here to get Candidates allotement and preferences and also download the allocation sheet'.

The 'Counselling System' section has three links: 'preferences', 'My Allotments', and 'Current Seat Status'. Arrows point to these links with the following text: 'Click here to get your preferences of colleges which you will select only one time before first counselling session' (pointing to 'preferences'), and 'Click here to get full list of all college seat status with allocation update before and after counselling' (pointing to 'Current Seat Status').

Below the 'Counselling System' section is the 'Important Dates' section, which lists: '1 Registration Closing on' and '2 Next Process Will after'.

On the right, the 'Latest News & Events' section has two announcements: 'Registration Closing on 5th April 2014.' and 'Next Process Will after 7th April 2014.' Below this is the 'Notice and Awareness' section, which lists three notices: 'Notice for counselling of JECA-2014 NEW', 'NOTICE OF JOINT ENTRANCE EXAMINATION FOR ADMISSION TO MASTER OF COMPUTER APPLICATION (MCA) COURSE, 2014 (JECA â€œ 2014) NEW', and 'JECA-2014 Important notice for centre change NEW'. An arrow points to these notices with the text 'Click on these notices to download them from site'.

STEP BY STEP GUIDENCE FOR CANDIDATE

Candidate Preference Selection:



[HOME PAGE](#)
[OVER VIEW](#)
[COUNSELLING RULES](#)
[PARTICIPATING INSTITUTIONS](#)
[COUNSELLING SCHEDULES](#)
[DEMO COUNSELLING](#)

| Select: | College Name: | Select: | College Name: | Select: | College Name: | Select: | College Name: | Select: | College Name: |
|--------------------------|--|-------------------------------------|----------------------------------|--------------------------|---|--------------------------|---|--------------------------|---|
| <input type="checkbox"/> | Bengal College of Engineering & Technology | <input checked="" type="checkbox"/> | Techno India - Hoogly | <input type="checkbox"/> | Heritage Institute of Technology | <input type="checkbox"/> | Institute of Science & Technology | <input type="checkbox"/> | Pailan College of Management & Technology |
| <input type="checkbox"/> | Techno India | <input checked="" type="checkbox"/> | Bengal Institute of Technology | <input type="checkbox"/> | DSMS Business School | <input type="checkbox"/> | Narula Institute of Technology | <input type="checkbox"/> | RCC Institute of Information Technology |
| <input type="checkbox"/> | Haldia Institute of Technology | <input checked="" type="checkbox"/> | Brainware Group of Institution | <input type="checkbox"/> | Netaji Subhash Engineering College | <input type="checkbox"/> | Dr. B. C. Roy Engineering College | <input type="checkbox"/> | Bankura Unnyani Institute of Engineering |
| <input type="checkbox"/> | Future Institute of Engineering & Management | <input type="checkbox"/> | Camellia Institute of Technology | <input type="checkbox"/> | Techno India College of Technology | <input type="checkbox"/> | Regent Education & Research Foundation Group of Institution | <input type="checkbox"/> | Seacom Engineering College |
| <input type="checkbox"/> | Academy OF Technology | <input type="checkbox"/> | Asansol Engineering College | <input type="checkbox"/> | Gurunanak Institute of Technology | <input type="checkbox"/> | B.P. Poddar Institute of Management & Technology | <input type="checkbox"/> | Meghnad Saha Institute of Technology |
| <input type="checkbox"/> | Kalyani Govt. Engineering College | <input type="checkbox"/> | MCKV Institute of Engineering | <input type="checkbox"/> | Greater Kolkata College of Engineering & Management | <input type="checkbox"/> | Siliguri Institute of Technology | <input type="checkbox"/> | Calcutta Institute of Technology |
| <input type="checkbox"/> | JIS College of Engineering | <input type="checkbox"/> | Management Institute of Durgapur | <input type="checkbox"/> | St. Mary's Technical Campus | <input type="checkbox"/> | Burdwan University | <input type="checkbox"/> | Calcutta University |
| <input type="checkbox"/> | Jadavpur University | <input type="checkbox"/> | Kalyani University | <input type="checkbox"/> | North Bengal University | <input type="checkbox"/> | Vidyasagar University | | |

Save Preferences

Click on the button when selection is final for you

from here and you will only be able to choose 3 options then others will be inactive automatically

2 Next Process Will after

STEP BY STEP GUIDENCE FOR CANDIDATE

Preference selection processing:

The screenshot displays the 'ecounselling' system interface. A modal dialog box titled 'Select Your college Preference' is centered on the screen. The dialog contains a table with three rows of college names and their corresponding preference numbers (1, 2, 3). A red arrow points to the '1' in the second row, with text indicating that candidates should choose a preference for each college but cannot assign the same priority to multiple colleges. Another red arrow points to the 'Save' button at the bottom of the dialog, with text instructing candidates to press 'Save' after successful selection. The background shows a table of colleges with checkboxes for selection.

| Select: | College Name: | Select: |
|--------------------------|--|-------------------------------------|
| <input type="checkbox"/> | Bengal College of Engineering & Technology | <input checked="" type="checkbox"/> |
| <input type="checkbox"/> | Techno India | <input checked="" type="checkbox"/> |
| <input type="checkbox"/> | Haladia Institute of Technology | <input checked="" type="checkbox"/> |
| <input type="checkbox"/> | Future Institute of Engineering & Management | <input type="checkbox"/> |
| <input type="checkbox"/> | Academy of Technology | <input type="checkbox"/> |
| <input type="checkbox"/> | Kalyani Govt. Engineering | <input type="checkbox"/> |
| <input type="checkbox"/> | JIS College of Engineering | <input type="checkbox"/> |
| <input type="checkbox"/> | Jadavpur University | <input type="checkbox"/> |
| <input type="checkbox"/> | Camelia Institute of Technology | <input type="checkbox"/> |
| <input type="checkbox"/> | Asansol Engineering College | <input type="checkbox"/> |
| <input type="checkbox"/> | MCKV Institute of Engineering | <input type="checkbox"/> |
| <input type="checkbox"/> | Management Institute of Durgapur | <input type="checkbox"/> |
| <input type="checkbox"/> | Kalyani University | <input type="checkbox"/> |
| <input type="checkbox"/> | Techno India College of Technology | <input type="checkbox"/> |
| <input type="checkbox"/> | Regent Education & Research Foundation | <input type="checkbox"/> |
| <input type="checkbox"/> | Gurunank Institute of Technology | <input type="checkbox"/> |
| <input type="checkbox"/> | Greater Kolkata College of | <input type="checkbox"/> |
| <input type="checkbox"/> | St. Mary's Technical Campus | <input type="checkbox"/> |
| <input type="checkbox"/> | North Bengal University | <input type="checkbox"/> |
| <input type="checkbox"/> | Pailan College of Management & Technology | <input type="checkbox"/> |
| <input type="checkbox"/> | RCC Institute of Information Technology | <input type="checkbox"/> |
| <input type="checkbox"/> | Bankura Unnayan Institute of Engineering | <input type="checkbox"/> |
| <input type="checkbox"/> | Seacom Engineering College | <input type="checkbox"/> |
| <input type="checkbox"/> | B.P. Poddar Institute of Management & Technology | <input type="checkbox"/> |
| <input type="checkbox"/> | Meghnad Saha Institute of Technology | <input type="checkbox"/> |
| <input type="checkbox"/> | Siliguri Institute of Technology | <input type="checkbox"/> |
| <input type="checkbox"/> | Burdwan University | <input type="checkbox"/> |
| <input type="checkbox"/> | Vidyasagar University | <input type="checkbox"/> |
| <input type="checkbox"/> | Calcutta Institute of Technology | <input type="checkbox"/> |
| <input type="checkbox"/> | Calcutta University | <input type="checkbox"/> |

Select Your college Preference

| | |
|--------------------------------|---|
| Techno India - Hoogly | 3 |
| Bengal Institute of Technology | 1 |
| Brainware Group of Institution | 2 |

Save


Choose the preference of the choices you made in college list, but remember you can't choose same priority for more than one colleges

After successfully choosing the preferences press "Save" button to complete selection, if it is succesful it will be shown in message and one candidate can choose preference only one times

Save Preferences

STEP BY STEP GUIDENCE FOR CANDIDATE

Candidate allotment:



[HOMEPAGE](#) [OVER VIEW](#) [COUNSELLING RULES](#) [PARTICIPATING INSTITUTIONS](#) [COUNSELLING SCHEDULES](#) [DEMO COUNSELLING](#)

Candidates Panel

Hi, Arnab Nandy [logout](#)

last login April 29, 2014, 9:27 AM

My Account [+](#)

Counselling Panel

- Counselling Rules
- Counselling Instructions
- Previous Year Statistics

Counselling System

- preferences
- My Allotments
- Current Seat Status

Important Dates

- 1 Registration Closing on
- 2 Next Process Will after

COUNSELLING ALLOTMENT STATUS

This is a system generated seat allotment status result published under Automatic Counselling Mechanism and rules and regulation stated before.

| | |
|-------------------|--|
| Name | Arnab Nandy |
| Rank | 90 |
| 1st Preference | BENGAL COLLEGE OF ENGINEERING & TECHNOLOGY |
| 2nd Preference | COMPUTER APPLICATION CENTRE, HERITAGE INSTITUTE OF TECHNOLOG |
| 3rd Preference | INSTITUTE OF SCIENCE AND TECHNOLOGY |
| College Allocated | INSTITUTE OF SCIENCE AND TECHNOLOGY |

Book Allotment


Upgrade

Those who don't get 1st preferable colleges they are able to upgrade their status to next available best choice

It is also similar as upgrade button it will only shown for candidate not get chance in 1st preferred colleges otherwise candidate will get only a option to generate their allocation sheet from here

STEP BY STEP GUIDENCE FOR CANDIDATE

Seat status:

 **ecounselling**

HOME PAGEOVER VIEWCOUNSELLING RULESPARTICIPATING INSTITUTIONSCOUNSELLING SCHEDULESDemo COUNSELLING

Candidates Panel

Hi, Arnab Nandy
▶
last login April 29, 2014, 9:27 AM
My Account ▶
logout

Counselling Panel

▶ Counselling Rules
▶ Counselling Instructions
▶ Previous Year Statistics

Counselling System

• preferences
• My Allotments
• Current Seat Status

Important Dates


Current College Wise Seat Status

| College | Intake | Avialable |
|--|--------|-----------|
| BENGAL COLLEGE OF ENGINEERING & TECHNOLOGY | 4 | 4 |
| TECHNO INDIA - HOOGHLY | 4 | 4 |
| COMPUTER APPLICATION CENTRE, HERITAGE INSTITUTE OF TECHNOLOG | 4 | 4 |
| INSTITUTE OF SCIENCE AND TECHNOLOGY | 4 | 4 |
| PAILAN COLLEGE OF MANAGEMENT & TECHNOLOGY | 4 | 4 |
| TECHNO INDIA | 4 | 4 |
| BENGAL INSTITUTE OF TECHNOLOGY | 4 | 4 |
| DSMS BUSINESS SCHOOL | 4 | 4 |
| NARULA INSTITUTE OF TECHNOLOGY | 4 | 4 |
| RCC INSTITUTE OF INFORMATION TECHNOLOGY | 4 | 4 |
| HALDIA INSTITUTE OF TECHNOLOGY | 4 | 4 |
| SABITA DEVI EDUCATION TRUST - BRAINWARE GROUP OF INSTITUTION | 4 | 4 |
| NETAJI SUBHASH ENGINEERING COLLEGE | 4 | 4 |
| DR. B. C. ROY ENGINEERING COLLEGE, DURGAPUR | 4 | 4 |
| BANKURA UNNAYANI INSTITUTE OF ENGINEERING | 4 | 4 |
| FUTURE INSTITUTE OF ENGINEERING AND MANAGEMENT | 4 | 4 |
| CAMELLIA INSTITUTE OF TECHNOLOGY | 4 | 4 |
| TECHNO INDIA COLLEGE OF TECHNOLOGY | 4 | 4 |
| REGENT EDUCATION & RESEARCH FOUNDATION GROUP OF INSTITUTION | 4 | 4 |
| SEACOM ENGINEERING COLLEGE | 4 | 4 |
| ACADEMY OF TECHNOLOGY | 4 | 4 |
| ASANSOL ENGINEERING COLLEGE | 4 | 4 |
| GURUNANAK INSTITUTE OF TECHNOLOGY | 4 | 4 |

Seat list will appear by Clicking "current seat status" under Counselling System

STEP BY STEP GUIDENCE FOR CANDIDATE

Change contact:



[HOMEPAGE](#)[OVER VIEW](#)[COUNSELLING RULES](#)[PARTICIPATING INSTITUTIONS](#)[COUNSELLING SCHEDULES](#)[DEMO COUNSELLING](#)


Candidates Panel

Welcome, Arnab Nandy

[logout](#)

last login time label

•

My Account 

Counselling Panel

› Counselling Rules

› Counselling Instructions

› Previous Year Statistics

Counselling System


• preferences

• My Allotments


• Current Seat Status

CHANGE YOUR CONTACT

New Phone

 enter your new phone number

New Address

 enter your new address

STEP BY STEP GUIDENCE FOR CANDIDATE

Change password:

The screenshot displays the 'ecounselling' system interface. The top navigation bar includes links for HOMEPAGE, OVER VIEW, COUNSELLING RULES, PARTICIPATING INSTITUTIONS, COUNSELLING SCHEDULES, and DEMO COUNSELLING. The main content area is divided into three sections: Candidates Panel, Counselling Panel, and Counselling System. The 'CHANGE YOUR PASSWORD' form is highlighted with a blue border and contains two input fields: 'OLD PASSWORD' and 'NEW PASSWORD', each with a blue arrow pointing to it and the text 'enter your old password here' and 'enter your new password to change' respectively. A 'submit' button is located below the 'NEW PASSWORD' field, with a blue arrow pointing to it and the text 'After filling up above form click on submit button it will change your password'.

Candidates Panel

Welcome, Arnab Nandy
▶ [logout](#)

last login time label
•
My Account [✚](#)

Counselling Panel

- ▶ [Counselling Rules](#)
- ▶ [Counselling Instructions](#)
- ▶ [Previous Year Statistics](#)

Counselling System

- [preferences](#)
- [My Allotments](#)
- [Current Seat Status](#)

Important Dates

CHANGE YOUR PASSWORD

OLD PASSWORD

NEW PASSWORD

enter your old password here

enter your new password to change

After filling up above form click on submit button it will change your password

STEP BY STEP GUIDENCE FOR CANDIDATE

Forgot Password:

ecounselling

[HOMEPAGE](#) [OVER VIEW](#) [COUNSELLING RULES](#) [PARTICIPATING INSTITUTIONS](#) [COUNSELLING SCHEDULES](#) [DEMO COUNSELLING](#)

QUICK LINKS

- » Counselling Process
- » Eligibility Criteria
- » Fees & Payments
- » Document Information
- » Allotment Process
- » Frequently Asked Questions

RETRIEVE PASSWORD

Email:

Rank:

Retrieve Password

Click on this button to get password in your mail id

IMPORTANT DATES WITH TIMING

Registration Closing on 5th April 2014.

LATEST NEWS

Notice for counselling of JECA-2014 **NEW**

NOTICE OF JOINT ENTRANCE EXAMINATION FOR ADMISSION TO