

DATA SEARCH

Data Job Market Insights



JOBS



SKILLS



COMPANY

Jobs Overview

9238

Number of Jobs

5.57

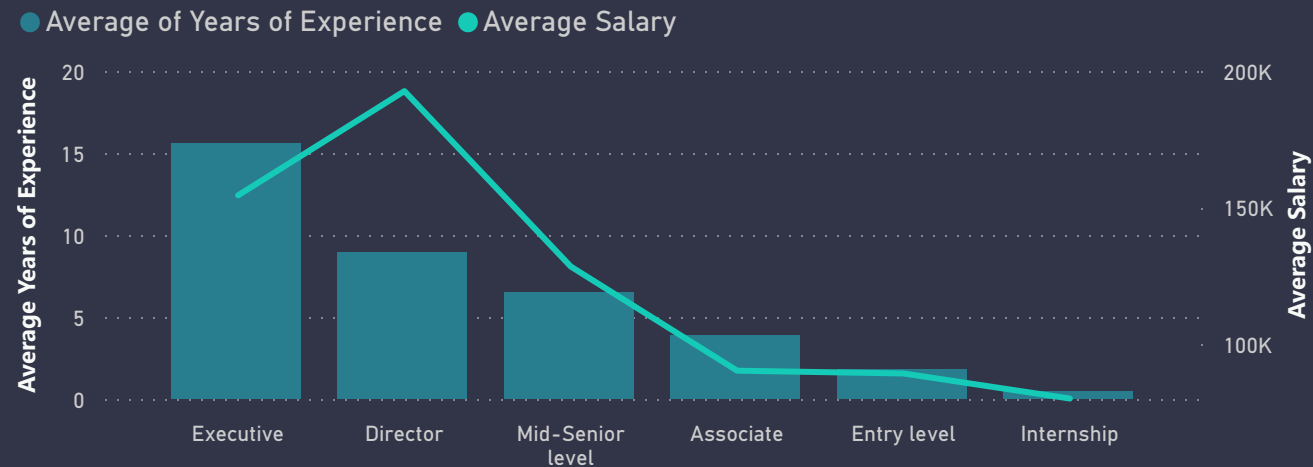
Average Years of Experience



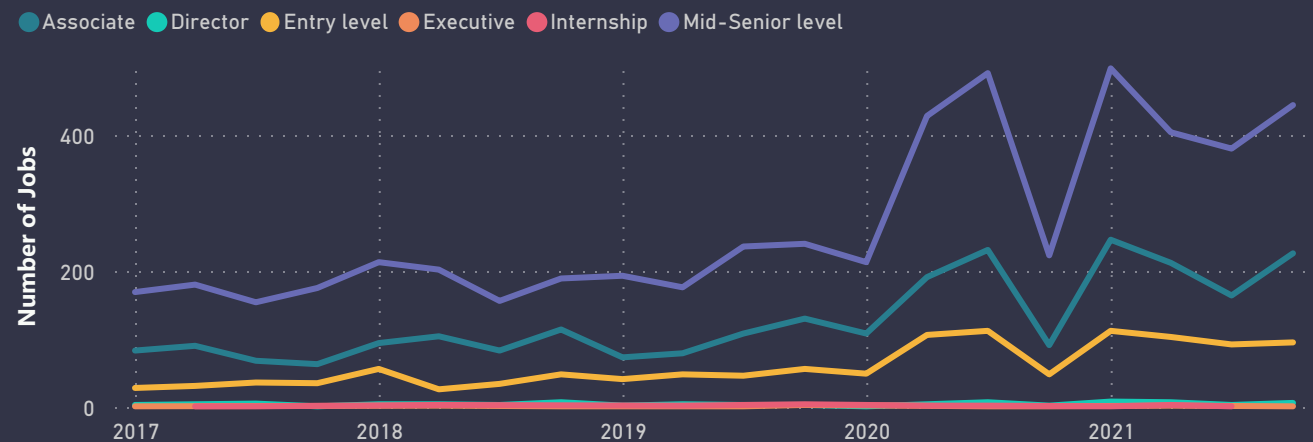
Home

Filter Panel

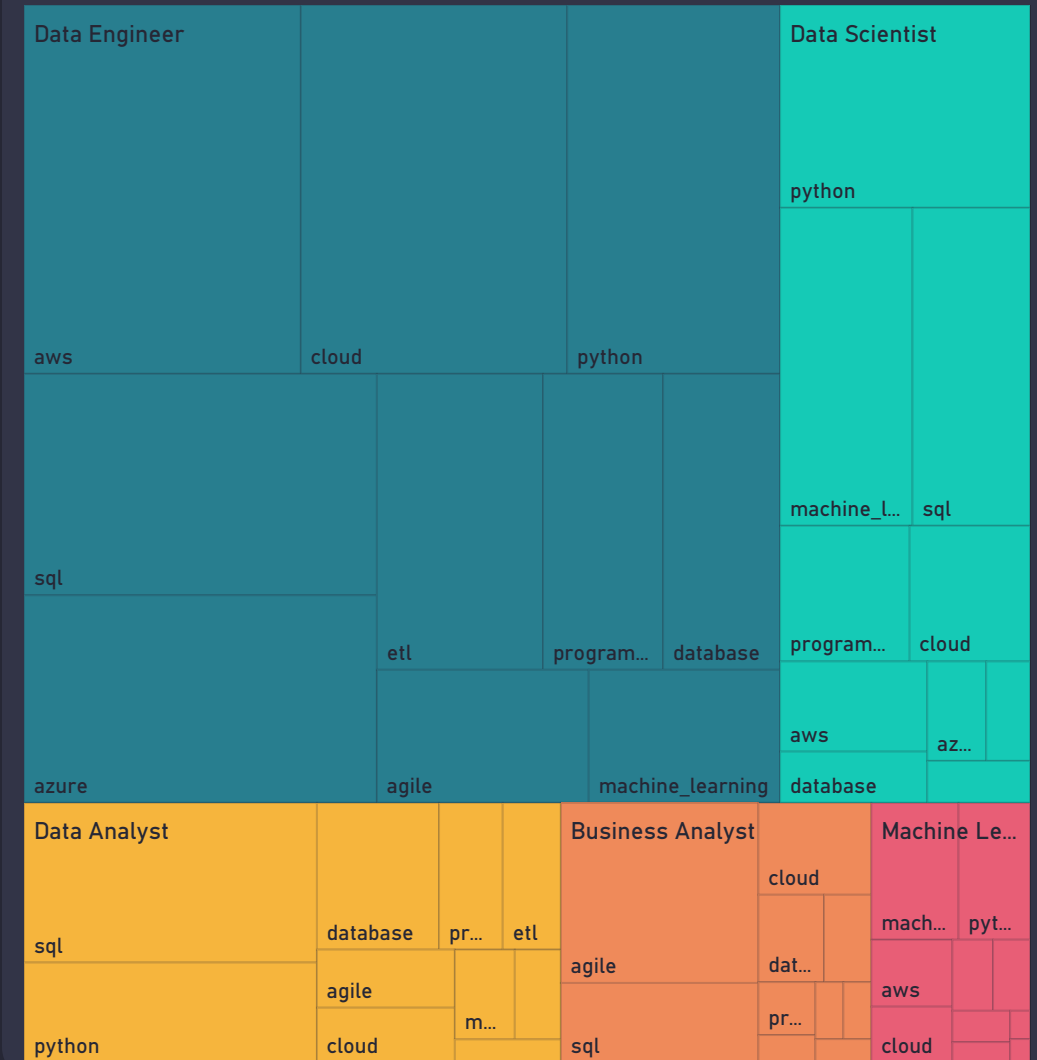
Years of Experience Vs. Job Position Level & Average Salary



Trend of the Number of Jobs through Time



Distribution of Job Titles and Skills



Skills Overview

165

Number of Skills

8250

Number of Jobs



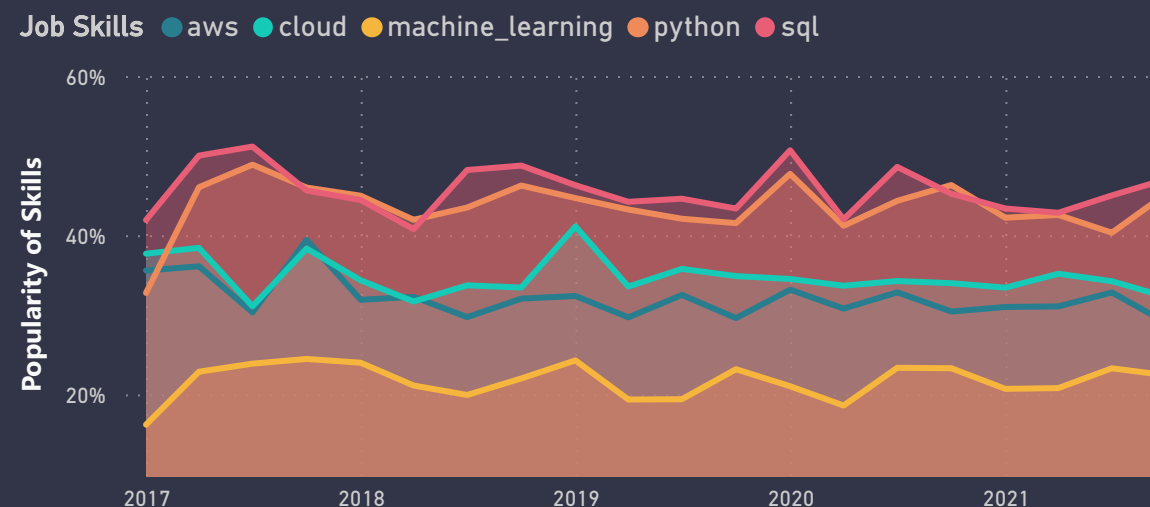
Home

Filter Panel

Most Popular Skills



Top 5 Skills Trend Over Time



Job Skills	Business Analyst	Data Analyst	Data Engineer	Data Scientist	Machine Learning Engineer	Total
sql	18.27%	73.13%	52.40%	43.37%	21.55%	45.41%
python	4.78%	45.99%	52.66%	58.83%	80.21%	43.35%
cloud	12.00%	11.92%	65.86%	18.96%	37.46%	34.46%
aws	1.84%	6.46%	68.46%	15.41%	44.52%	31.79%
machine_learning	1.54%	8.42%	17.07%	48.87%	97.88%	21.66%
azure	1.84%	3.91%	49.10%	6.80%	9.89%	21.21%
agile	41.11%	12.53%	18.89%	5.00%	14.84%	19.57%
programming	3.48%	14.61%	23.83%	20.41%	23.67%	17.18%
database	6.62%	28.01%	23.22%	8.75%	1.59%	16.48%

Companies Overview

Average Salary

\$100.31K

\$116K

\$131.05K



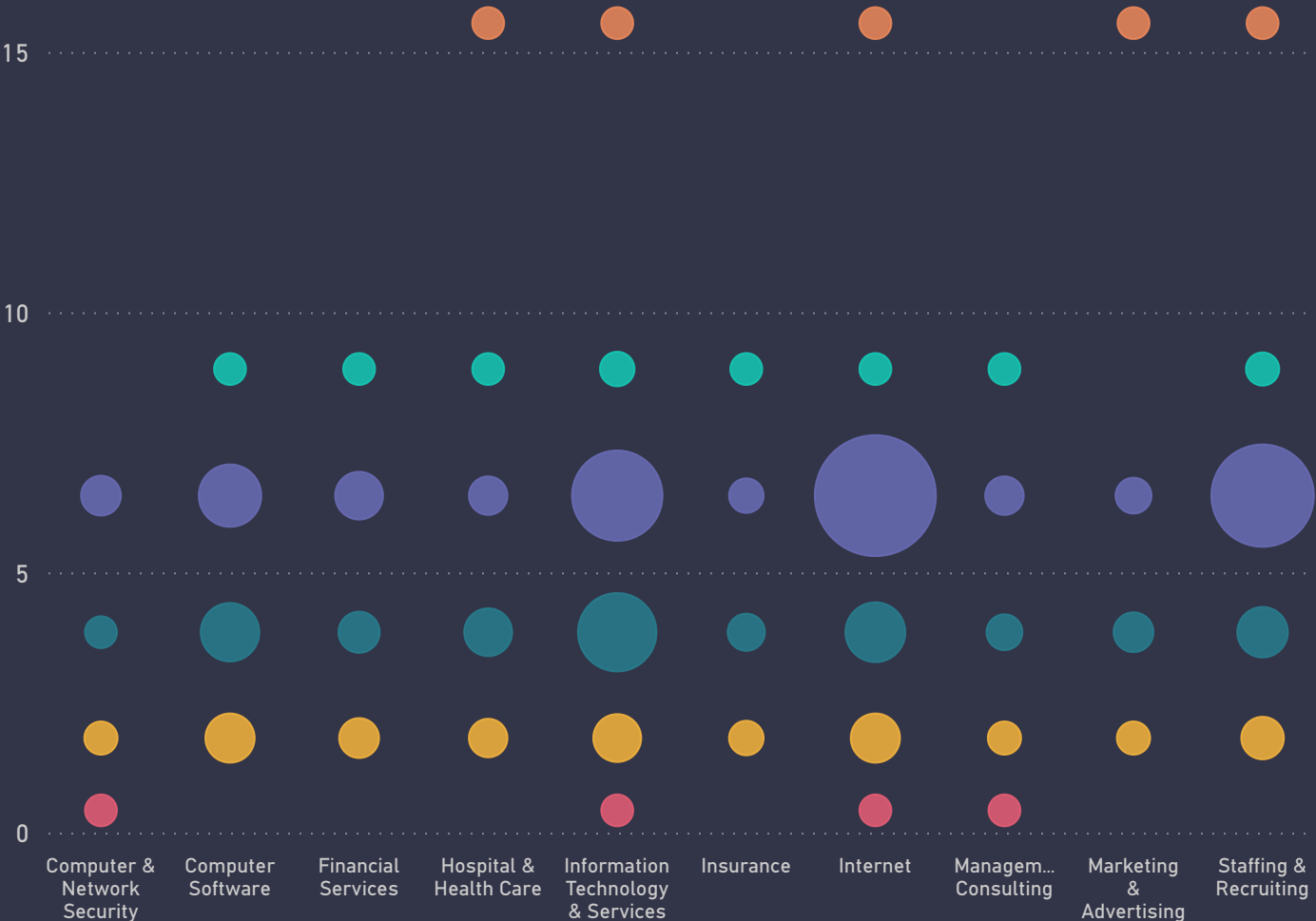
Home

Filter Panel

Average Years of Experience and Number of Jobs by Company Industry

● Associate ● Director ● Entry level ● Executive ● Internship ● Mid-Senior level

Average Years of Experience



Job Title	Company	Posting Count
Data Engineer	Toptal	994
Data Scientist	Toptal	673
Business Analyst	Perficient	220
Data Engineer	Jobot	183
Data Engineer	Recruiting from Scratch	120
Business Analyst	Dice	103
Data Scientist	Jobot	97
Data Engineer	Dice	89
Data Analyst	Perficient	50
Business Analyst	Zscaler	44
Business Analyst	Jobot	43
Total		9238

● Business An... ● Data Analyst ● Data Engineer ● Data Scientist ● Machine Lea...

