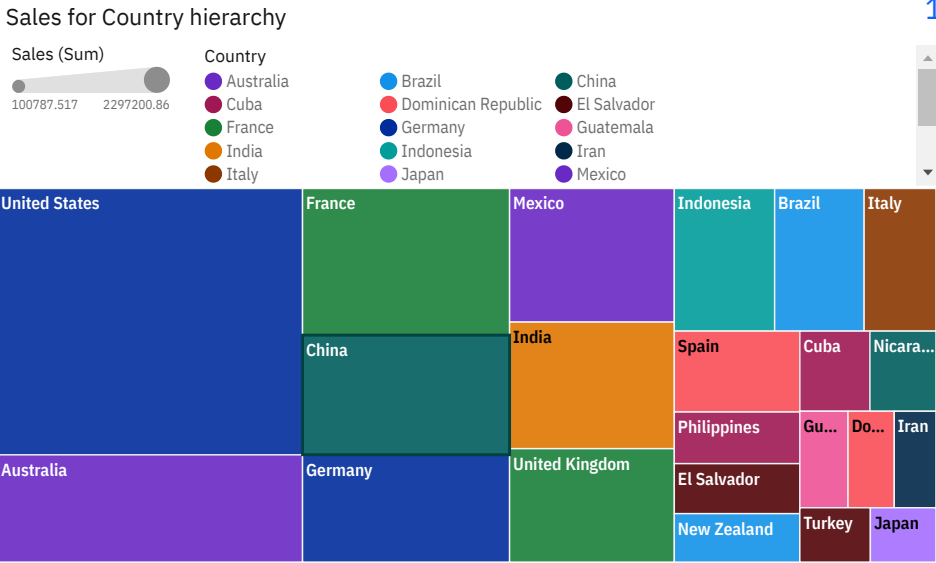


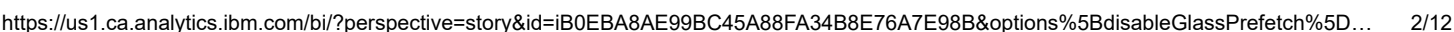
COUNTRY WITH HIGHEST SALES

- Sales is unusually high in United States.
- Across all countries, the sum of Sales is over 9.9 million.
- Sales ranges from almost 101 thousand, in Japan, to almost 2.3 million, in United States.



Widget 1

Widget 1
Sales Between 100,000.91 and 12,642,501.91



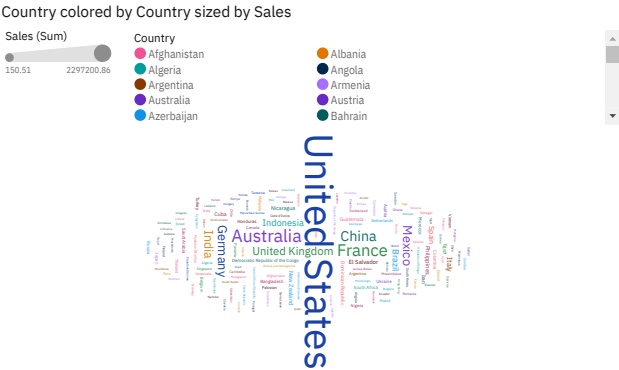
SALES COMPARED TO SHIPPING COST

- Country United States has the highest values of both Shipping Cost and Sales.
- The overall number of results for Shipping Cost is over 51 thousand.



HIGHEST COUNTRY BY SALES

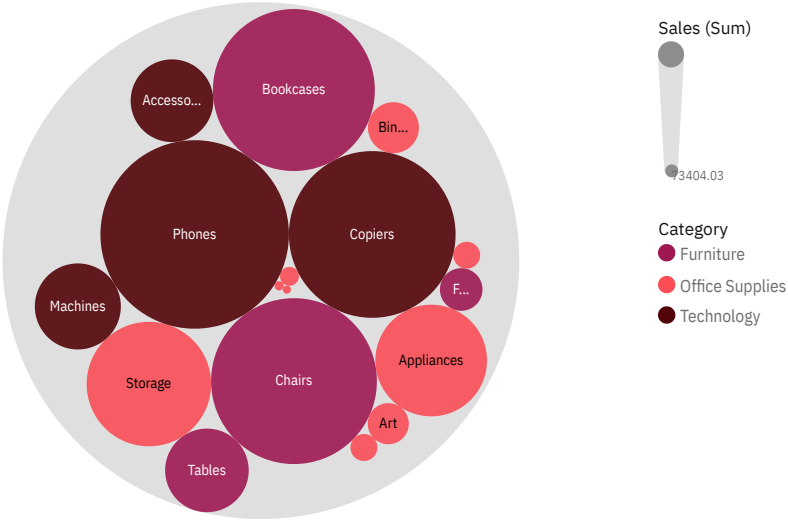
- Country United States has the highest values of both Sales and Quantity.
- Sales is unusually high in United States.
- Over all countries and countries, the sum of Sales is almost thirteen million.
- The summed values of Sales range from 150.51 to almost 2.3 million.
- For Sales, the most significant value of Country is United States, whose respective Sales values add up to almost 2.3 million, or 18.2 % of the total.



SUB- CATEGORY SIZED BY SALES

- Category Technology has the highest Total Sales but is ranked #2 in Total Quantity.
- Over all values of Sub-Category and Category, the sum of Sales is almost thirteen million.
- The summed values of Sales range from over 73 thousand to over 1.7 million.
- For Sales, the most significant value of Category is Technology, whose respective Sales values add up to over 4.7 million, or 37.5 % of the total.

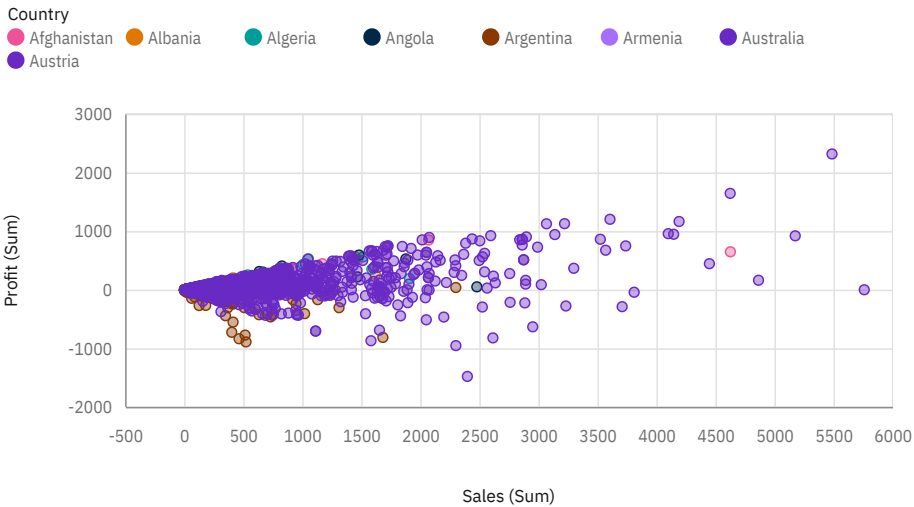
Sub-Category hierarchy colored by Category and sized by Sales



SALES VS PROFIT

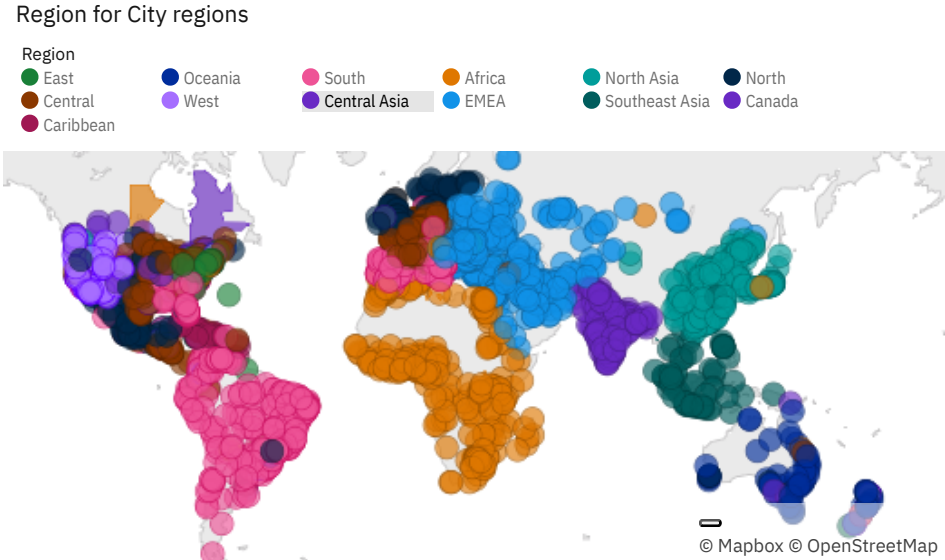
- Chart Insights were not computed because this visualization is based on clipped data. Consider applying a filter to reduce the number of records, and to prevent the data from being clipped, before creating the visualization.

Sales by Profit with points for Shipping Cost



REGION SALES

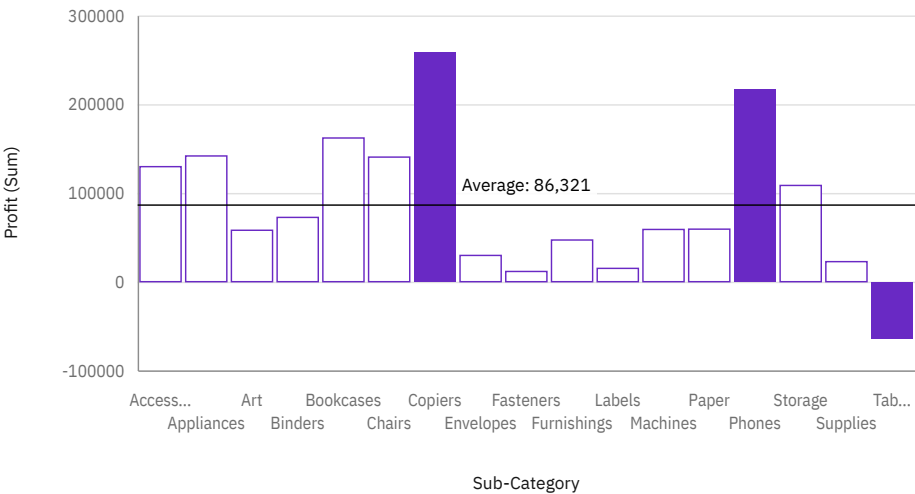
- City Lagos has the highest total Discount due to Region Africa.
- Region Central has the highest Discount at 1544, out of which City Tegucigalpa contributed the most at 147.2.
- The total number of results for Region, across all cities, is over 51 thousand.



PROFIT BY SUB-CATEGORY

- Over all values of Sub-Category, the sum of Profit is almost 1.5 million.
- Profit ranges from almost minus 64 thousand, when Sub-Category is Tables, to almost 259 thousand, when Sub-Category is Copiers.
- For Profit, the most significant values of Sub-Category are Copiers and Phones, whose respective Profit values add up to over 475 thousand, or 31 % of the total.

Profit by Sub-Category



TOTAL NO OF PRODUCTS

- Category Furniture has the lowest Product Name at 842.0, followed by Technology at 876.0.
- Category Office Supplies has the highest Product Name at 2071.0, followed by Technology at 876.0.
- The overall number of results for Product Name is over 51 thousand.

Product Name

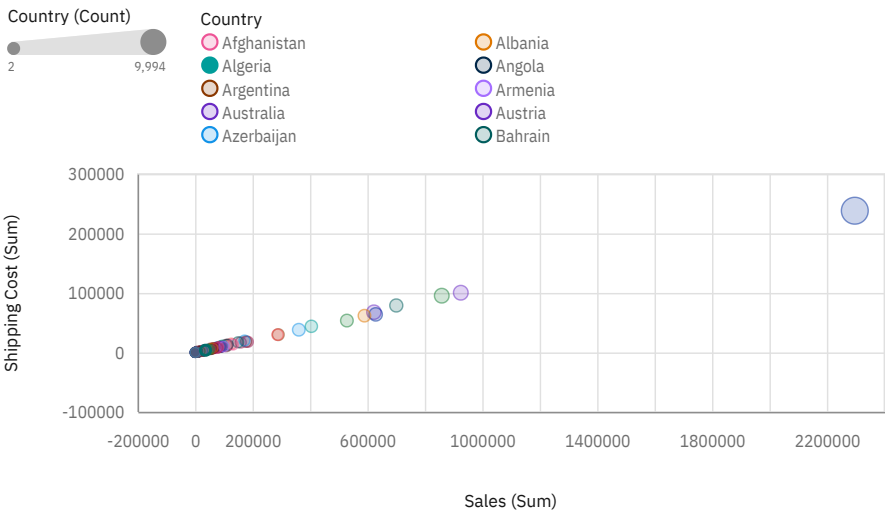
3788

Product Name

SALES AND SHIPPING COST

- Country United States has the highest values of both Shipping Cost and Quantity.
- Shipping Cost is unusually low when Sales is 628,840.
- There is a strong quadratic relationship between Shipping Cost and Sales, being Shipping Cost = -1555 + 0.1137 * Sales - 4.079E-9 * Sales^2
- Sales strongly affects Shipping Cost (100%).

Sales and Shipping Cost with Country and Country for Country



Filter(s) applied to the visualization(s) on the previous page:

Widget 1
Country Includes: Algeria

DETAILS OF PRODUCT

- THE DETAILS OF ALL THE PRODUCTS ACCORDING TO THEIR COUNTRY
- THE DETAILS OF PROFIT , SHIPPING COST , SUB CATEGORY ACCORDING TO THEIR RESPECTIVE COUNTRY

Sub-Category, Shipping Cost and Profit

Profit	Shipping Cost	Sub-Category
36.51	19.17	Labels
50.46	26.17	Supplies
91.17	80.03	Envelopes
121.5	9.19	Tables
132.21	68.88	Furnishings
158.76	67.78	Fasteners
222.81	118.44	Chairs
312.24	115.47	Binders
334.53	150.05	Accessories
426.99	156.98	Art

Filter(s) applied to the visualization(s) on the previous page:

Widget 1
Country Includes: Algeria