



Mobile Sales Dashboard



Mobile Model

All

Payment Method

All

Brand

All

MTD REPORT

Same Period
Last Year

January

February

March

April

May

June

July

August

Septemb...

October

November

December

Total_Sales

769M



Total_Quantity

19K



Transactions

4K

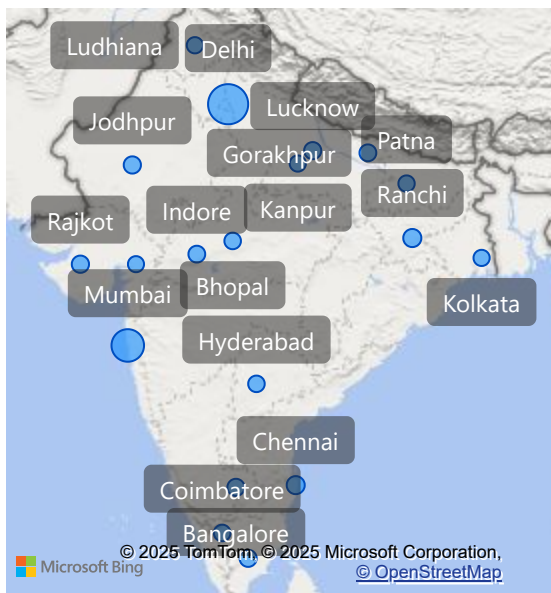


Average_Price

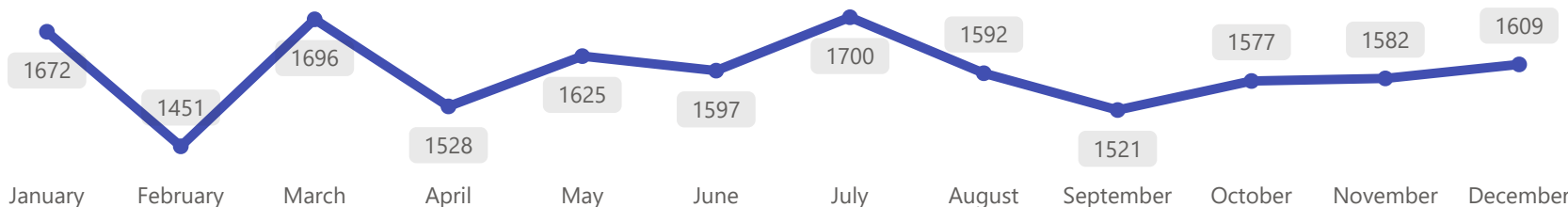
40.11K



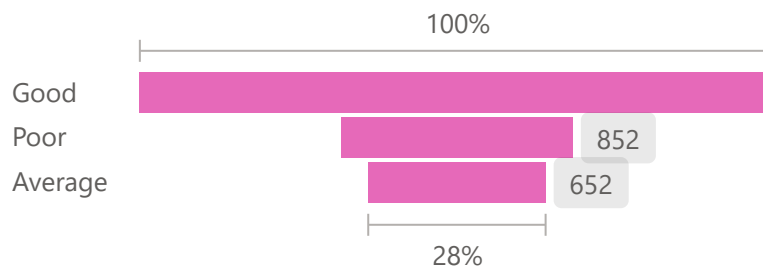
Total_Sales by City



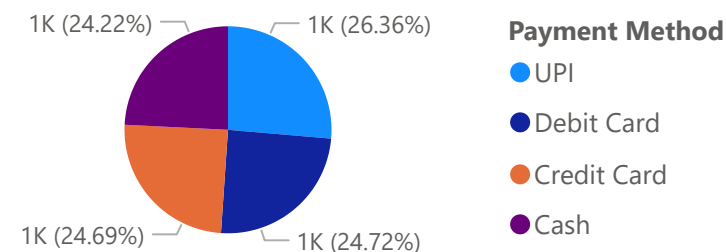
Total_Quantity by Month



Ratings by Rating Status




Transactions by Payment Method



Brand	Total_Sales	Transactions
Apple	161615730	783
OnePlus	153719439	768
Samsung	160038055	775
Vivo	150078428	766
Xiaomi	143753337	743
Total	769204988	3835

Total_Sales by Mobile Model



Total_Sales by Day Name

