

BANK LOAN REPORT | SUMMARY



Summary

Overview

Details

State

All

Grade

All

Purpose

All

Total Loan Applications

38.6K

MTD

4.3K

MoM

6.9%

Total Funded Amount

\$435.8M

MTD

\$54.0M

MoM

13.0%

Total Amount Received

473.1M

MTD

\$58.1M

MoM

15.8%

Avg Interest Rate

12.0%

MTD

12.4%

MoM

3.5%

Avg DTI

13.3%

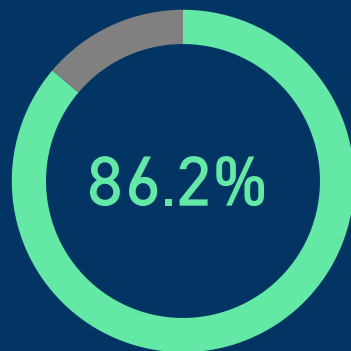
MTD

13.7%

MoM

2.7%

GOOD LOAN ISSUED



Good Loan Applications

33.2K

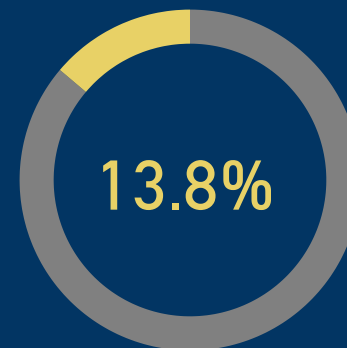
Good Loan Funded Amount

\$370.2M

Good Loan Received Amount

\$435.8M

BAD LOAN ISSUED



Bad Loan Applications

5.3K

Bad Loan Funded Amount

\$65.5M

Bad Loan Received Amount

\$37.3M

LOAN STATUS

loan_status	Total Loan Applications	Total Funded Amount	Total Amount Received	MTD Funded Amount	MTD Total Amount Received	Avg Interest Rate	Avg DTI
Charged Off	5333	\$6,55,32,225	37284763	\$87,32,775	\$53,24,211	13.88%	14.00%
Current	1098	\$1,88,66,500	24199914	\$39,46,625	\$49,34,318	15.10%	14.72%
Fully Paid	32145	\$35,13,58,350	411586256	\$4,13,02,025	\$4,78,15,851	11.64%	13.17%
Grand Total	38576	\$43,57,57,075	473070933	\$5,39,81,425	\$5,80,74,380	12.05%	13.33%

BANK LOAN REPORT | OVERVIEW



Summary

Overview

Details

Select Measure

Total Loan Applica... ▾

State

All ▾

Grade

All ▾

Good Vs Bad Loan

Good Loan ▾

Total Loan Applications

33.2K

MTD

MoM

3.7K

5.5%

Total Funded Amount

\$370.2M

MTD

MoM

\$45.2M

12.4%

Total Amount Received

435.8M

MTD

MoM

\$52.8M

14.3%

Avg Interest Rate

11.8%

MTD

MoM

12.0%

4.0%

Avg DTI

13.2%

MTD

MoM

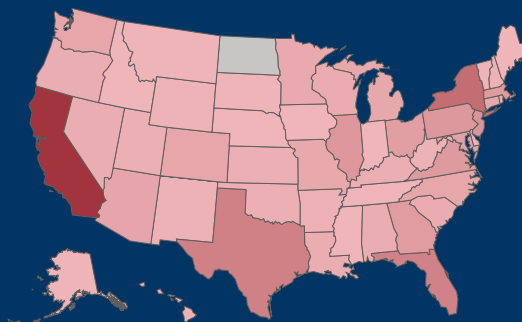
13.5%

2.3%

Total Loan Applications by Month

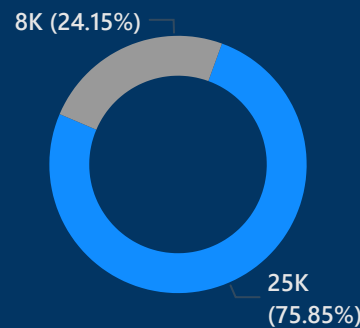


Total Loan Applications by State

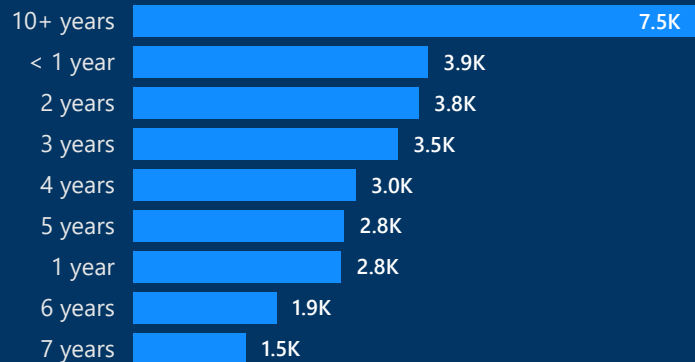


Total Loan Applications by Term

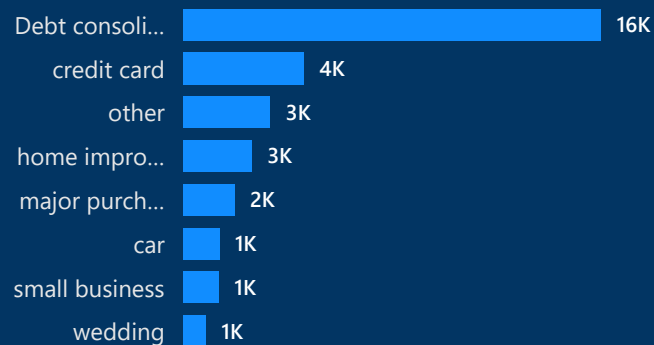
36 months 60 months




Total Loan Applications by Employee Length



Total Loan Applications by purpose



Total Loan Applications by Home Ownership



BANK LOAN REPORT | DETAILS



Total Loan Applications

33.2K

MTD

MoM

3.7K

5.5%

Total Funded Amount

\$370.2M

MTD

MoM

\$45.2M

12.4%

Total Amount Received

435.8M

MTD

MoM

\$52.8M

14.3%

Avg Interest Rate

11.8%

MTD

MoM

12.0%

4.0%

Avg DTI

13.2%

MTD

MoM

13.5%

2.3%

Summary

Overview

Details

State

All



Grade

All



Good Vs Bad Loan

Good Loan



Id	Purpose	Home Ownership	Grade	Sub_grade	Issue_date	Total Funded Amount	Sum of int_rate	Sum of installment	Total Amount Received
653921	renewable_energy	MORTGAGE	D	D5	11 March 2021	\$35,000	0.16	851.51	39846
668166	credit card	MORTGAGE	G	G2	11 February 2021	\$35,000	0.20	936.66	53494
670409	Debt consolidation	RENT	F	F3	11 February 2021	\$35,000	0.19	907.73	49122
672549	credit card	MORTGAGE	E	E3	11 February 2021	\$35,000	0.17	872.48	52349
672680	Debt consolidation	OWN	E	E1	11 February 2021	\$35,000	0.16	858.59	35479
673667	credit card	MORTGAGE	D	D5	11 February 2021	\$35,000	0.16	851.51	41509
674426	Debt consolidation	MORTGAGE	F	F1	11 March 2021	\$35,000	0.18	893.54	53612
674448	Debt consolidation	MORTGAGE	G	G2	11 February 2021	\$35,000	0.20	936.66	56199
674846	home improvement	MORTGAGE	C	C4	11 February 2021	\$35,000	0.14	1,192.83	41819
675763	home improvement	MORTGAGE	E	E4	11 February 2021	\$35,000	0.18	879.47	43703
676268	Debt consolidation	MORTGAGE	C	C1	11 February 2021	\$35,000	0.13	1,173.91	41341
676756	Debt consolidation	MORTGAGE	E	E3	11 February 2021	\$35,000	0.17	872.48	49760
678088	home improvement	MORTGAGE	E	E4	11 March 2021	\$35,000	0.18	879.47	41630
678292	Debt consolidation	MORTGAGE	E	E2	11 February 2021	\$35,000	0.17	865.52	45468
679227	Debt consolidation	RENT	C	C1	11 February 2021	\$35,000	0.13	1,173.91	42260
679706	Debt consolidation	MORTGAGE	D	D5	11 February 2021	\$35,000	0.16	851.51	51090
680206	home improvement	OWN	E	E4	11 March 2021	\$35,000	0.18	879.47	52022