

-- INSURANCE RISK & CLAIMS ANALYSIS --

Select measures

Total\_Polices

Total\_Polices

37542

Total\_Claim\_Amount

\$187.8M

Average of Claim Freq

0.51

Avg\_Claim\_Amount

\$5.0K



Male Count

18.7K



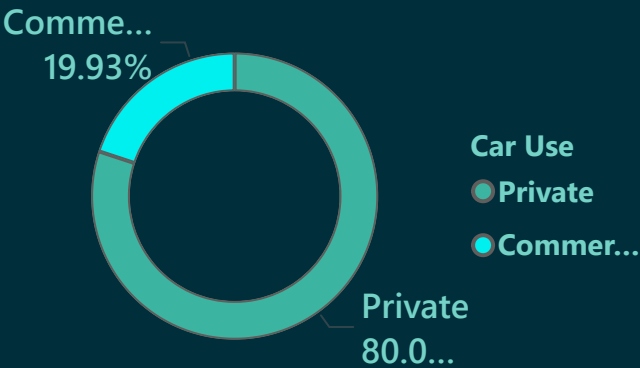
Female Count

18.8K




Develop By  
Prashant Singh Bhadouria

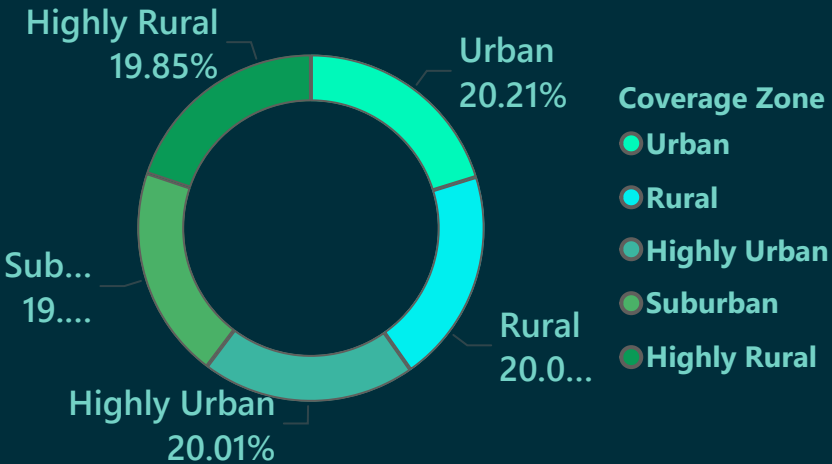
Total\_Polices by Car Use



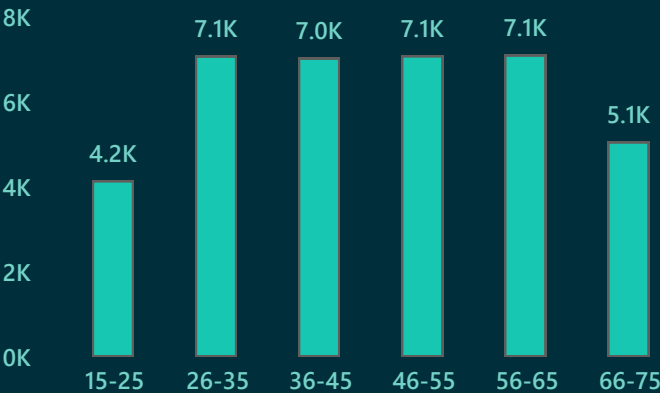
Total\_Polices by Car Make



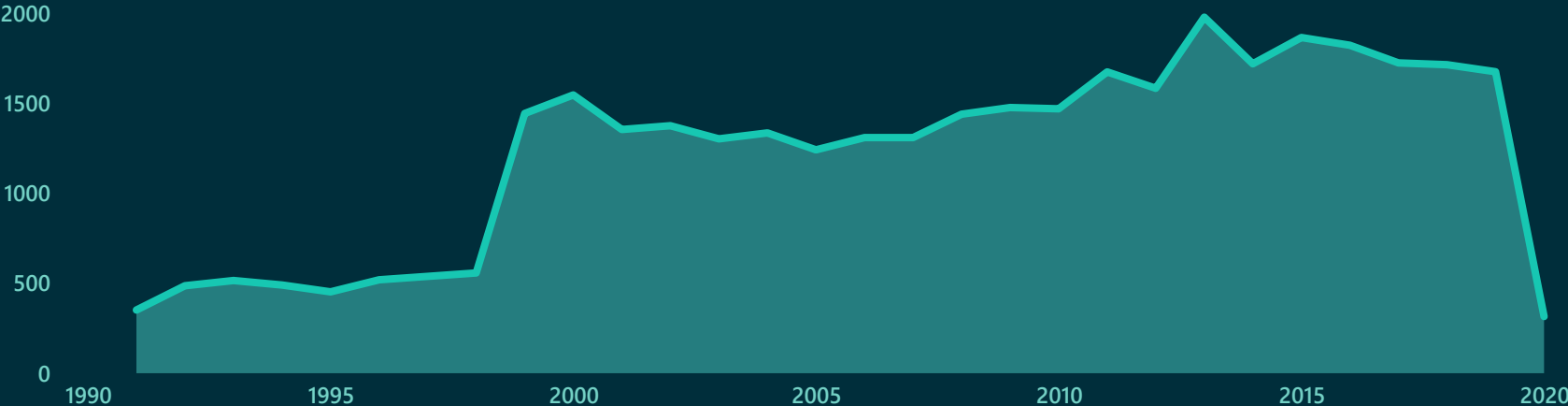
Claim Amount by Coverage Zone



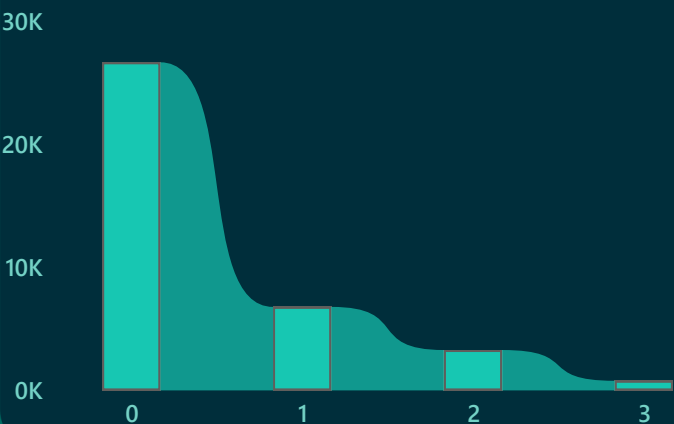
Total\_Polices by Age Group



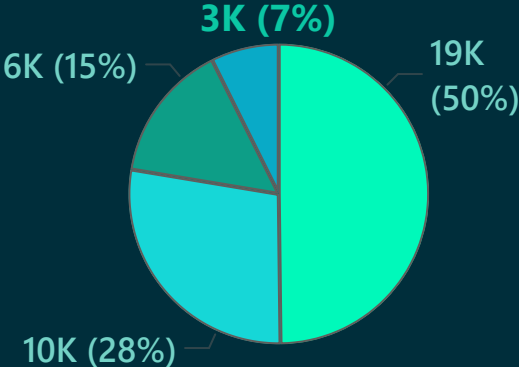
Total\_Polices by Car Year



Total\_Polices by Kids Driving



Total\_Polices by Education



Claim Amount by Education and Marital Status

Education	Divorced	Married	Seperated	Single
PhD	\$2,327.1K	\$4,788.1K	\$1,113.8K	\$5,458.4K
Masters	\$4,648.3K	\$9,502.1K	\$2,224.6K	\$11,934.4K
High School	\$2,865.4K	\$5,243.4K	\$3,519.9K	\$40,171.2K
Bachelors	\$16,533.8K	\$31,097.4K	\$7,669.2K	\$38,719.8K
Total	\$26,374.7K	\$50,631.1K	\$14,527.5K	\$96,283.8K