

Uber Trip Analysis | Overview Analysis

Date

01-06-2024

City

All

103.7K

Total Bookings

\$1.6M

Total Booking Value

\$15.0

Avg Booking Value

349K miles

Total Trip Distance

3 miles

Avg Trip Distance

16min

Avg Trip Time

Overview Analysis

Time Analysis

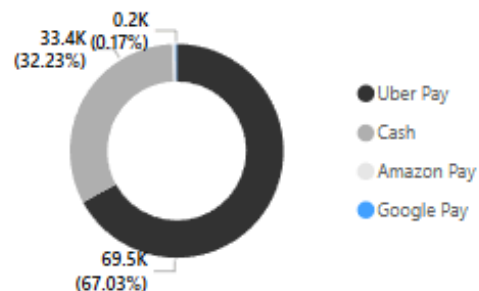
Details

Total Bookings

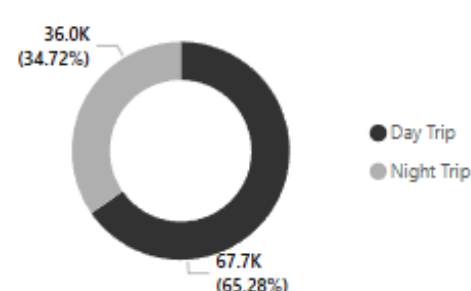
Total Booking Value

Total Trip Distance

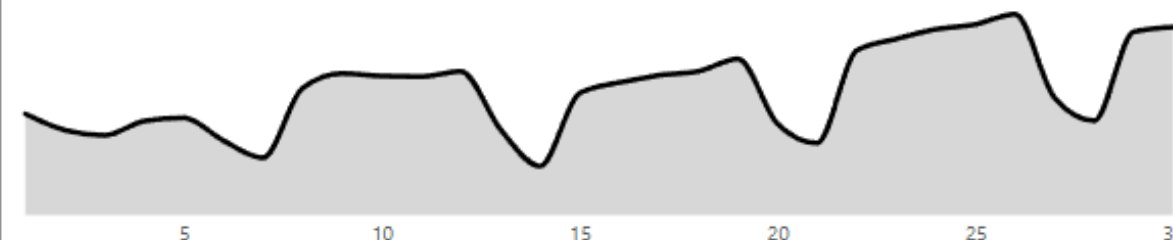
Total Bookings by Payment_type



Total Bookings by Trip (Day / Night)



Total Bookings by Day



Location Analysis

Most Frequent Pickup Point

Penn Station/Madison Sq West

Most Frequent Dropoff Point

Upper East Side North

Farther Trip

Pickup: Lower East Side → Drop-off: Crown Heights North (144.1 miles)

Vehicle Type Analysis

Vehicle	Total Bookings	Total Booking Value	Avg Booking Value	Total Trip Distance
UberXL	16698	\$2,49,424	\$15	55,72
UberX	38744	\$5,83,880	\$15	
Uber Green	14498	\$2,16,181	\$15	
Uber Comfort	17078	\$2,53,995	\$15	
Uber Black	16710	\$2,50,192	\$15	56,14

Location Upper East Side North
Total Bookings 4459.0



Most Preferred Vehicle for Location Pickup

