

BANK LOAN REPORT | SUMMARY



Introduction

Summary

Overview

Details

State :

All

Grade :

All

Good vs Bad Loan :

All

Total Loan Applications

38.6K

MTD

4.3K

MoM

6.9%

Total Funded Amount

\$435.8M

MTD

\$54.0M

MoM

13.0%

Total Amount Received

\$473.1M

MTD

\$58.1M

MoM

15.8%

Average Interest Rate

12.0%

MTD

12.4%

MoM

3.5%

Average DTI

13.3%

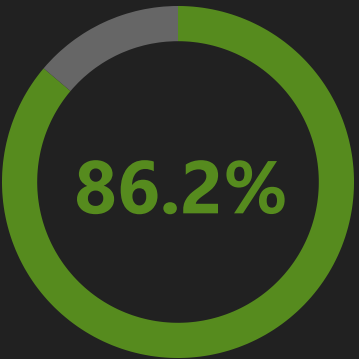
MTD

13.7%

MoM

2.7%

Good Loan Issued



Good Loan Applications

33.2K

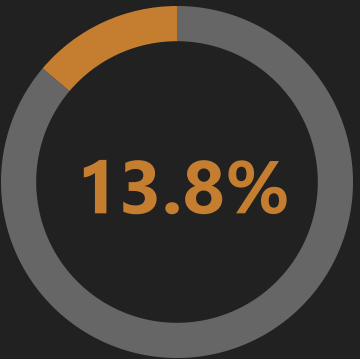
Good Loan Funded Amount

\$370.2M

Good Loan Received Amount

\$435.8M

Bad Loan Issued



Bad Loan Applications

5.3K

Bad Loan Funded Amount

\$65.5M

Bad Loan Received Amount

\$37.3M

LOAN STATUS

Loan Status	Total Loan Applications	Total Funded Amount	Total Amount Received	MTD Funded Amount	MTD Received Amount	Avg. Interest Rate	Avg. DTI
Fully Paid	32145	\$351,358,350	\$411,586,256	\$41,302,025	\$47,815,851	11.64%	13.17%
Charged Off	5333	\$65,532,225	\$37,284,763	\$8,732,775	\$5,324,211	13.88%	14.00%
Current	1098	\$18,866,500	\$24,199,914	\$3,946,625	\$4,934,318	15.10%	14.72%
Total	38576	\$435,757,075	\$473,070,933	\$53,981,425	\$58,074,380	12.05%	13.33%

BANK LOAN REPORT | OVERVIEW



Introduction

Summary

Overview

Details

Select Measure :

Total Loan Applicati... ▾

State :

All ▾

Grade :

All ▾

Good vs Bad Loan :

All ▾

Total Loan Applications

38.6K

MTD

4.3K

MoM

6.9%

Total Funded Amount

\$435.8M

MTD

\$54.0M

MoM

13.0%

Total Amount Received

\$473.1M

MTD

\$58.1M

MoM

15.8%

Average Interest Rate

12.0%

MTD

12.4%

MoM

3.5%

Average DTI

13.3%

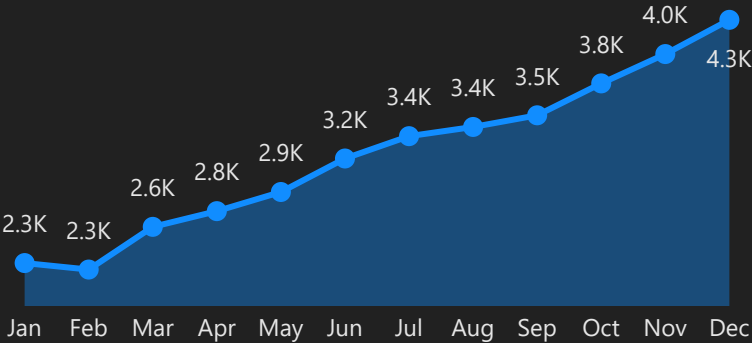
MTD

13.7%

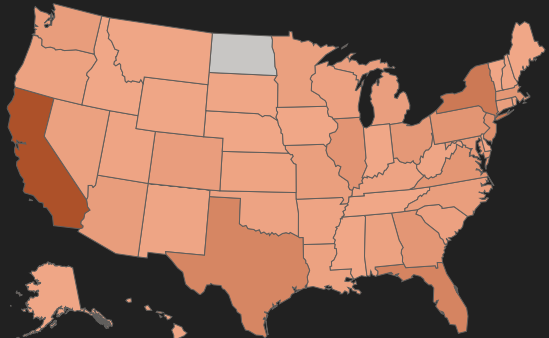
MoM

2.7%

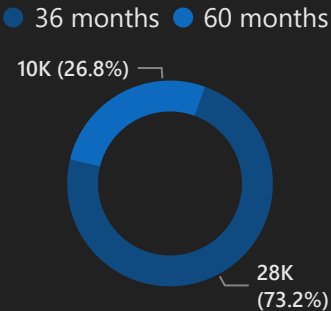
Total Loan Applications by Month



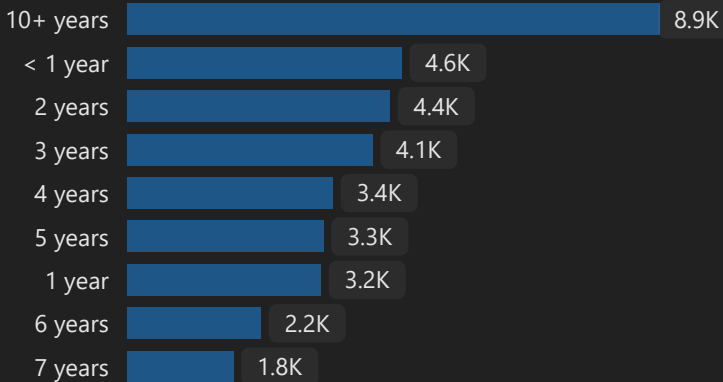
Total Loan Applications by State



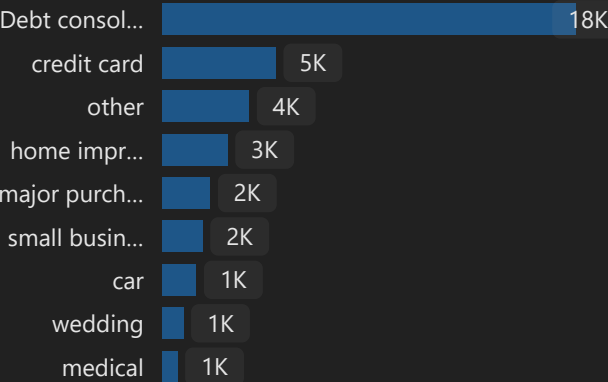
Total Loan Applications by Term



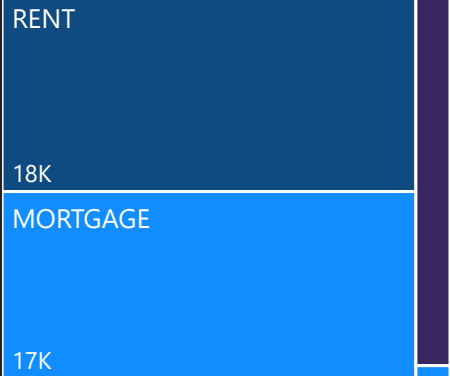
Total Loan Applications by Employee Length



Total Loan Applications by Purpose



Total Loan Applications by Home Ownership



BANK LOAN REPORT | DETAILS



Total Loan Applications

38.6K

MTD

4.3K

MoM

6.9%

Total Funded Amount

\$435.8M

MTD

\$54.0M

MoM

13.0%

Total Amount Received

\$473.1M

MTD

\$58.1M

MoM

15.8%

Average Interest Rate

12.0%

MTD

12.4%

MoM

3.5%

Average DTI

13.3%

MTD

13.7%

MoM

2.7%

Introduction

Summary

Overview

Details

State :

All

Grade :

All

Good vs Bad Loan :

All

ID	Purpose	Home Ownership	Grade	Sub Grade	Issued Date	Funded Amount	Interest Rate	Installment	Received Amount
632417	small business	OWN	F	F1	Tuesday, May 11, 2021	\$35,000	0.20	932.17	\$10,430
653921	renewable_energy	MORTGAGE	D	D5	Thursday, March 11, 2021	\$35,000	0.16	851.51	\$39,846
668166	credit card	MORTGAGE	G	G2	Thursday, February 11, 2021	\$35,000	0.20	936.66	\$53,494
670409	Debt consolidation	RENT	F	F3	Thursday, February 11, 2021	\$35,000	0.19	907.73	\$49,122
672549	credit card	MORTGAGE	E	E3	Thursday, February 11, 2021	\$35,000	0.17	872.48	\$52,349
672680	Debt consolidation	OWN	E	E1	Thursday, February 11, 2021	\$35,000	0.16	858.59	\$35,479
673070	Debt consolidation	MORTGAGE	E	E4	Thursday, February 11, 2021	\$35,000	0.18	879.47	\$3,511
673667	credit card	MORTGAGE	D	D5	Thursday, February 11, 2021	\$35,000	0.16	851.51	\$41,509