

Revenue

Total Revenue
27.73M

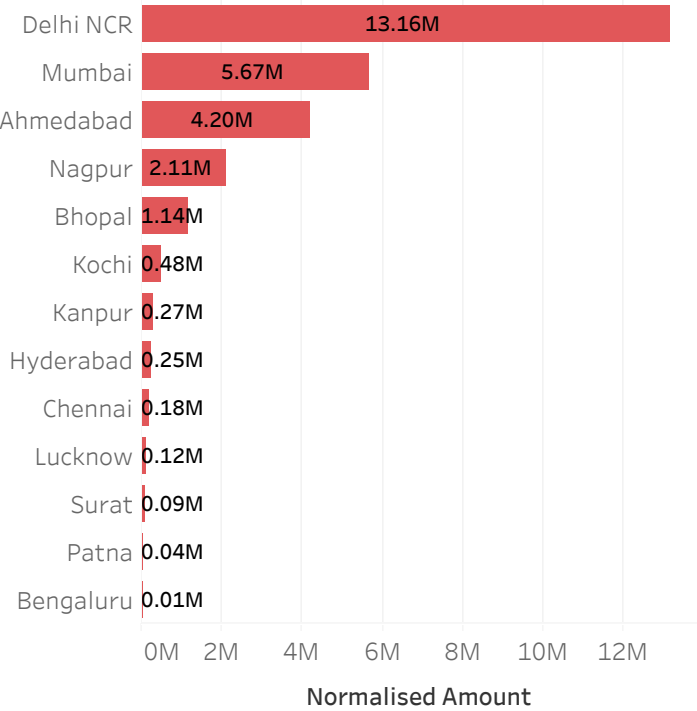
Sum of Normalised Amount.
The data is filtered on Action
(YEAR(Cy Date),MONTH(Cy
Date)), which keeps 1 member.

Quantity

Sales Quantity
75.23K

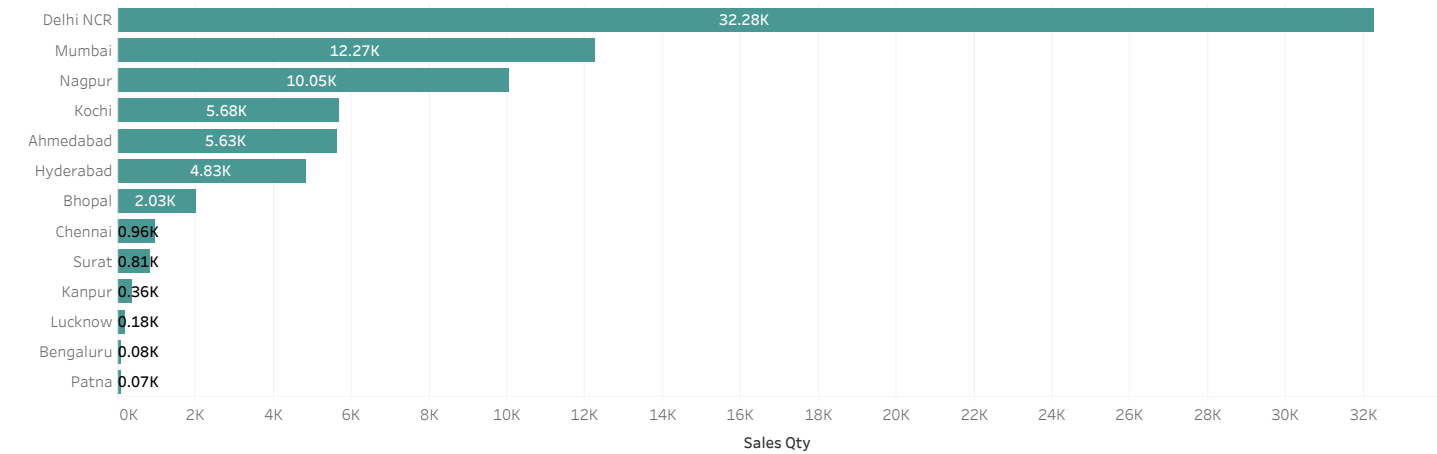
Sum of Sales Qty. The data is filtered on Action (YEAR(Cy Date),MONTH(Cy Date)), which keeps 1 member.

Revenue By Market



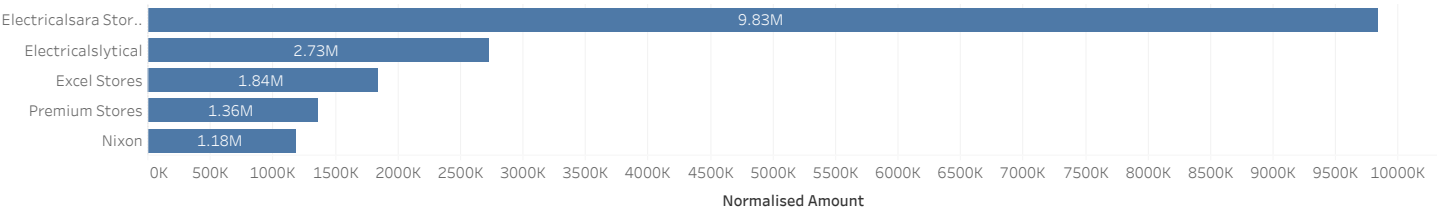
Sum of Normalised Amount for each Markets Name. The marks are labeled by sum of Normalised Amount. The data is filtered on Action (YEAR(Cy Date),MONTH(Cy Date)), which keeps 1 member.

Sales Quantity By Market



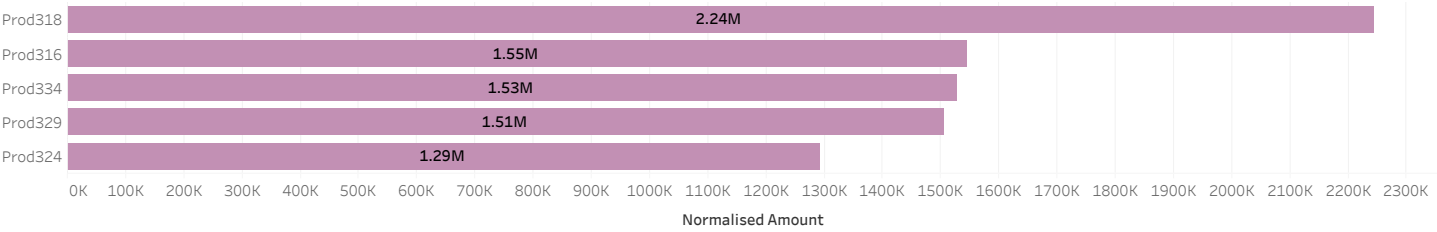
Sum of Sales Qty for each Markets Name. The marks are labeled by sum of Sales Qty. The data is filtered on Action (YEAR(Cy Date),MONTH(Cy Date)), which keeps 1 member.

Top 5 Customers



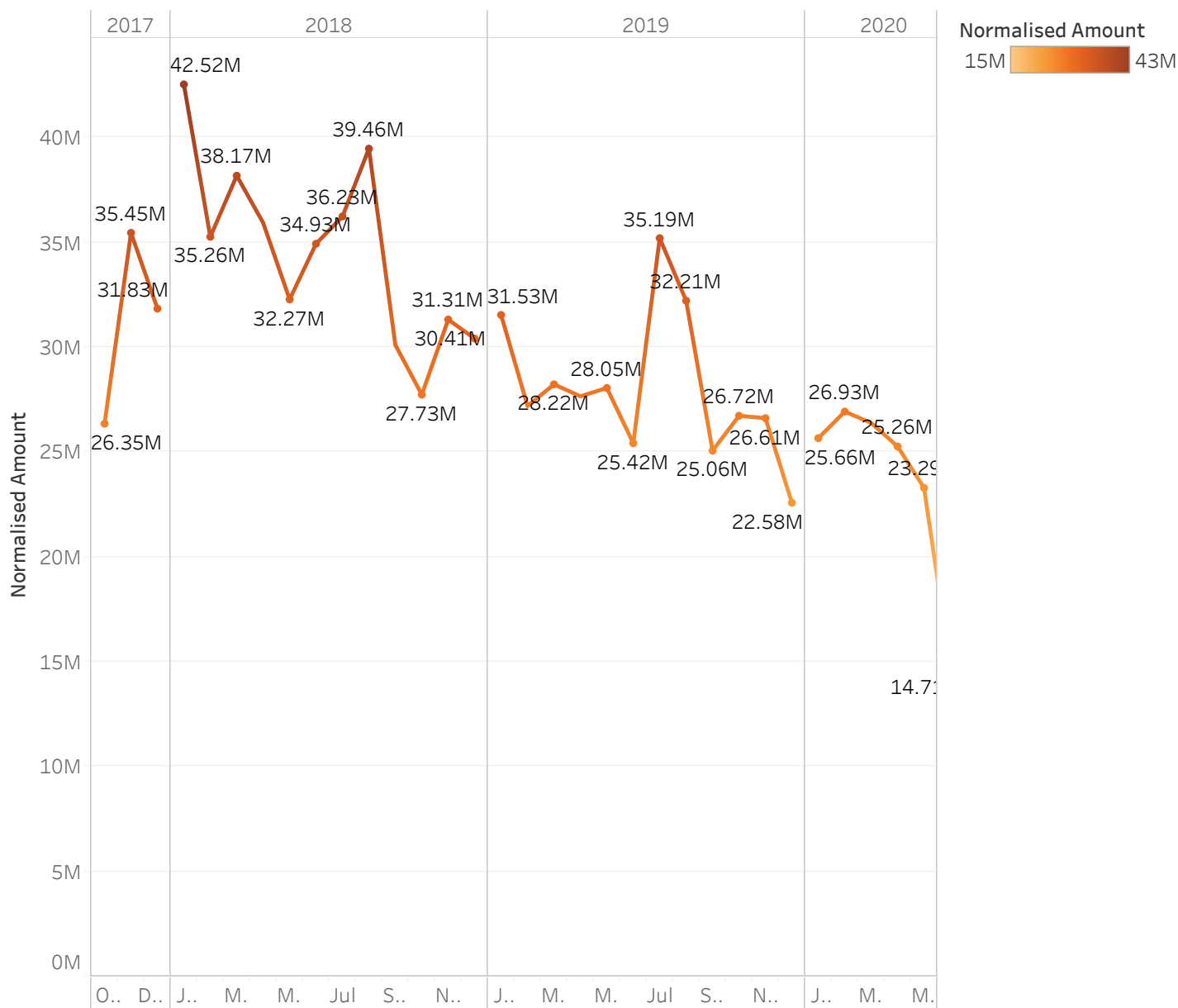
Sum of Normalised Amount for each Custmer Name. The marks are labeled by sum of Normalised Amount. The data is filtered on Action (YEAR(Cy Date),MONTH(Cy Date)), which keeps 1 member. The view is filtered on Custmer Name, which has multiple members selected.

Top 5 Products



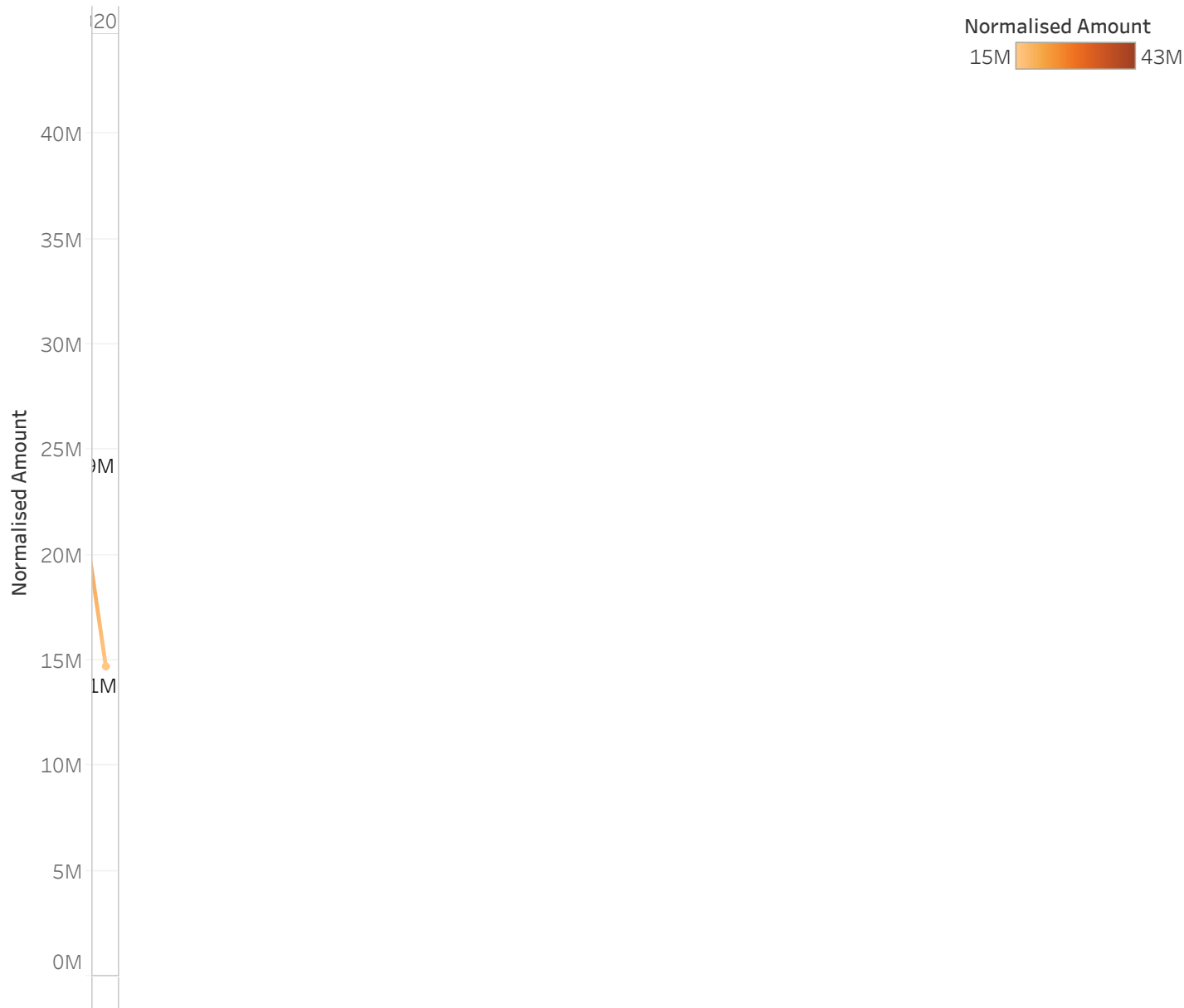
Sum of Normalised Amount for each Product Code. The marks are labeled by sum of Normalised Amount. The data is filtered on Action (YEAR(Cy Date),MONTH(Cy Date)), which keeps 1 member. The view is filtered on Product Code, which has multiple members selected.

Revenue By year



The trend of sum of Normalised Amount for Cy Date Month broken down by Cy Date Year. Color shows sum of Normalised Amount. The marks are labeled by sum of Normalised Amount.

Revenue By year



The trend of sum of Normalised Amount for Cy Date Month broken down by Cy Date Year. Color shows sum of Normalised Amount. The marks are labeled by sum of Normalised Amount.

year

2017	2018	2019	2020
------	------	------	------

Sum of null broken down by Cy Date Year. The data is filtered on Action (YEAR(Cy Date),MONTH(Cy Date)), which keeps 33 members.

month

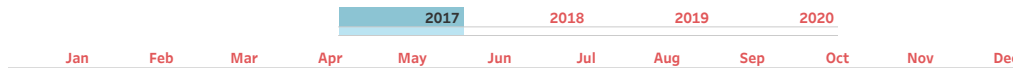
Jan	Feb	Mar	Apr	May	Jun	Jul	Aug	Sep	Oct
-----	-----	-----	-----	-----	-----	-----	-----	-----	-----

Sum of null broken down by Cy Date Month. The data is filtered on Action (YEAR(Cy Date),MONTH(Cy Date)), which keeps 33 members. The view is filtered on Cy Date Month, which keeps multiple members.

month

Nov	Dec
-----	-----

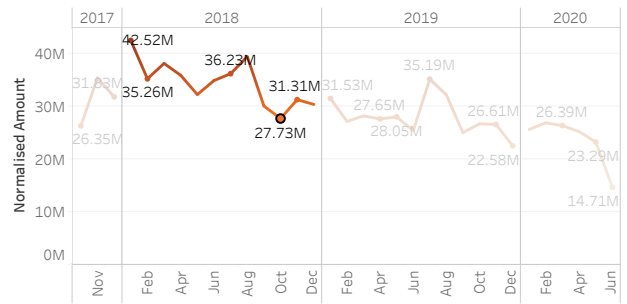
Sum of null broken down by Cy Date Month. The data is filtered on Action (YEAR(Cy Date),MONTH(Cy Date)), which keeps 33 members. The view is filtered on Cy Date Month, which keeps multiple members.



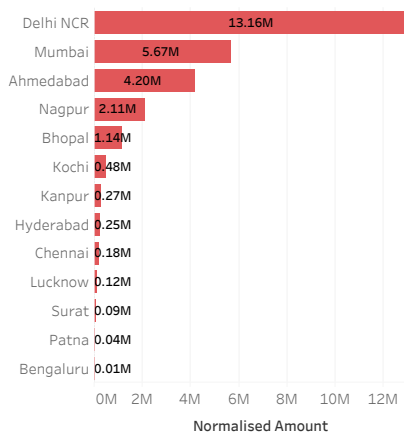
Total Revenue
27.73M

Sales Quantity
75.23K

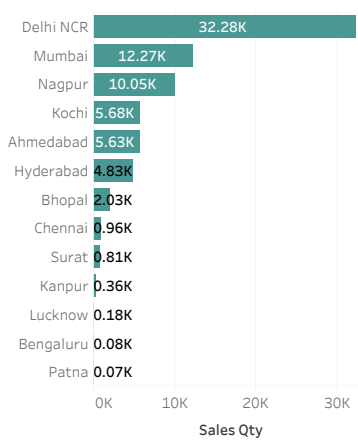
Revenue By year



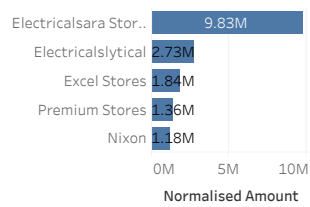
Revenue By Market



Sales Quantity By Market



Top 5 Customers



Top 5 Products

