

Credit Card Customer Report

Q4

Q3

Q2

Q1

Week_Start_Date

All

Total Revenue

57M

Total Interest

8.0M

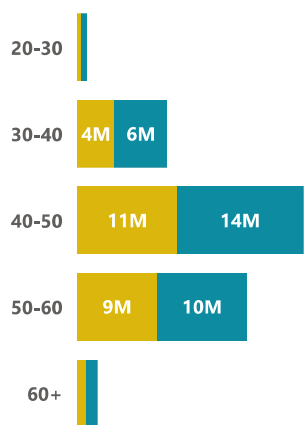
Total Income

588M

CSS

3.19

Age Group



M

31M

F

26M

Swipe

Online

Chip

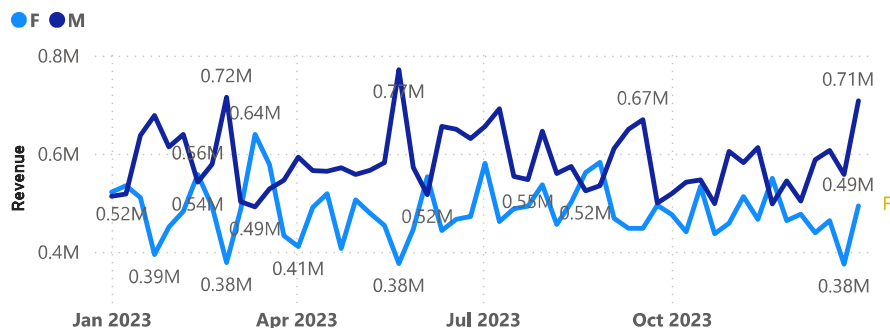
Gold

Silver

Blue

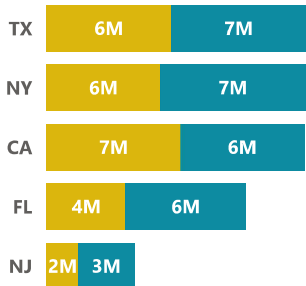
Platin...

Revenue Vs Gender

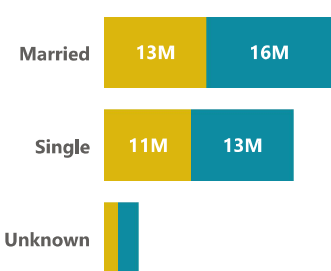


Customer_Job	Revenue	Sum of Interest_Earned	Sum of Income
Blue-collar	7040606	967751.4	735
Businessman	17697472	2584604.0	1903
Govt	8335534	1182230.8	908
Retirees	4617448	641692.2	496
Selfemployeed	8542826	1141510.4	776
White-collar	10283124	1464690.9	1056
Total	56517011	7982479.8	58759

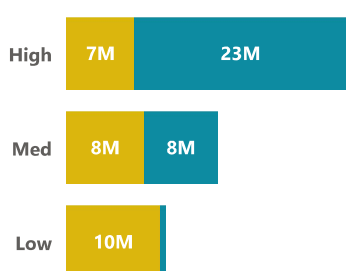
Top 5 States



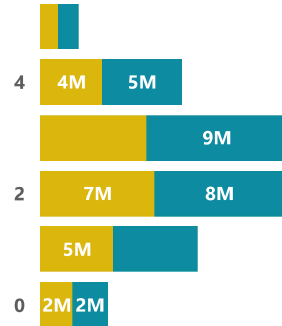
Marital Status



Salary Group



Dependent Count



Education Level

