

Filter by City

All

Filter by room class

All

Filter by room class

All

Revenue

1.69bn

0.00

RevPAR

7K

0.00

DSRN

2.53K

0.00

Occupancy %

57.8%

0.00

ADR

13K

0.00

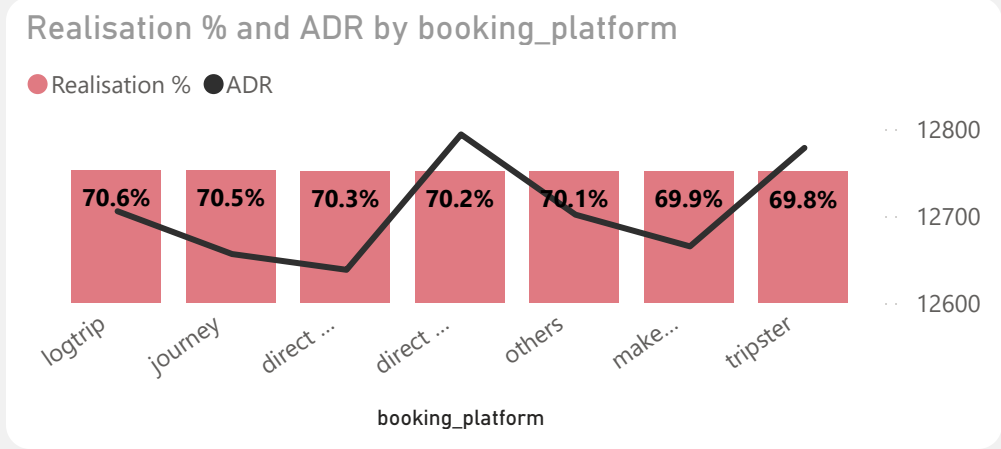
Realisation

70.1%

0.00

% values in bottom are Week on Week Change

Day Type	RevPAR	Occupancy %	ADR	Realisation %
Weekday	7083	55.8%	12682	69.9%
Weekend	7972	62.6%	12725	70.6%
Total	7337	57.8%	12696	70.1%



May 22

Jun 22

Jul 22

W 19

W 20

W 21

W 22

W 23

W 24

W 25

W 26

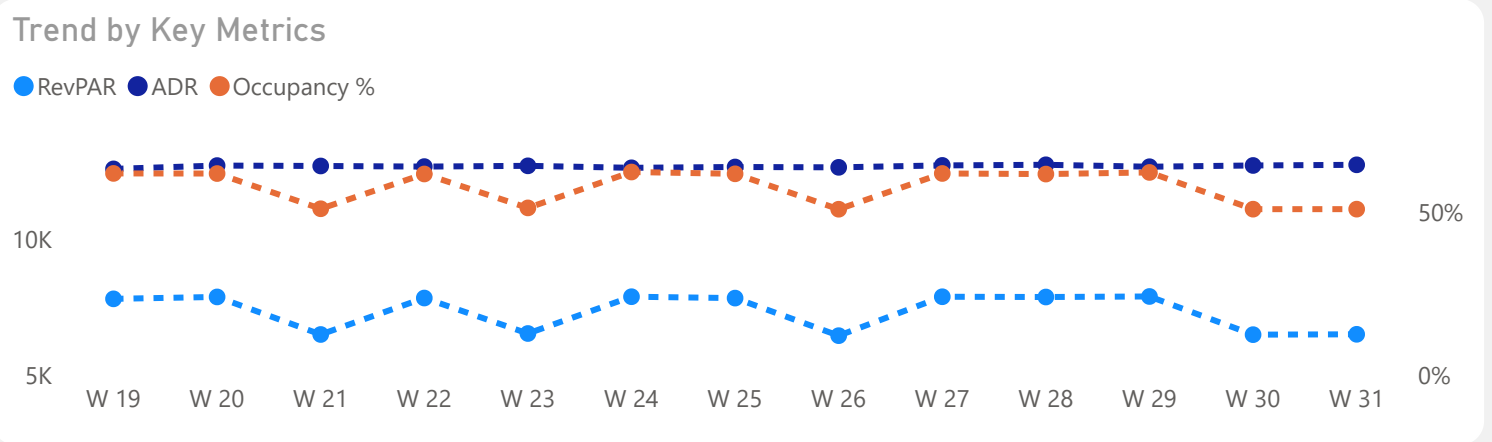
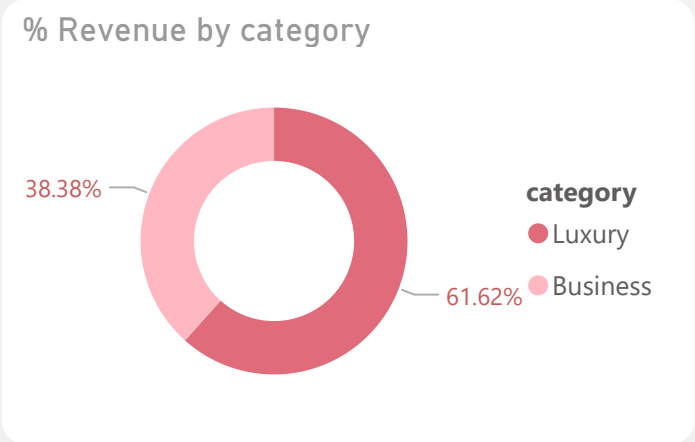
W 27

W 28

W 29

W 30

W 31



Property by Key Metrics

Property_id	Property_Name	City	Revenue	Total Bookings	RevPAR	Occupancy %	ADR	DSRN	DBRN	DURN	Realisation %	Cancellation %	Average Rating
16558	Atliq Grands	Delhi	36M	3114	7525	65.8%	11436	52	34	24	70.0%	25.08%	4.25
16559	Atliq Exotica	Mumbai	117M	7251	10629	65.9%	16141	121	80	56	70.4%	24.63%	4.32
16560	Atliq City	Delhi	54M	4635	6281	53.6%	11714	95	51	36	71.2%	24.03%	3.01
16561	Atliq Blu	Delhi	57M	4362	8612	65.7%	13115	73	48	33	69.9%	25.56%	4.28
16562	Atliq Bay	Delhi	56M	4762	6254	53.4%	11712	98	52	36	69.3%	25.24%	3.07
16563	Atliq Palace	Delhi	88M	7054	8269	66.3%	12480	117	78	54	70.0%	25.19%	4.27
17558	Atliq Grands	Mumbai	74M	4975	7953	53.6%	14839	102	55	38	69.9%	25.67%	3.05
17559	Atliq Exotica	Mumbai	93M	6074	10107	66.1%	15293	101	67	47	70.8%	24.04%	4.32
17560	Atliq City	Mumbai	87M	5940	7763	53.1%	14629	123	65	45	69.5%	25.12%	3.04
17561	Atliq Blu	Mumbai	73M	5120	9447	66.2%	14271	85	56	39	70.1%	24.41%	4.30
17562	Atliq Bay	Mumbai	51M	3388	6803	44.9%	15167	83	37	26	69.6%	25.44%	2.37
17563	Atliq Palace	Mumbai	100M	6259	10592	66.1%	16016	104	69	49	70.7%	24.38%	4.29
17564	Atliq Seasons	Mumbai	65M	3934	7397	44.6%	16597	97	43	31	70.6%	24.81%	2.30
18558	Atliq Grands	Hyderabad	46M	4420	5514	53.4%	10331	91	49	34	69.7%	25.07%	3.06
18559	Atliq Exotica	Hyderabad	47M	5192	4061	44.6%	9111	128	57	40	70.6%	24.33%	2.33
18560	Atliq City	Hyderabad	60M	6553	6068	66.1%	9185	109	72	51	70.9%	24.13%	4.26
18561	Atliq Blu	Hyderabad	55M	6374	5679	65.5%	8676	107	70	49	70.4%	24.27%	4.25
18562	Atliq Bay	Hyderabad	68M	7246	6216	65.8%	9446	121	80	56	70.2%	24.68%	4.31
18563	Atliq Palace	Hyderabad	44M	4669	5014	52.9%	9480	97	51	36	69.6%	26.00%	3.07
19558	Atlia Grands	Bangalore	54M	4316	5527	44.3%	12468	107	47	33	70.1%	24.49%	2.37
Total			1688M	132939	7337	57.8%	12696	2,528	1,461	1,025	70.1%	24.84%	3.62

## Revenue by week no and category

category ● Business ● Luxury

