



Electric Vehicles Market Analysis in India (2022–2024)

Total Vehicles sold

57220K

Total EV Sold

2066K

Total 2-Wheelers Sold

1913K

Total 4-Wheelers Sold

153K

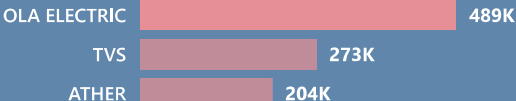
fiscal_year

All

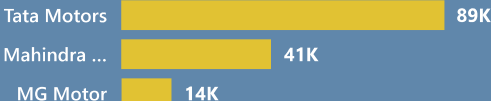
State

All

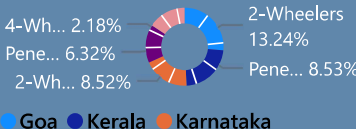
Top-3 Makers of 2-Wheelers sold



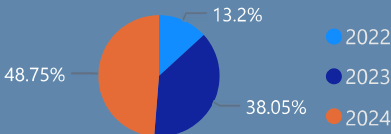
Top-3 Makers of 4-Wheelers sold



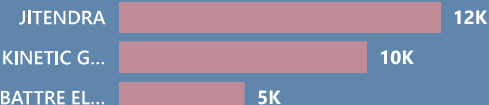
Penetration Rate in 2024



Revenue of 2-Wheelers (2022-2024)



Bottom-3 Makers of 2-Wheelers sold

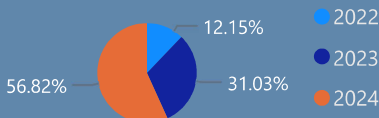


Bottom-3 Makers of 4-Wheelers sold

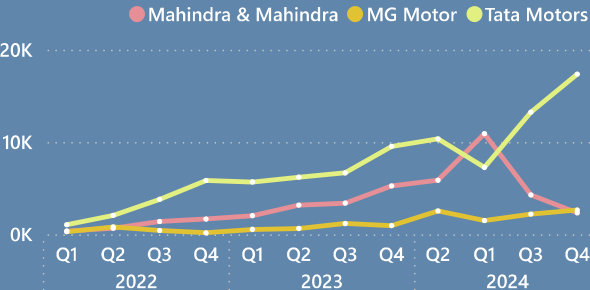


Maker	CAGR (2022-2024)
PURE EV	-100
REVOLT	-3
Tata Motors	95
TVS	331
Volvo Auto India	971

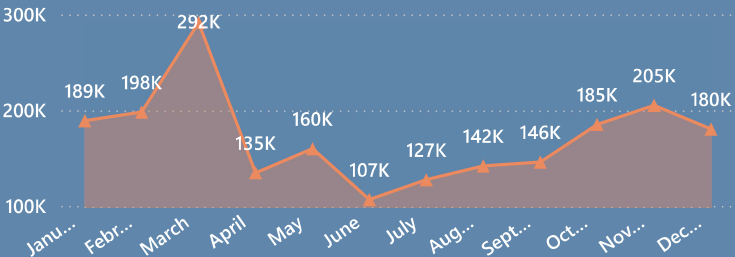
Revenue of 4-Wheelers (2022-2024)



Quarterly Trends for Top 5 EV Makers



Peak and Low Season Months for EV Sales



CAGR by State (2022-2024)

