



Overall



Vehicle Type



Revenue



Cancellation



Ratings

DATE

01-07-2024

30-07-2024

Vehicle Type	Total Booking Value	Success Booking Value	Avg. Distance Travelled	Total Distance Travelled
 Prime Sedan	406.1K	253.9K	24.6	11.1K
 Prime SUV	409.9K	247.4K	24.4	10.7K
 Prime Plus	392.1K	244.1K	25.3	10.6K
 Mini	391.3K	236.2K	24.6	10.7K
 Auto	398.9K	261.5K	9.7	4.7K
 Bike	384.9K	234.2K	537.1	234.2K
 E-Bike	377.4K	230.9K	512.0	230.9K



Overall



Vehicle Type



Revenue

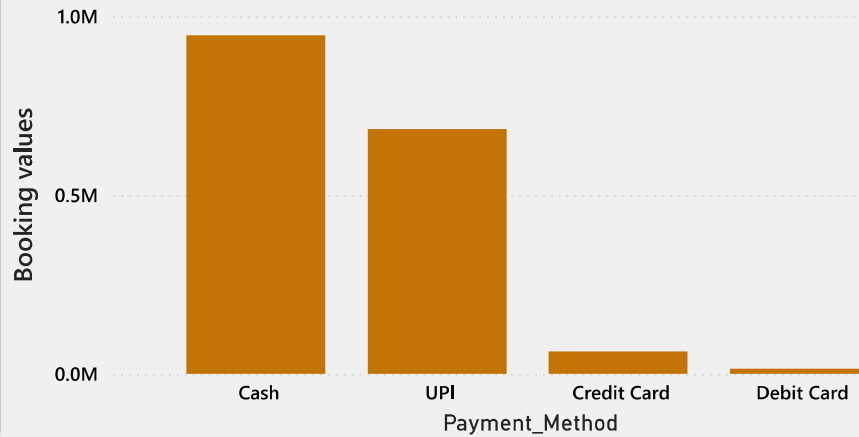


Cancellation



Ratings

Revenue by Payment Method



DATE

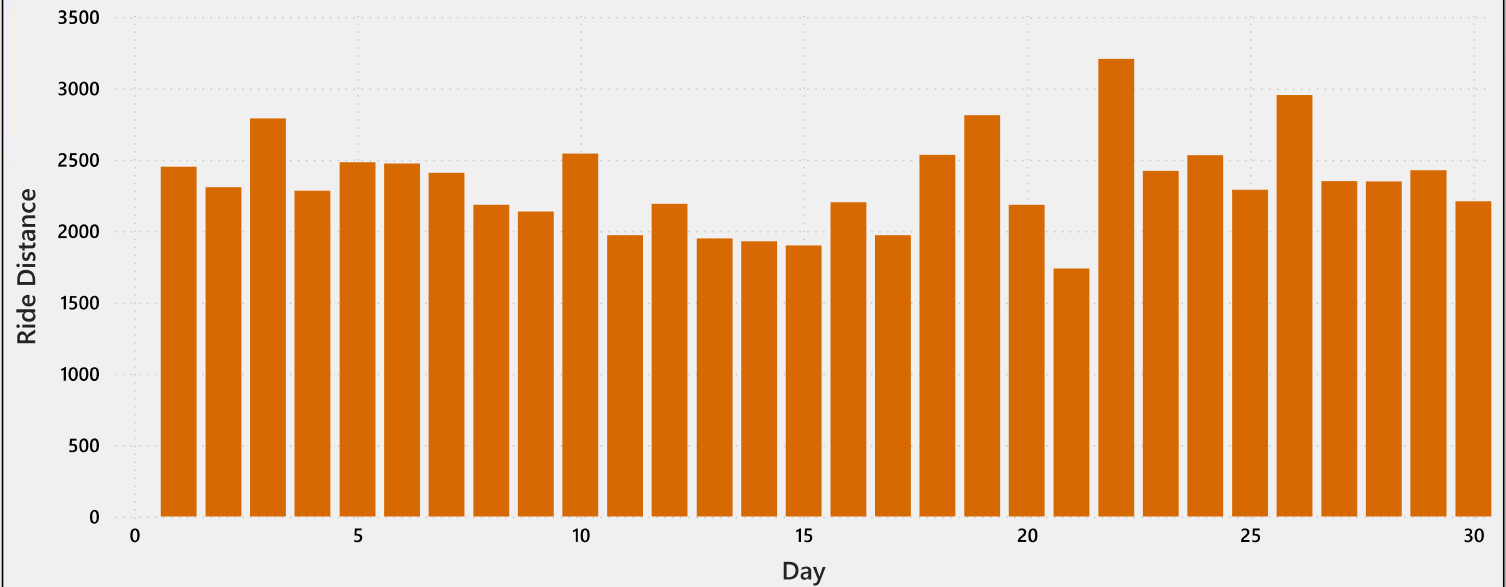
01-07-2024

30-07-2024

Top 5 Customers

Customer_ID	Sum of Booking_Value
CID159544	2998
CID308763	2989
CID389515	2985
CID667686	3120
CID970390	2989
Total	15081

Ride Distance Distribution Per Day





Overall



Vehicle Type



Revenue



Cancellation



Ratings

DATE

01-07-2024



30-07-2024



Total Bookings

4999

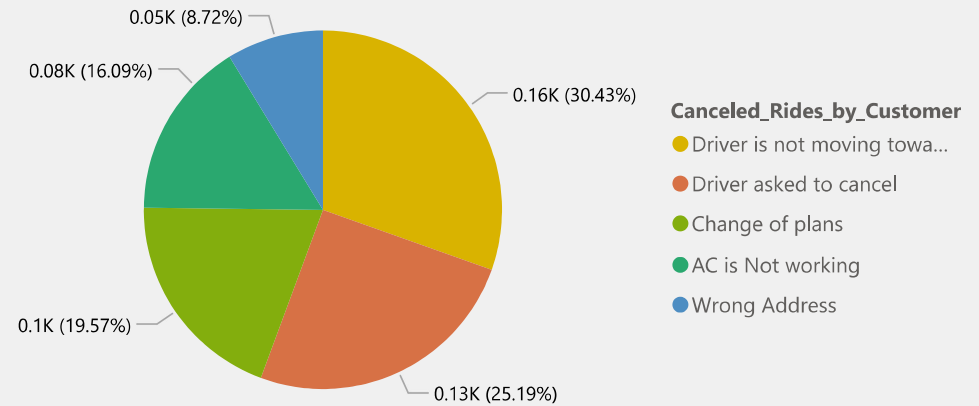
Success Booking

3121

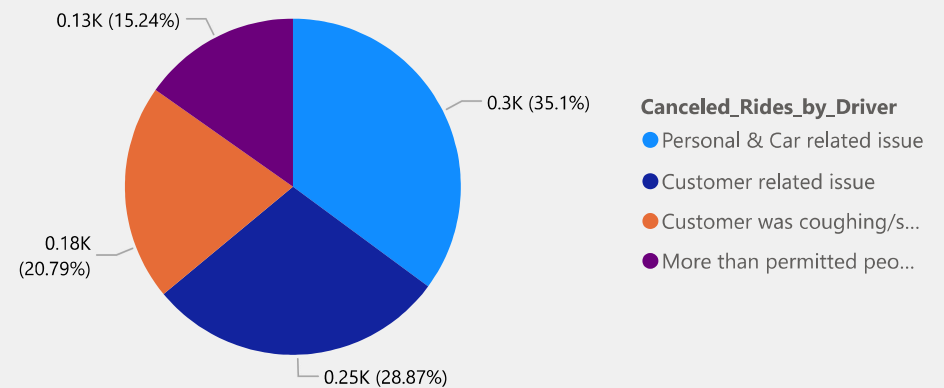
Cancelled Bookings

1382

Cancel Ride by Customers



Cancel Ride by Drivers





Overall



Vehicle Type



Revenue



Cancellation



Ratings

DATE

01-07-2024



30-07-2024



Driver Ratings

						
Prime Sedan	Prime SUV	Prime Plus	Mini	Auto	Bike	E-Bike
3.98	3.96	3.98	3.96	4.02	4.03	4.00

Customers Ratings

						
Prime Sedan	Prime SUV	Prime Plus	Mini	Auto	Bike	E-Bike
3.96	4.00	3.99	4.00	4.01	3.95	4.04