

HR DATA ANALYTICS DASHBOARD

Human Resources

Research & Develo...

Sales

Count of Employee

1470

Attrition Count

237

Count of Employee

16.12%

Average Age

37

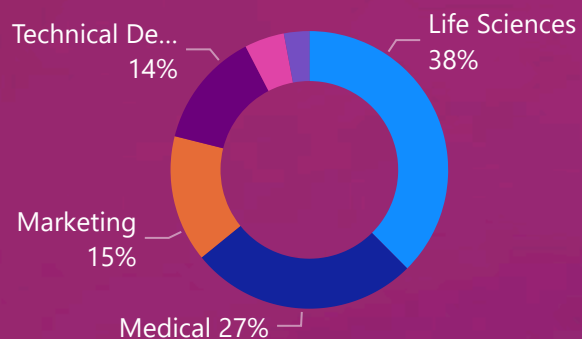
Average Income

6.5K

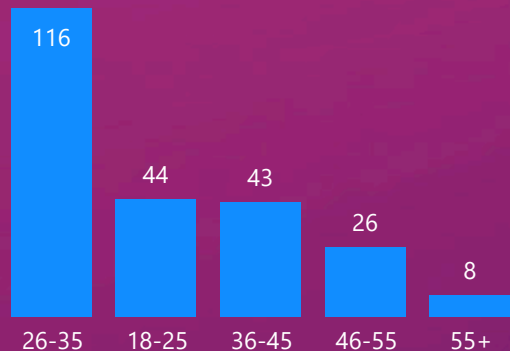
Avg. Working Years

7.0

Attrition by Education



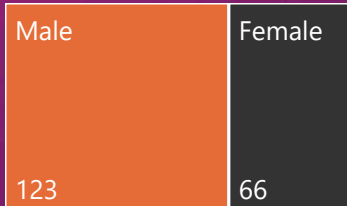
Attrition by Age



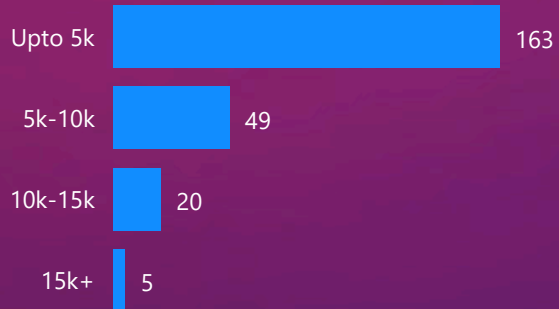
JobRole

	1	2	3	4	Total
Healthcare Representative	2	2	1	4	9
Human Resources	5	2	3	2	12
Laboratory Technician	20	8	21	13	62
Manager	1	2	1	1	5
Manufacturing Director	2	2	4	2	10
Research Director	0	1	1	0	2
Research Scientist	13	10	15	9	47
Sales Executive	16	9	18	14	57
Sales Representative	7	10	9	7	33
Total	66	46	73	52	237

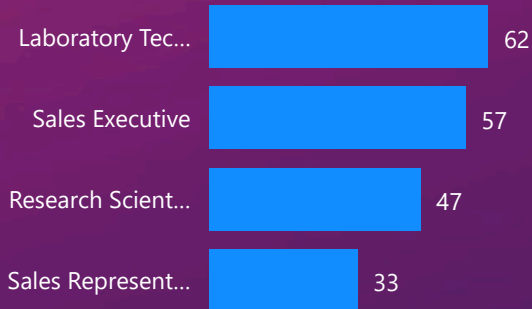
Attrition by Gender



Attrition by Salary



Attrition by Salary



Attrition by YearsAtWork

