

HR ANALYTICS EMPLOYEE RETENTION DASHBOARD

Human Resources

Research & Development

Sales

Count of employees

1470

Attrition Count

238

Attrition Rate

16.1%

Average Age

37

Average Salary

6.50K

Average Time Period

7

Attrition By years

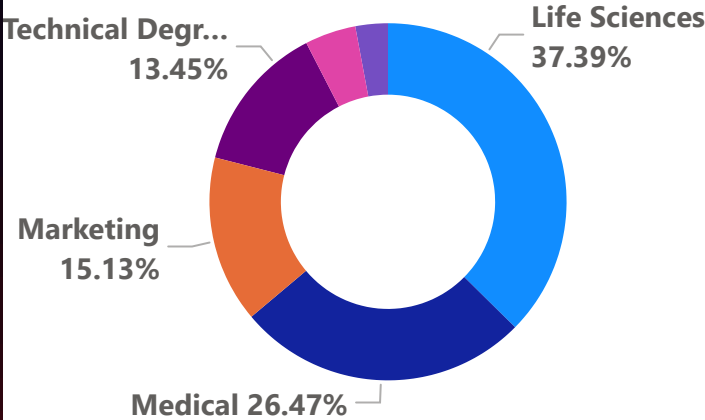
Male

144

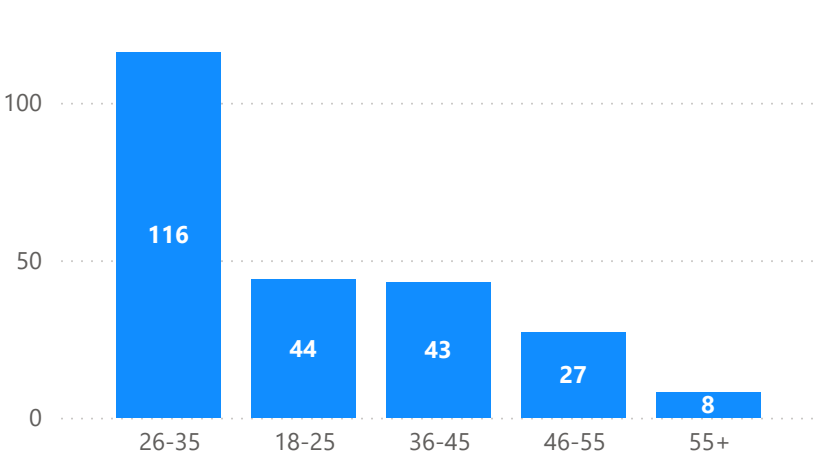
Female

80

Attrition Count by EducationField



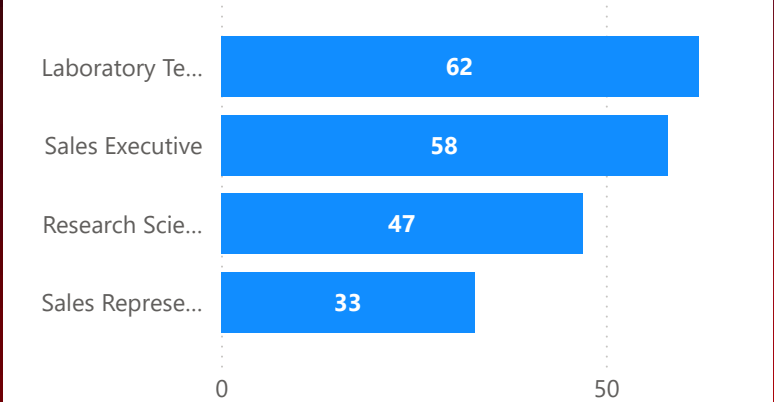
Attrition Count by AgeGroup



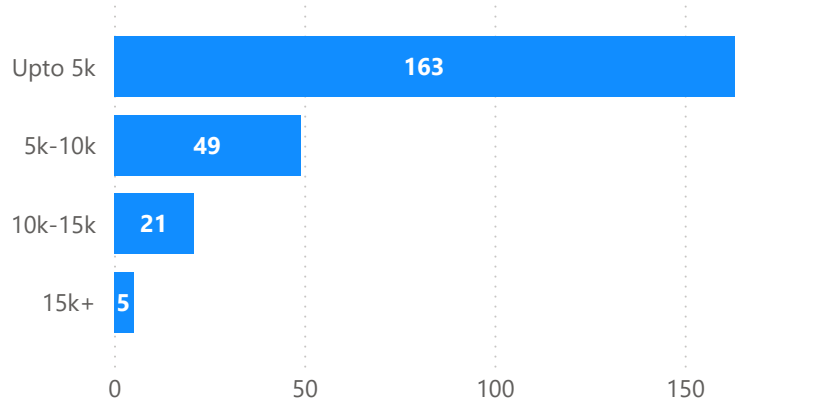
Job Satisfaction

JobRole	1	2	3	4	Total
Laboratory Technician	20	8	21	13	62
Sales Executive	17	9	18	14	58
Research Scientist	13	10	15	9	47
Sales Representative	7	10	9	7	33
Human Resources	5	2	3	2	12
Manufacturing Director	2	2	4	2	10
Healthcare Representative	2	2	1	4	9
Manager	1	2	1	1	5
Research Director	0	1	1	0	2
Total	67	46	73	52	238

Attrition Count by JobRole



Attrition Count by SalarySlab



Attrition By years

