

Credit Card Transition Report

Revenue
55M

Amount
45M

Total Intrest
8M

Transaction
Count
656K

Week_Start_Date

All

Silver

Gold

Blue

Platinum

Q2

Q1

Q3

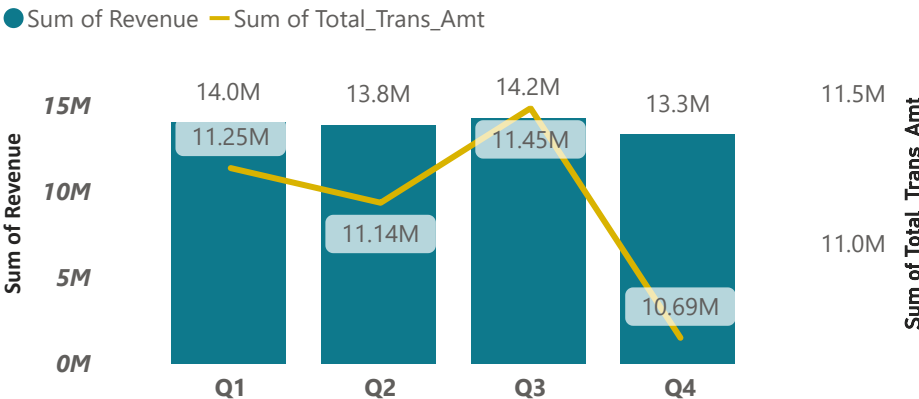
Q4

F

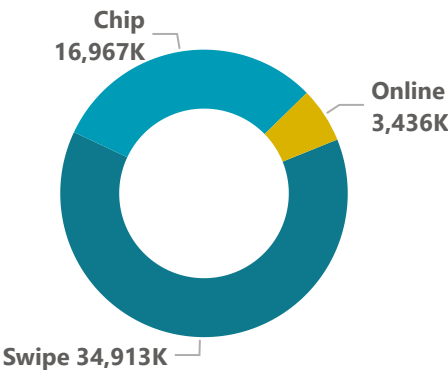
M

Card_Category	Sum of Revenue	Sum of Total_Trans_Amt	Sum of Interest_Earned
Blue	4,61,39,398	3,69,57,875	64,95,888
Silver	55,86,332	45,86,746	8,12,081
Gold	24,54,072	20,24,078	3,73,784
Platinum	11,35,608	9,53,314	1,61,629
Total	5,53,15,410	4,45,22,013	78,43,382

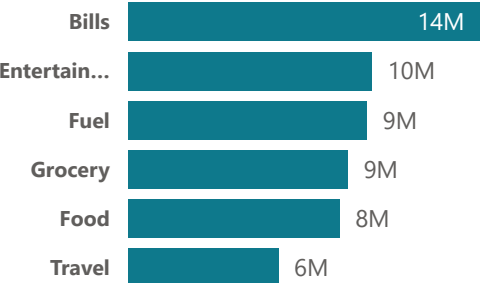
QTR Revenue and Total Transaction Count



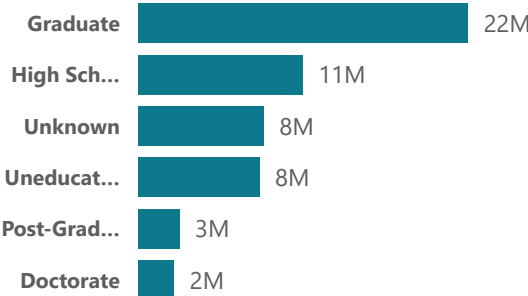
Revenue by chip use



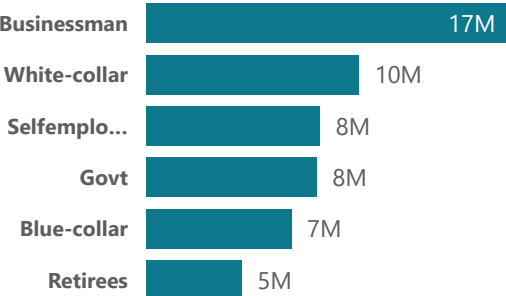
Revenue by Expenditure Type



Revenue by Education Type



Revenue by Profession Type



Revenue by Age Group

