

Credit Card Customer Report

Q4

Q3

Q2

Q1

Week_Start_Date

All

Revenue

55M

Total Interest

7.8M

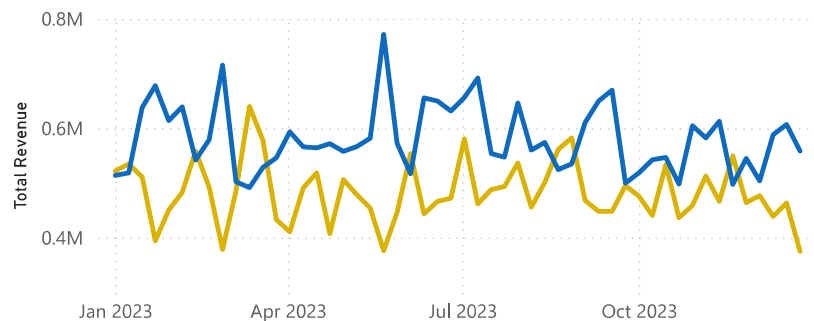
Income

576M

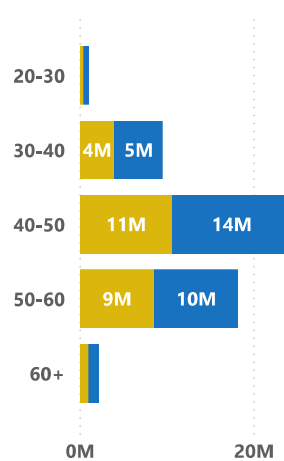
Count

3.19

Total Revenue by Year, Month, Day and Gender



Revenue by Age Group



M

30M

F

25M

Silver

Blue

Gold

Platinum

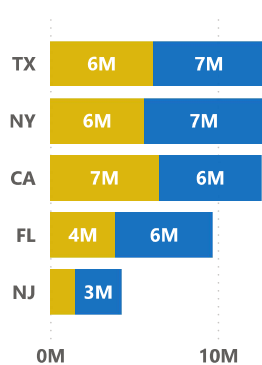
Swipe

Online

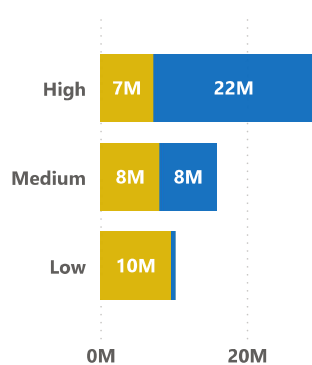
Chip

Customer_Job	Total Revenue	Sum of Income	Interest Earned
Blue-collar	6,904,307.00	72262158	952829
Businessman	17,387,850.00	186959919	2539408
Govt	8,111,727.00	88773989	1160042
Retirees	4,535,195.00	48675030	630370
Selfemployed	8,261,781.00	75313288	1119765
White-collar	10,114,685.00	103930055	1441103
Total	55,315,545.00	575914439	7843517

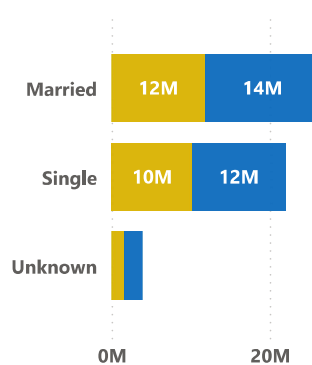
Top 5 States



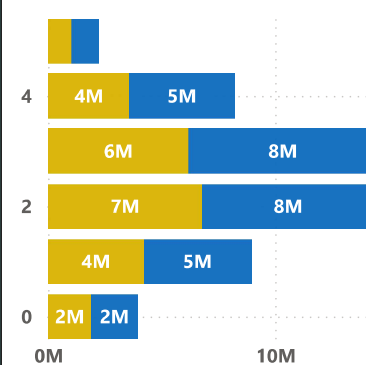
Revenue by Income Group



Revenue by Marital Status



Revenue by Dependent



Revenue by Education

