

# blinkit

India's Last Minute App

## FILTER PANEL

Outlet Location Type

All

Outlet Size

All

Item Type

All

\$1.2M

Total Sales



141

AVG SALES



8523

NO OF ITEMS



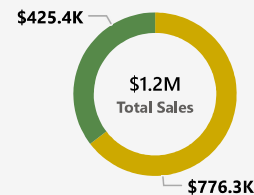
3.9

AVG RATING



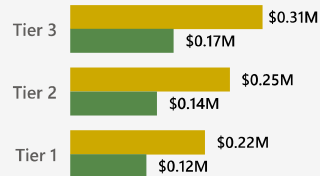
### FAT CONTENT

Low Fat Regular

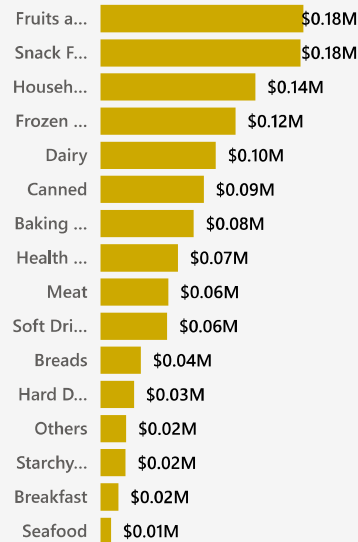


### FAT BY OUTLET

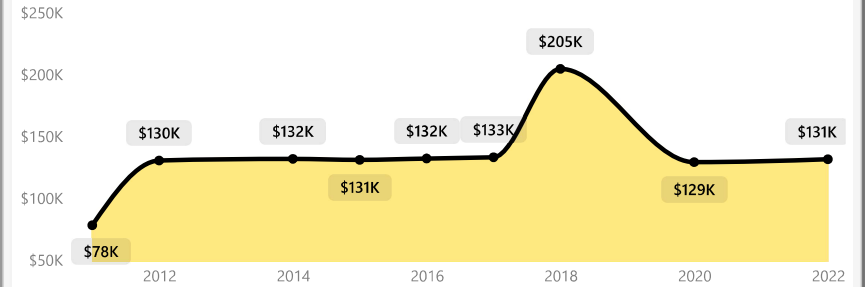
Low Fat Regular



### ITEM TYPE

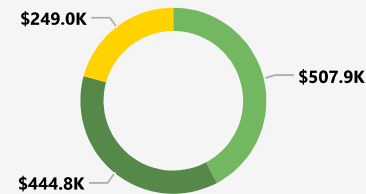


### OUTLET ESTABLISHMENT

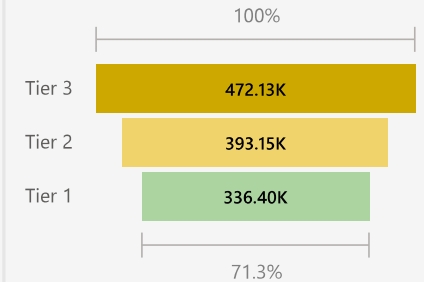


### OUTLET SIZE

Medium Small High



### OUTLET LOCATION



### OUTLET TYPE

Outlet Type	Total Sales	No Of Items	Avg Sales	Avg Rating	Item Visibility
Grocery Store	\$151.9K	1083	140	4	0.10
Supermarket Type1	\$787.5K	5577	141	4	0.06
Supermarket Type2	\$131.5K	928	142	4	0.06
Supermarket Type3	\$130.7K	935	140	4	0.06