

Credit Card Transaction Report

delinquent_acc	%GT Count of delinquent_acc
0	93.93%
1	6.07%
Total	100.00%



week_start_date

All

Q4

Q3

Q2

Q1

Quick measure

Revenue

111M

Total Intrest

89M

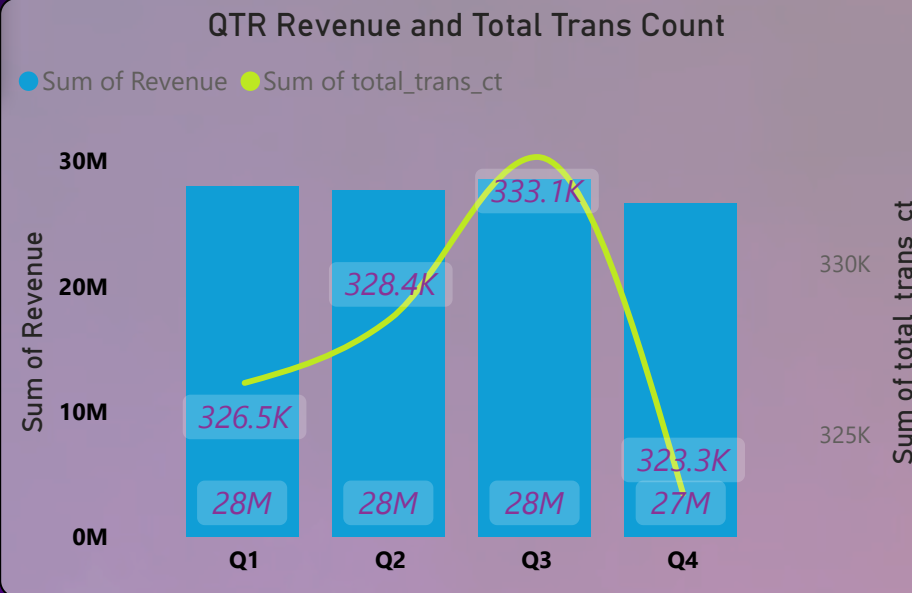
Amount

16M

Count

1M

card_category	Sum of Revenue	Sum of total_trans_amt	Sum of interest_earned
Platinum	2271216	1906628	323258
Gold	4908144	4048156	747568
Silver	11172665	9173492	1624163
Blue	92278795	73915750	12991775
Total	110630820	89044026	15686764



Med

Silver

Low

Blue

High


Gold

Platinum

Revenue by Expenditure type



Revenue by Expenditure type



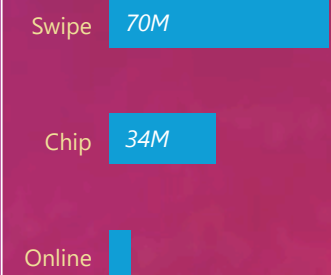
Sum of Revenue by customer_job



Revenue by Card Category



Revenue by Expenditure type



Credit Card Customer Report

Revenue

111M

Total Intrest

89M

Income

576M

CSatisScore

3.19

customer_job	Sum of income	Sum of Revenue	Sum of interest_earned
Blue-collar	72262158	13808557	1905601
Businessman	186959919	34775665	5078781
Govt	88773989	16223403	2320033
Retirees	48675030	9070368	1260718
Selfemployeed	75313288	16523516	2239484
White-collar	103930055	20229312	2882148
Total	575914439	110630820	15686764

M

60M

F

50M

week_start_date

All

Q4

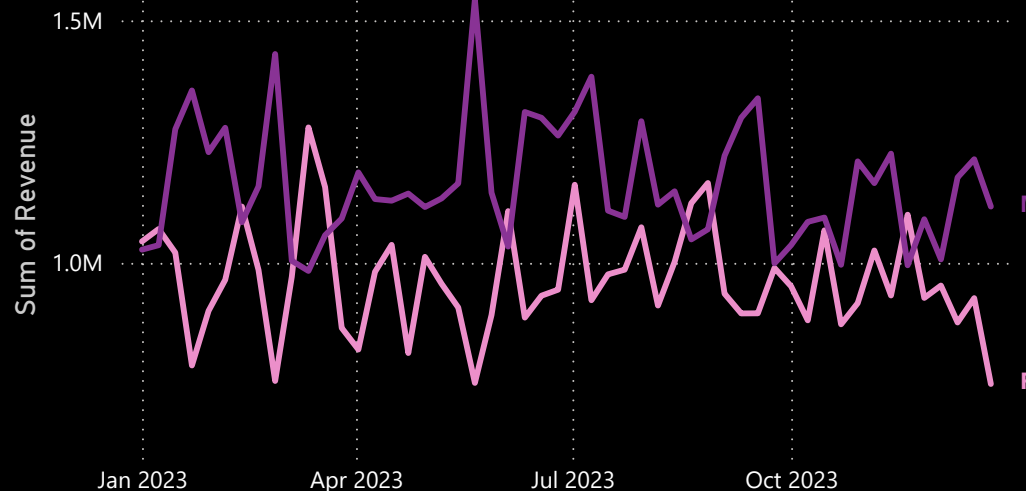
Q3

Q2

Q1

Quick measure

Revenue by Week



Swipe

Online

Chip


Revenue by States




Revenue by Marital Status



Revenue by Dependent Count



Revenue by Education Level



Revenue by Income Group



Revenue by Age Group

