



HR ANALYTICS DASHBOARD

Department

Human Resources

Research & Development

Sales

count of employee

1470

Attrition

237

Attrition rate

16.1%

Avg age

37

Avg salary

6.5K

Avg year

7.0

Attrition by gender

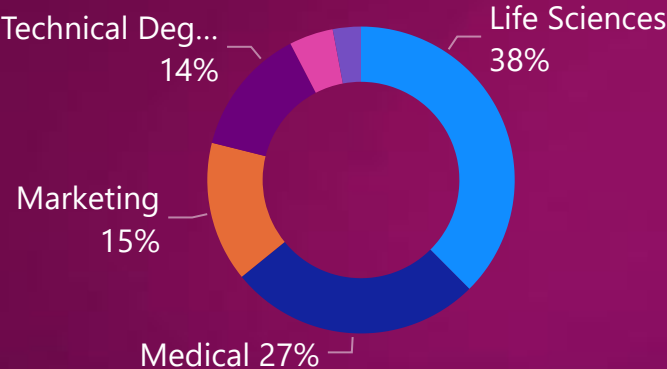
Male

Female

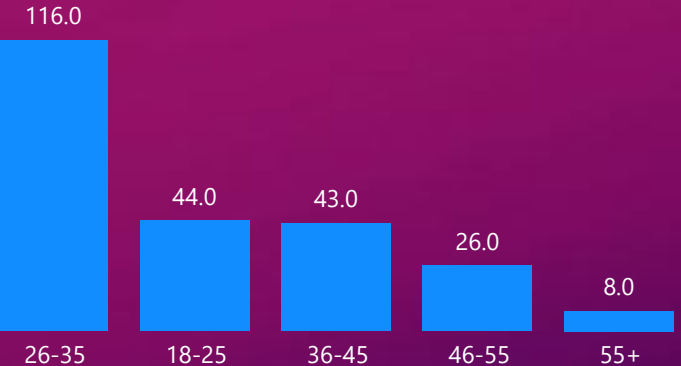
143.0

80.0

Attrition by education



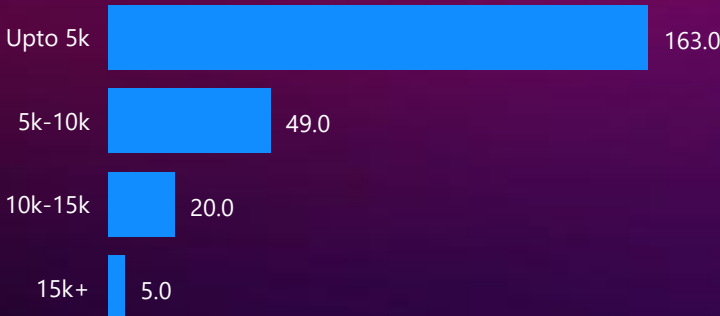
Attrition by age



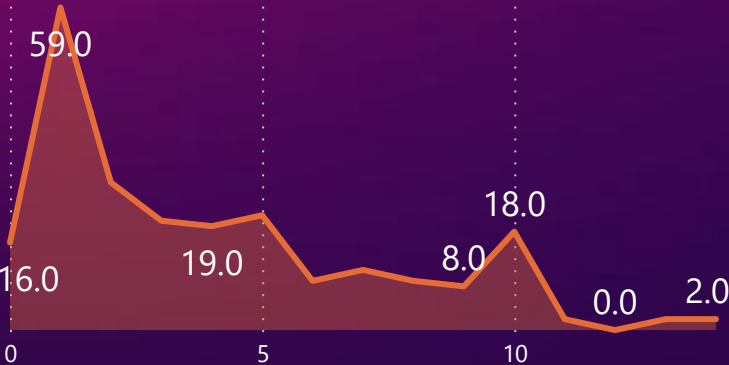
JobRole

| | 1 | 2 | 3 | 4 | Total |
|---------------------------|----|----|----|----|-------|
| Healthcare Representative | 2 | 2 | 1 | 4 | 9 |
| Human Resources | 5 | 2 | 3 | 2 | 12 |
| Laboratory Technician | 20 | 8 | 21 | 13 | 62 |
| Manager | 1 | 2 | 1 | 1 | 5 |
| Manufacturing Director | 2 | 2 | 4 | 2 | 10 |
| Research Director | 0 | 1 | 1 | 0 | 2 |
| Research Scientist | 13 | 10 | 15 | 9 | 47 |
| Sales Executive | 16 | 9 | 18 | 14 | 57 |
| Sales Representative | 7 | 10 | 9 | 7 | 33 |
| Total | 66 | 46 | 73 | 52 | 237 |

Attrition by salary



Attrition by year



Attrition by job role

