

CAR SALES DASHBOARD



Filters

Body Style  
All

Dealer\_Name  
All

Transmission  
All

Engine  
All

YTD Total Sales

\$70.8M23.59%

\$371.2M

MTD Total Sales :\$54.28M

YTD Avg Price

(\$0.22K)-0.79%

\$28.0K

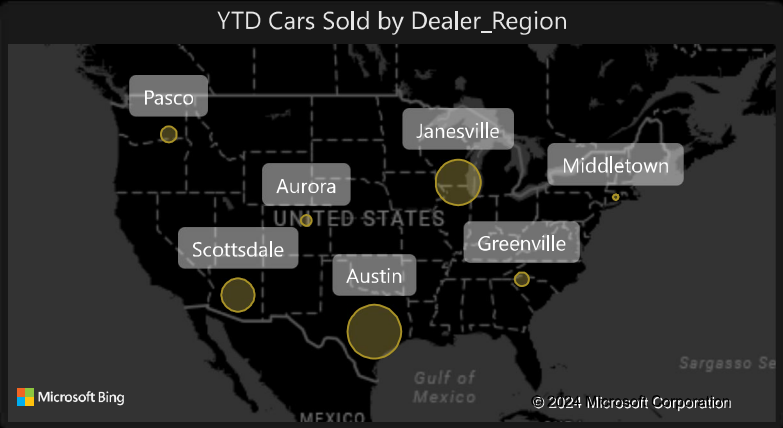
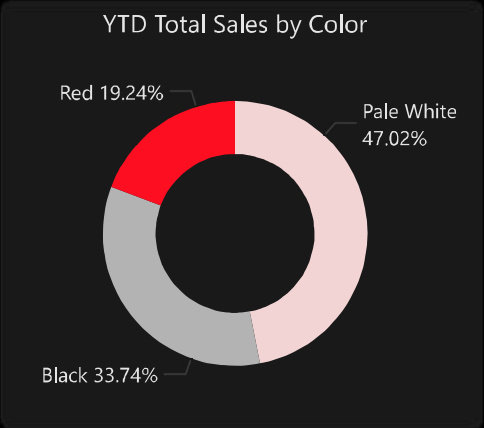
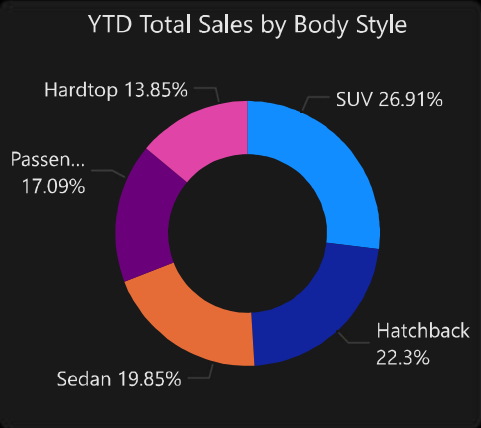
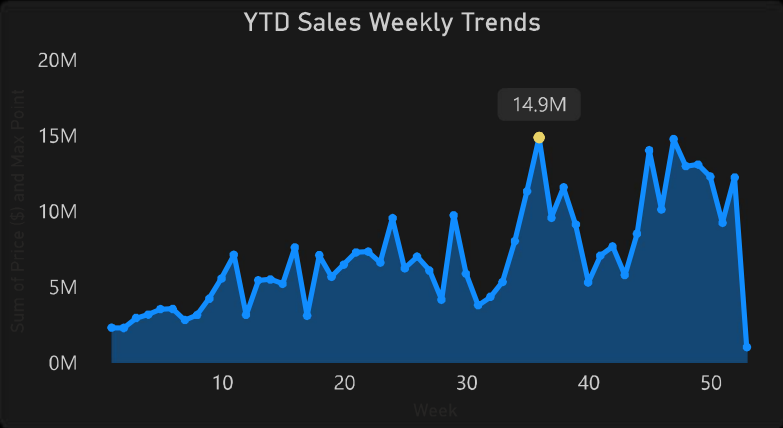
MTD Avg Price :\$28.26K

YTD Cars Sold

2.62K19.73%

13.3K

MTD Cars Sold : \$1.92K



Company Wise Sales Trends					
Company	YTD Avg Price	YTD Cars Sold	YTD Total Sales	%GT YTD Total Sales	
Acura	\$24.9K	376.0	\$9.3M		2.52%
Audi	\$22.2K	259.0	\$5.8M		1.55%
BMW	\$25.7K	445.0	\$11.4M		3.08%
Buick	\$32.2K	243.0	\$7.8M		2.11%
Cadillac	\$42.2K	363.0	\$15.3M		4.13%
Chevrolet	\$26.0K	1043.0	\$27.1M		7.30%
Chrysler	\$25.9K	618.0	\$16.0M		4.31%
Dodge	\$26.4K	949.0	\$25.0M		6.74%
Ford	\$28.7K	886.0	\$25.4M		6.85%
Honda	\$27.6K	392.0	\$10.8M		2.91%