

Default
Phone
Device Preview

Size
Automatic

Sheets

- Geographic Map
- Webpage
- Year & Categor...
- Growth
- Growth Indicator
- Trend Line
- Sheet 7

Objects

- Horizontal
- Vertical
- Text
- Image
- Web Page
- Data Story
- Blank
- Navigation
- Download
- Extension
- Ask Data
- Workflow

Tiled Floating

Show dashboard title



COMPARATIVE STUDY OF COUNTRIES

Year & Category Selection



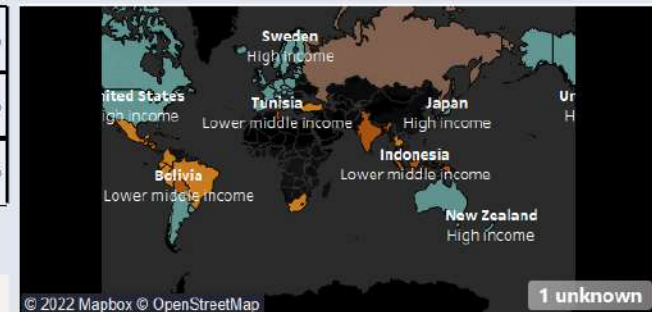
Penetration Growth

Avg. Category (CY)	4.68%
Avg. Category (PY)	4.79%
Growth	24.56%

Growth Indicator



Geographic Map



Income

- (All)
- Null
- High income

Category Selection

Penetration

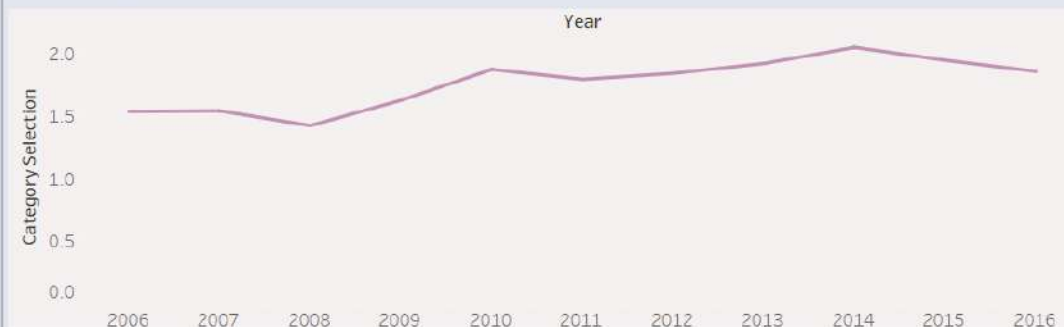
Select Year

2010

Year Selection

2006 2016

Trend Line



WIKIPEDIA The Free Encyclopedia

Not logged in Talk Contributions Create account Log in

Article Talk Read More Search Wiki

Argentina

From Wikipedia, the free encyclopedia

Coordinates: 34°S 64°W

For other uses, see [Argentina \(disambiguation\)](#).
"The Argentine" redirects here. For other uses, see [Argentine \(disambiguation\)](#).
"República Argentina" redirects here. For the metro station, see [República Argentina \(Madrid Metro\)](#).

Data Analytics

Data - July 2018 (Global Fi...
Insurance Indicators (Mul...

Search

Tables

- Country
- Country Code
- Year
- Measure Names
- Category (CY)
- Category Selection
- Category (PY)
- Density > Life
- Density > Non-Life
- Density > Total
- Direct total gross premi...
- Growth
- Growth Color
- Growth Indicator
- Life insurance share
- Market share > Life
- Market share > Non-Life
- Market share > Total
- Market share of "branch...
- Market share of "branch...
- Market share of "foreign...
- Market share of "foreign...
- Penetration > Life

Parameters

- Category Selection
- Select Year

Pages

Columns Longitude (generate..

Rows Latitude (generated)

Filters Income

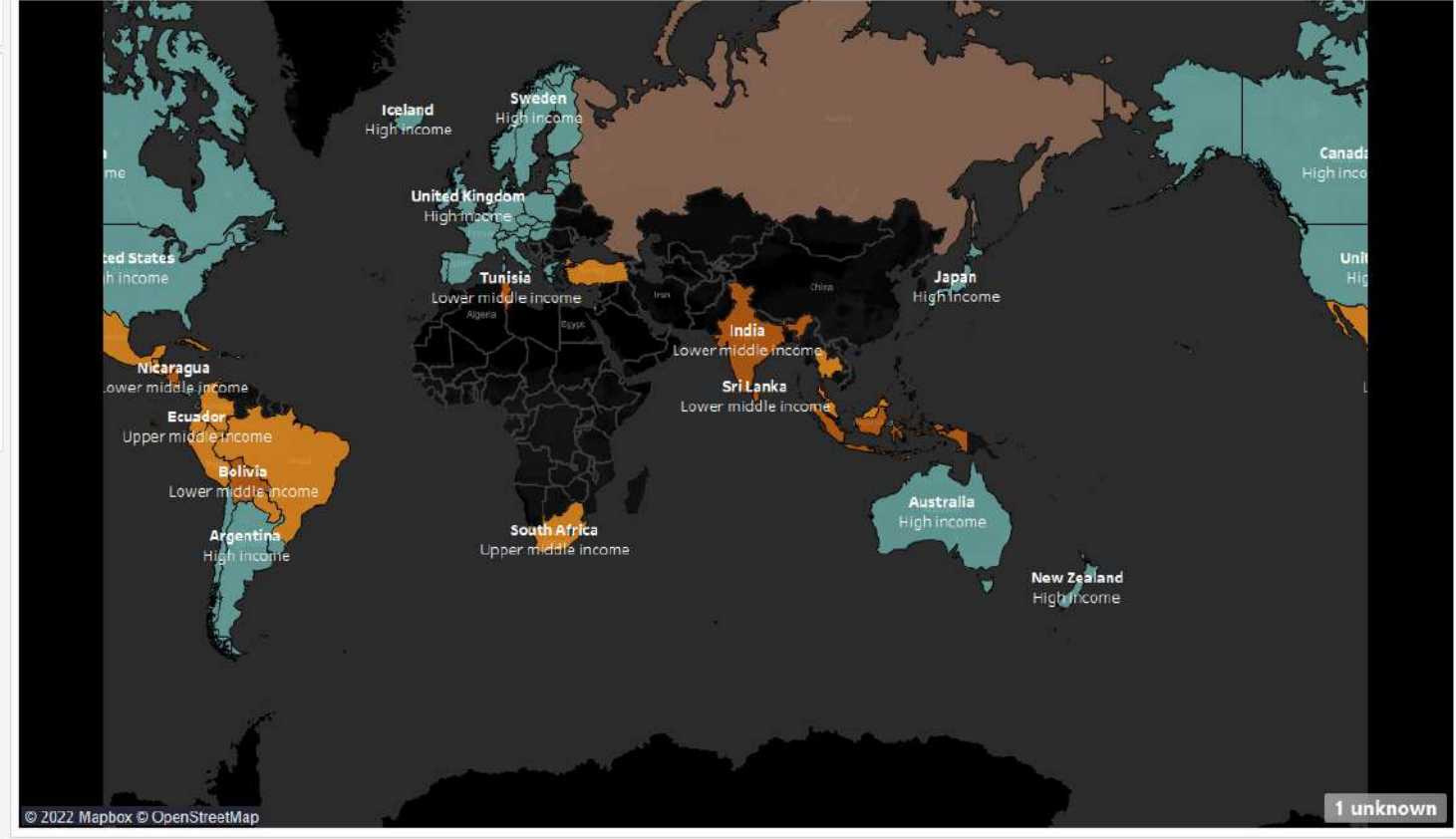
Marks Map

Color Size Label

Detail Tooltip

Income
Country
Income
Country

Geographic Map



Data Analytics

Data - July 2018 (Global Fi...
Insurance Indicators (Mul...

Search

Tables

- Country
- Country Code
- Year
- Measure Names
- Category (CY)
- Category Selection
- Category (PY)
- Density > Life
- Density > Non-Life
- Density > Total
- Direct total gross premi...
- Growth
- Growth Color
- Growth Indicator
- Life insurance share
- Market share > Life
- Market share > Non-Life
- Market share > Total
- Market share of "branch...
- Market share of "branch...
- Market share of "foreign...
- Market share of "foreign...
- Penetration > Life

Parameters

- Category Selection
- Select Year

Pages

Columns

Rows

Filters

Year Selection

Marks

Map

Color Size Label

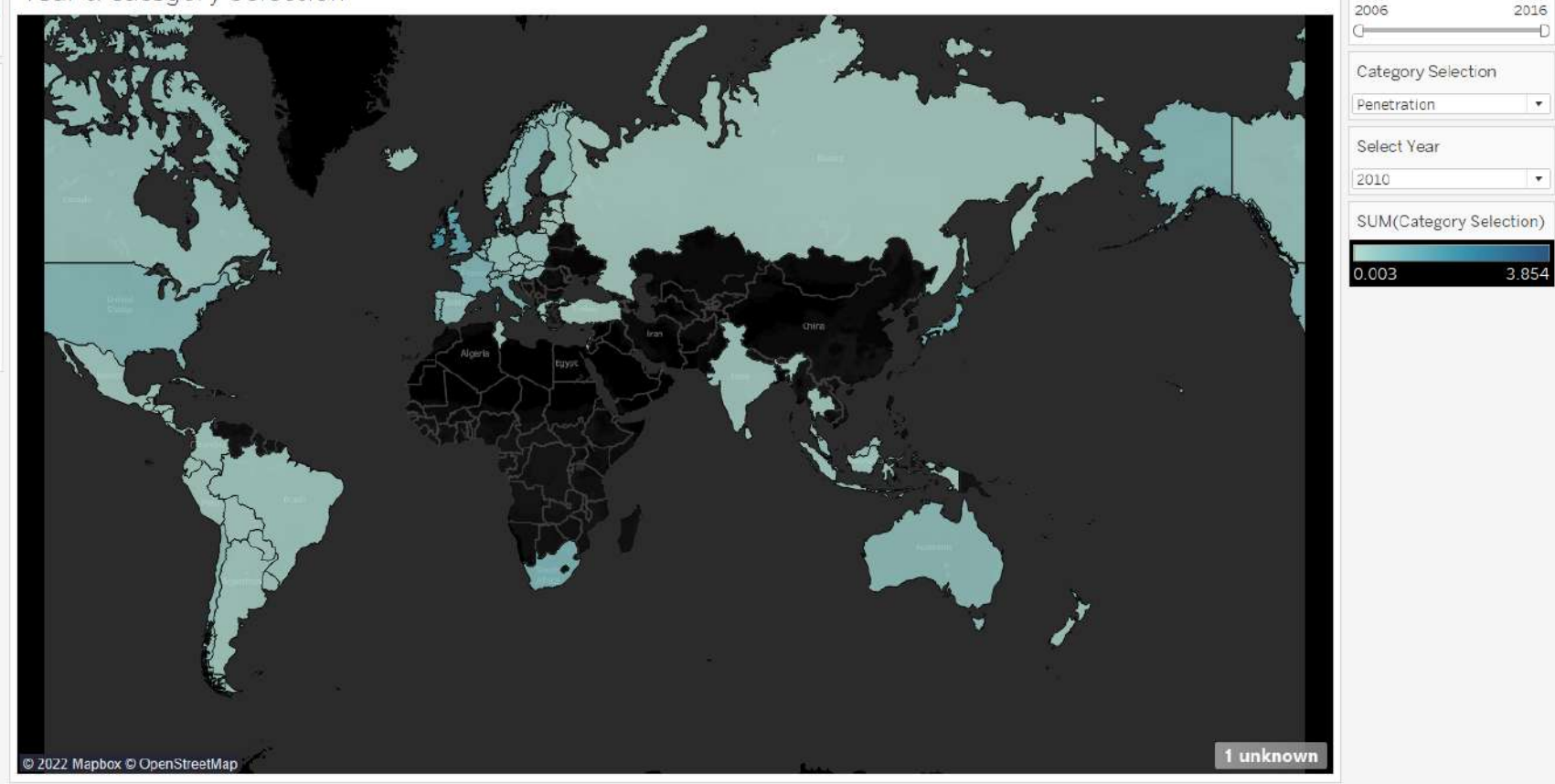
Detail Tooltip

SUM(Category ..
Country

Columns Longitude (generate..

Rows Latitude (generated)

Year & Category Selection



Year Selection

2006 2016

Category Selection

Penetration

Select Year

2010

SUM(Category Selection)

0.003 3.854



Data Analytics

Data - July 2018 (Global Fi...
Insurance Indicators (Mul...

Search

Tables

- Country
- Country Code
- Year
- Measure Names
- Category (CY)
- Category Selection
- Category (PY)
- Density > Life
- Density > Non-Life
- Density > Total
- Direct total gross premi...
- Growth
- Growth Color
- Growth Indicator
- Life insurance share
- Market share > Life
- Market share > Non-Life
- Market share > Total
- Market share of "branch...
- Market share of "branch...
- Market share of "foreign...
- Market share of "foreign...
- Penetration > Life

Parameters

- Category Selection
- Select Year

Pages

Columns

Rows

Filters

Marks

Line

Color Size Label

Detail Tooltip Path

Columns YEAR(Year)

Rows SUM(Category Sele..

Trend Line



Category Selection
Penetration