

BANK LOAN REPORT | SUMMARY

- Summary
- Overview
- Details

State

All

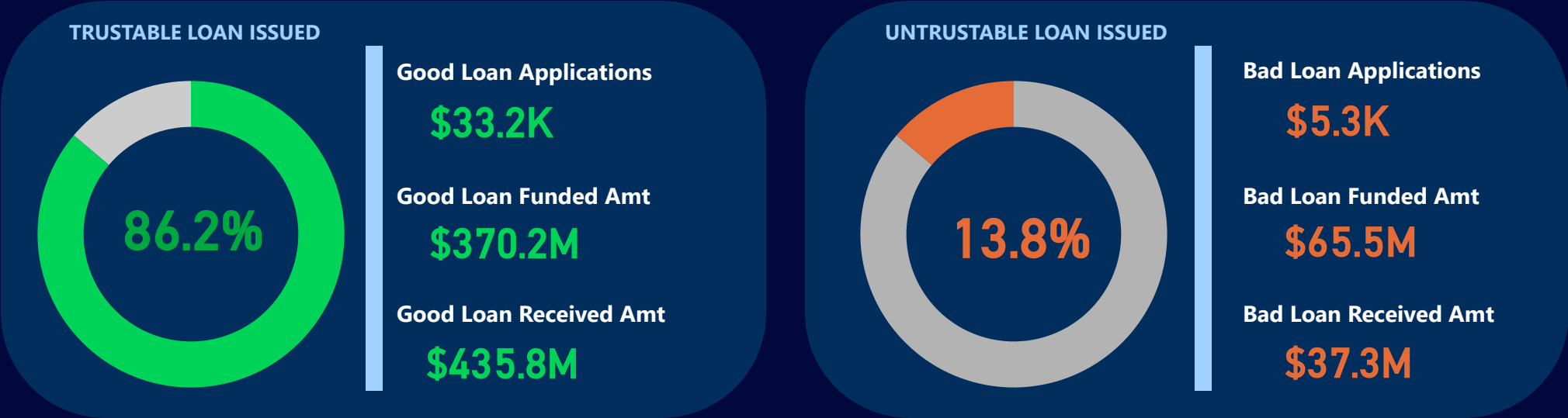
Grade

All

Purpos

All

Total Loan Applications		Total Funded Amount		Total Received Amount		Average Interest Rate		Avg DTI	
38.6K		\$435.8M		\$473.1M		12.0%		13.3%	
MTD	MoM	MTD	MoM	MTD	MoM	MTD	MoM	MTD	MoM
4.3K	6.9%	\$54M	13.0%	\$58.1M	15.8%	12.4%	3.5%	13.7%	2.7%



LOAN STATUS

loan_status	Total Loan applications	total FUNDED AMOUNT	Total Amount Recieved	MTD Funded Amt	MTD Received Amt	AVG Interest Rate	AVG DTI
Fully Paid	32145	\$351,358,350	\$411,586,256	\$41,302,025	\$47,815,851	11.64%	13.17%
Charged Off	5333	\$65,532,225	\$37,284,763	\$8,732,775	\$5,324,211	13.88%	14.00%
Current	1098	\$18,866,500	\$24,199,914	\$3,946,625	\$4,934,318	15.10%	14.72%
Total	38576	\$435,757,075	\$473,070,933	\$53,981,425	\$58,074,380	12.05%	13.33%

BANK LOAN REPORT | OVERVIEW

Summary

Overview

Details

Select Measure

Total Loan applica... ▾

State

All ▾

Grade

All ▾

Good and Bad Loan

All ▾

Total Loan Applications

38.6K

MTD

4.3K

MoM

6.9%

Total Funded Amount

\$435.8M

MTD

\$54M

MoM

13.0%

Total Received Amount

\$473.1M

MTD

\$58.1M

MoM

15.8%

Average Interest Rate

12.0%

MTD

12.4%

MoM

3.5%

Avg DTI

13.3%

MTD

13.7%

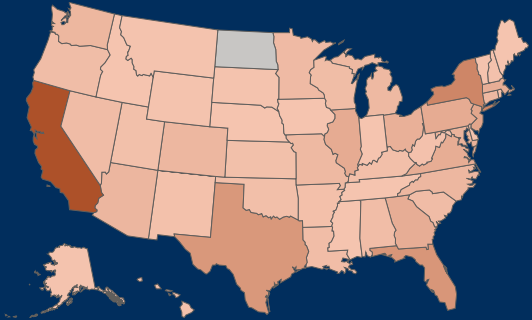
MoM

2.7%

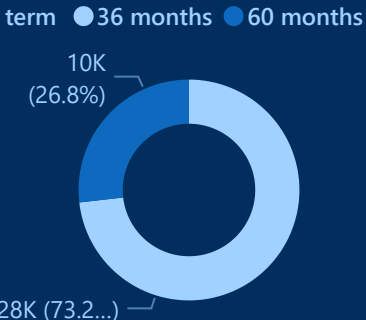
Total Loan applications by Month



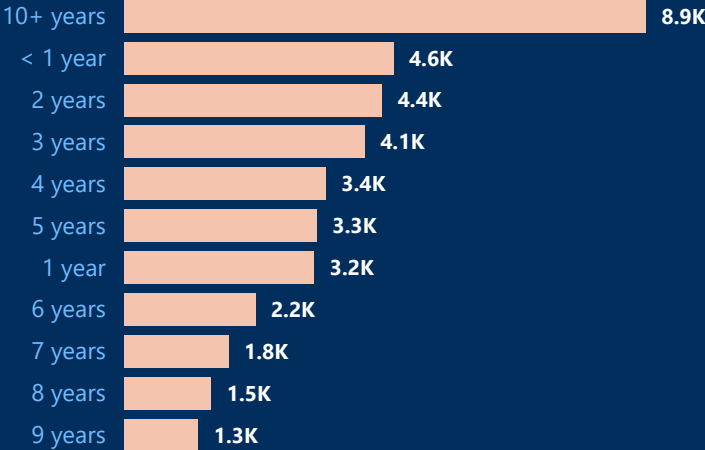
Total Loan applications by State



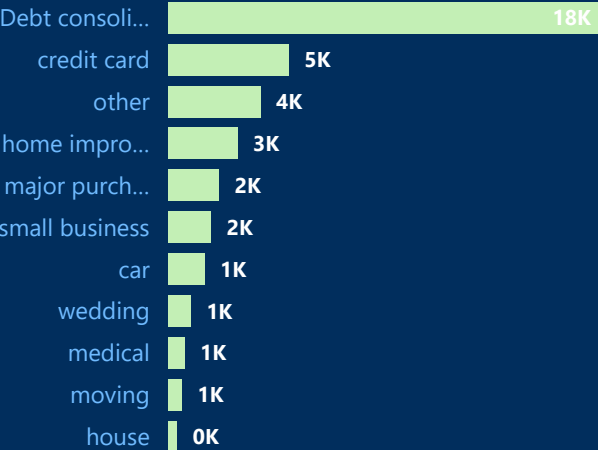
Total Loan applications by term



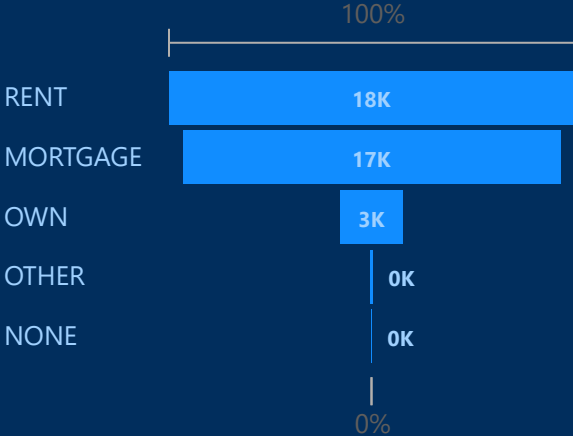
Total Loan applications by emp_length



Total Loan applications by purpose



Total Loan applications by Home Ownership



BANK LOAN REPORT | Details

Summary

Overview

Details

Select Measure

Total Loan applica... ▾

State

All ▾

Grade

All ▾

Good and Bad Loan

Total Loan Applications ▮

38.6K

MTD

4.3K

MoM

6.9%

Total Funded Amount ▮

\$435.8M

MTD

\$54M

MoM

13.0%

Total Received Amount ▮

\$473.1M

MTD

\$58.1M

MoM

15.8%

Average Interest Rate ▮

12.0%

MTD

12.4%

MoM

3.5%

Total Loan Applications ▮

1

MTD

13.7%

id	purpose	home_ownership	grade	issue_date	Total Funded amt	Sum of int_rate	Sum of installment	Total
989285	Debt consolidation	RENT	G	Monday, October 11, 2021	\$35,000	0.23	981.45	
812976	Debt consolidation	MORTGAGE	G	Wednesday, August 11, 2021	\$35,000	0.22	976.24	
972576	credit card	MORTGAGE	F	Monday, October 11, 2021	\$35,000	0.22	973.64	
874599	Debt consolidation	MORTGAGE	G	Saturday, September 11, 2021	\$35,000	0.23	983.66	
768930	small business	MORTGAGE	F	Friday, June 11, 2021	\$35,000	0.21	946.68	
674448	Debt consolidation	MORTGAGE	G	Thursday, February 11, 2021	\$35,000	0.20	936.66	
914211	Debt consolidation	MORTGAGE	F	Monday, October 11, 2021	\$35,000	0.21	944.71	
772157	small business	RENT	G	Friday, June 11, 2021	\$35,000	0.22	968.86	
1057770	Debt consolidation	MORTGAGE	E	Saturday, December 11, 2021	\$35,000	0.20	933.14	
833224	Debt consolidation	MORTGAGE	F	Wednesday, August 11, 2021	\$35,000	0.21	939.41	
698163	home improvement	MORTGAGE	G	Thursday, March 11, 2021	\$35,000	0.20	936.66	
762870	Debt consolidation	OWN	E	Tuesday, May 11, 2021	\$35,000	0.19	913.52	
768153	home improvement	MORTGAGE	F	Friday, June 11, 2021	\$35,000	0.21	939.41	
1057239	Debt consolidation	RENT	E	Saturday, December 11, 2021	\$35,000	0.19	916.03	
1034299	credit card	MORTGAGE	E	Saturday, December 11, 2021	\$35,000	0.19	916.03	
1008529	Debt consolidation	MORTGAGE	E	Thursday, November 11, 2021	\$35,000	0.20	933.14	