

HR ANALYSIS DASHBOARD

Human Resources

Research & Development

Sales

Count Of Employee

1413

Attrition

229

Attrition Rate

16.2%

Avg Age

37

Avg Salary

6.5K

Avg Years

7

GENDER RATIO

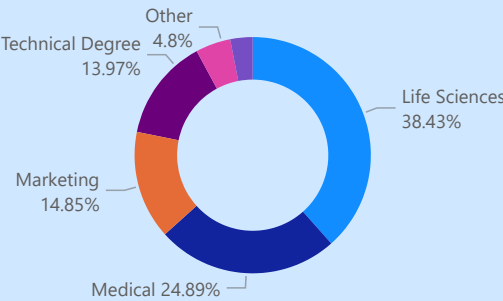
Male

145

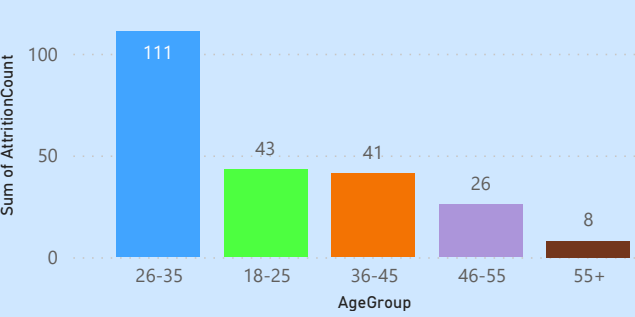
Female

84

Attrition By Education



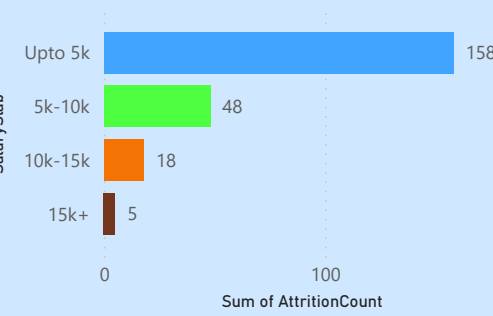
ATTRITION BY AGE GROUP



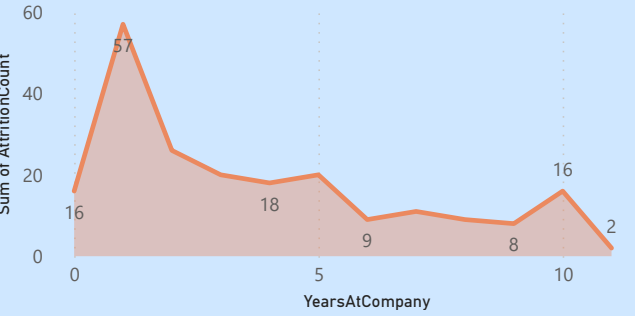
JobRole

	1	2	3	4	Total
Healthcare Representative	2	2	1	4	9
Human Resources	5	2	3	2	12
Laboratory Technician	18	8	21	13	60
Manager	1	2	1	1	5
Manufacturing Director	2	2	3	2	9
Research Director	0	1	1	0	2
Research Scientist	11	10	14	9	44
Sales Executive	16	9	18	12	55
Sales Representative	7	10	9	7	33
Total	62	46	71	50	229

ATTRITION BY SALARYSLAB



YEARS SPENT AT COMPANY



ATTRITION BY JOB ROLE

