

Credit Card Transaction Report

Revenue

57M

Total Interest

8M

Transaction
Amount

46M

Transaction
Count

667K

Card Category	Sum of Revenue	Sum of Total Transaction	Sum of Interest Earned
Blue	47188612	37840749	6614173
Gold	2533682	2091362	384755
Platinum	1135608	953314	161629
Silver	5659109	4647596	821923
Total	56517011	45533021	7982480

Q4

Q3

Q2

Q1

Week Dates

All

Gold

Silver

Blue

Platinum

F

M

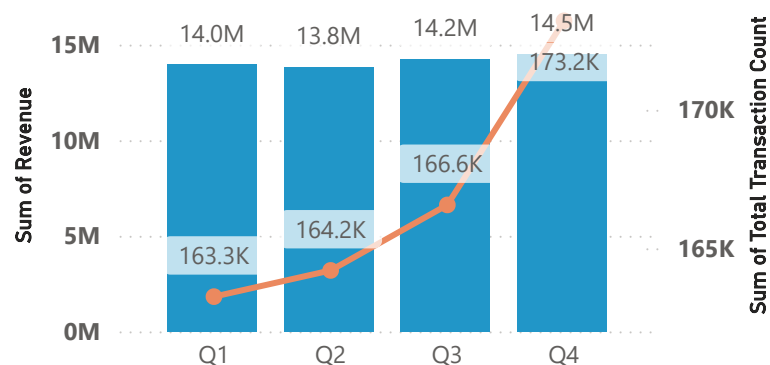
Low

Med

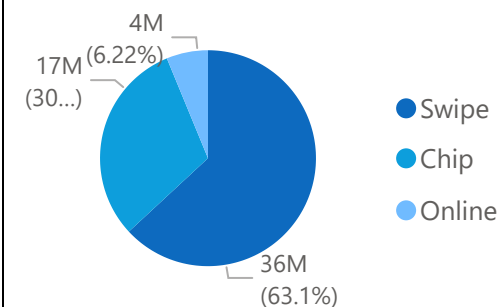
High

Qtr Revenue and Transaction Count

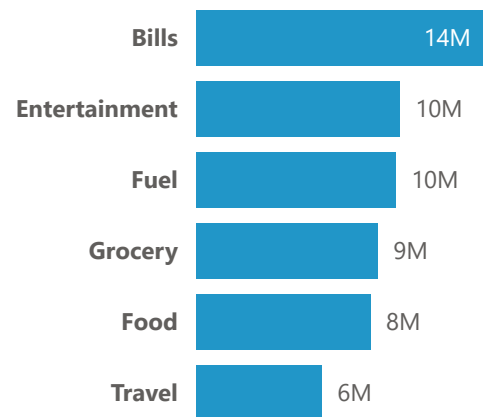
Sum of Revenue Sum of Total Transaction Count



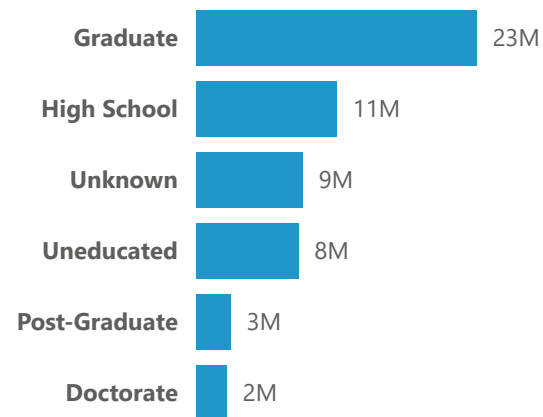
Revenue by Use Chip



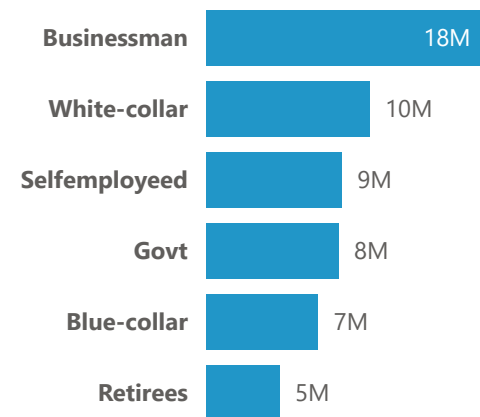
Revenue by Expenditure Type



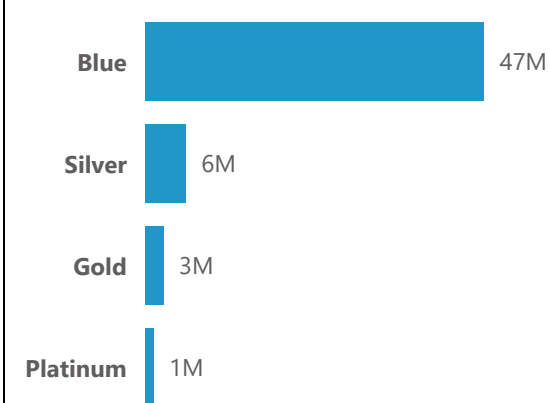
Revenue by Education Level



Revenue by Customer Job



Revenue by Card Category



Credit Card Customer Report

Revenue

57M

Total
Interest

8M

Income

588M

CSS

3.19

Customer Job	Sum of Revenue	Sum of Interest Earned	Sum of income
Blue-collar	7040606	967751	73516911
Businessman	17697472	2584604	190350431
Govt	8335534	1182231	90834727
Retirees	4617448	641692	49619308
Selfemployed	8542826	1141510	77659931
White-collar	10283124	1464691	105618475
Total	56517011	7982480	587599783



Week Dates

All

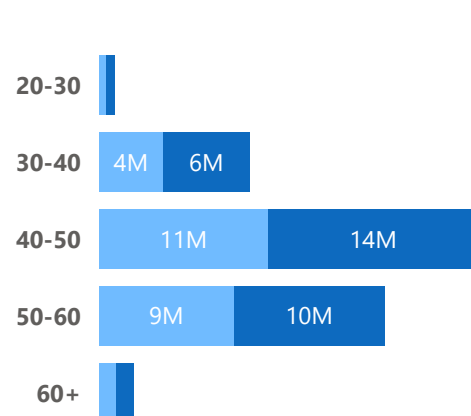
Gold Silver Blue Platinum

M
31M

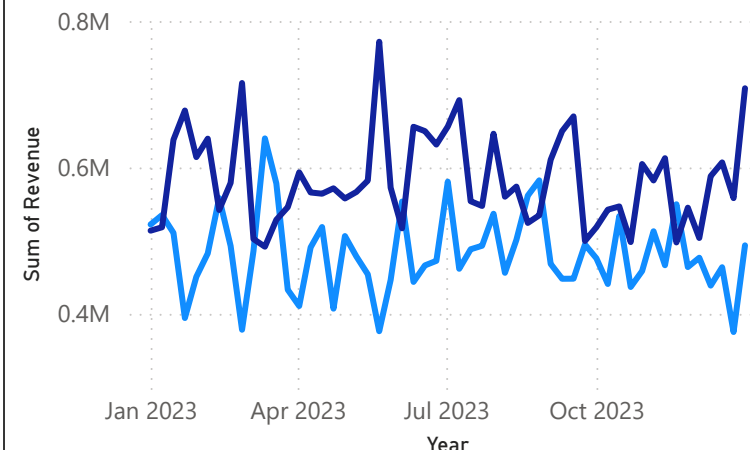
F
26M

Swipe Online Chip

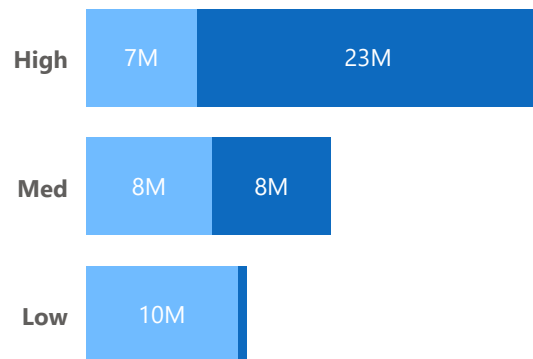
Revenue by Age Group



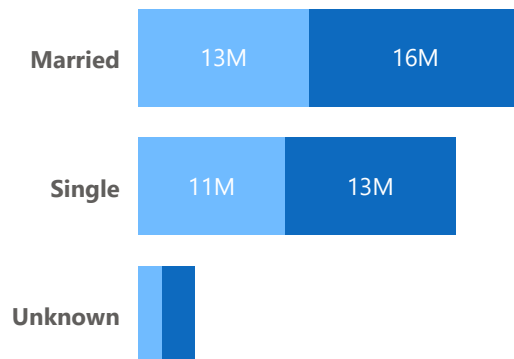
Revenue by Week



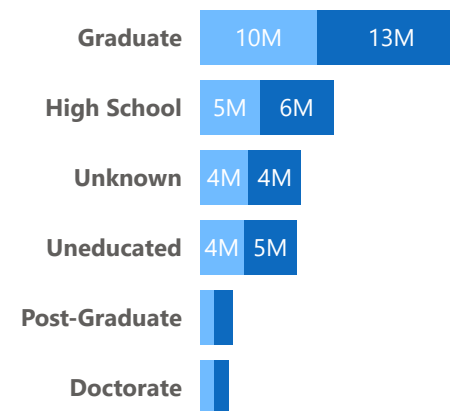
Revenue by Income Group



Revenue by Marital Status



Revenue by Education Level



Revenue by States

