

blinkit

India's Last Minute App

Filter

By Location

All

By Size

All

By Type

All

Reset



TOTAL SALES

\$1.2M



AVG SALES

\$141



NO. OF ITEMS

8523



AVG RATING

3.9



Total Sales

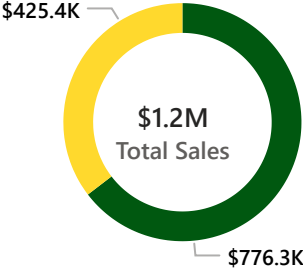
Avg Sales

No. Of Items

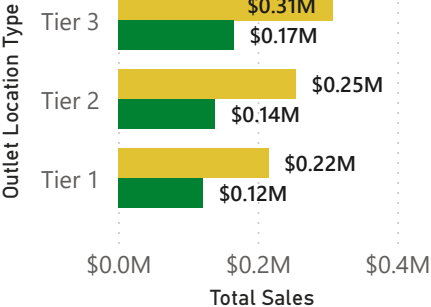
Avg Rating

Sales By Fat

Low Fat Regular

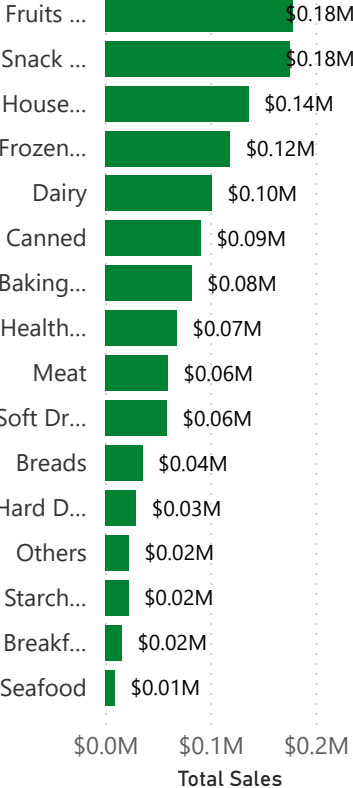


Sales By Outlet

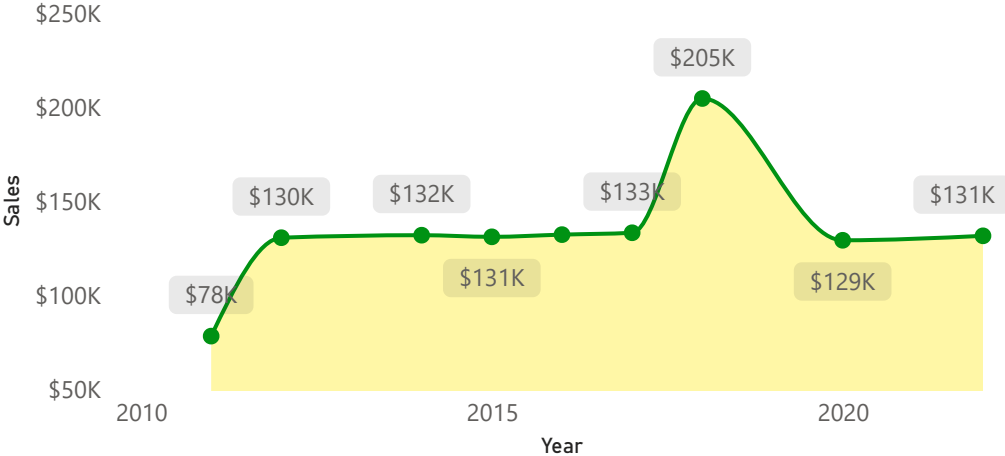


Sales By Item Type

Item Type

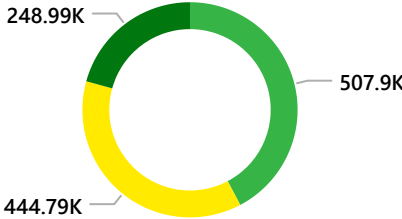


Sales By Outlet Establishment Year

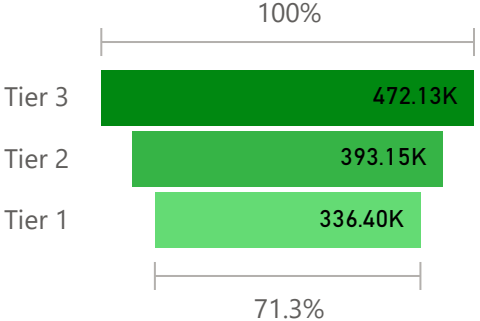


Sales By Outlet Size

Medium Small High



Sales by Outlet Location



Outlet Type

Outlet Type	No. Of Items	Avg Sales	Avg Rating	Total Sales
Supermarket Type2	928	\$141.7	3.9	\$131.5K
Supermarket Type3	935	\$139.8	3.9	\$130.7K
Grocery Store	1083	\$140.3	3.9	\$151.9K
Supermarket Type1	5577	\$141.2	3.9	\$787.5K