

blinkit

India's Last minute app

FILTER PANEL

Outlet Location Type  
All

Outlet Size  
All

Item Type  
All



\$1.20M

TOTAL SALES



\$141.0

AVG SALES



8523

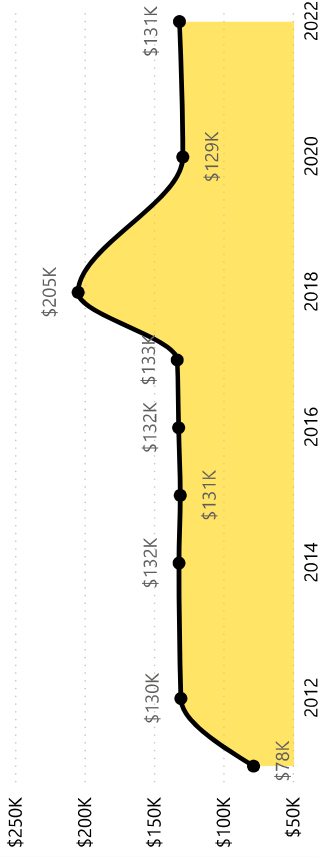
NO OF ITEMS



3.9

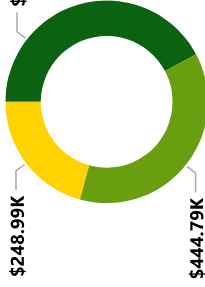
AVG RATING

OUTLET ESTABLISHMENT



OUTLET SIZE

● Medium ● Small ● High



OUTLET LOCATION

\$472.13K

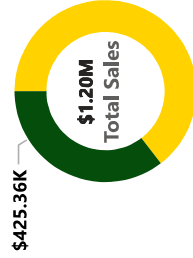


OUTLET TYPE

Outlet Type	Total Sales	Avg Sales	No of Items	Avg rating	Item Visibility
Grocery Store	\$151.94K	\$140.29	1083	3.9	0.10
Supermarket Type2	\$131.48K	\$141.68	928	3.9	0.06
Supermarket Type1	\$787.55K	\$141.21	5577	3.9	0.06
Supermarket Type3	\$130.71K	\$139.80	935	3.9	0.06

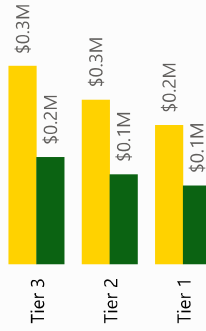
FAT CONTENT

● Low Fat ● Regular



FAT BY OUTLET

● Low Fat ● Regular



ITM Type

