

Total Views

102,429,153,991

102,429,153,991

Total Likes

2,685,842,999

2,685,842,999

Total Comments

282,617,342

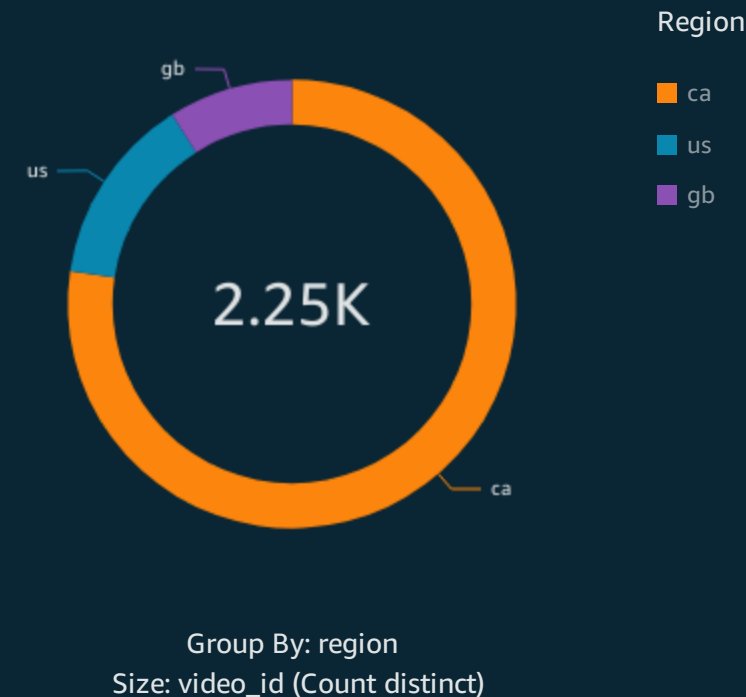
282,617,342

Videos per Region

Region

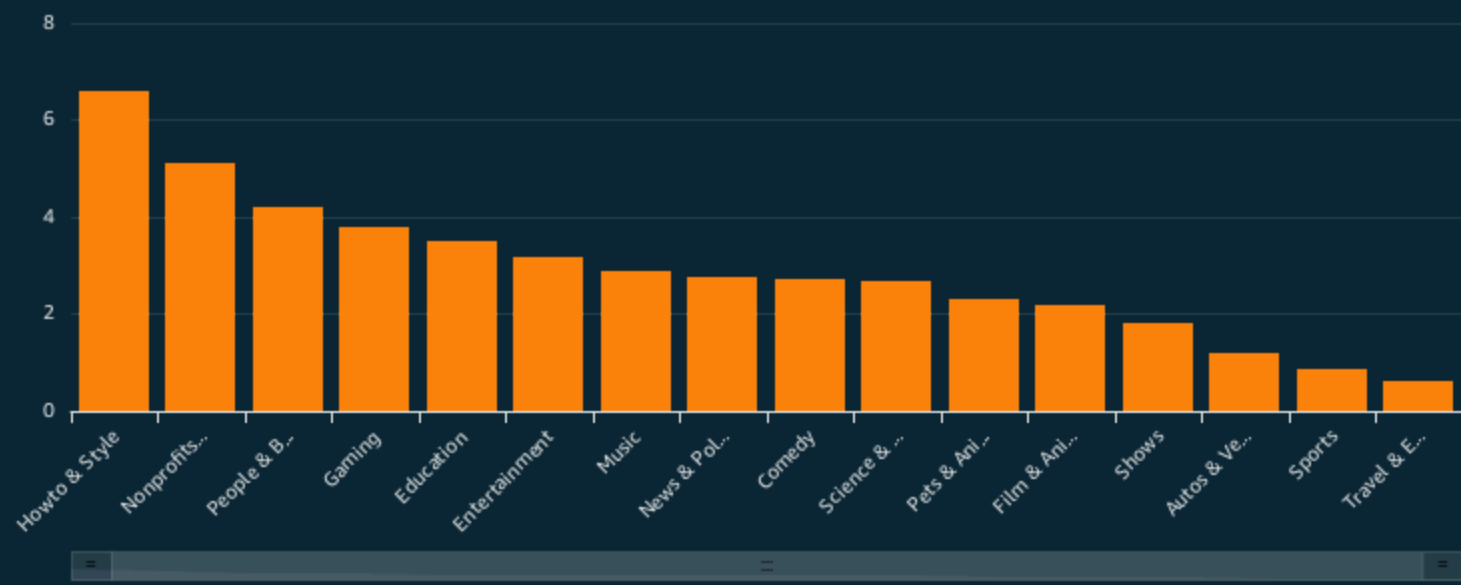
- ca
- us

Region	Count
ca	4
us	2
gb	2



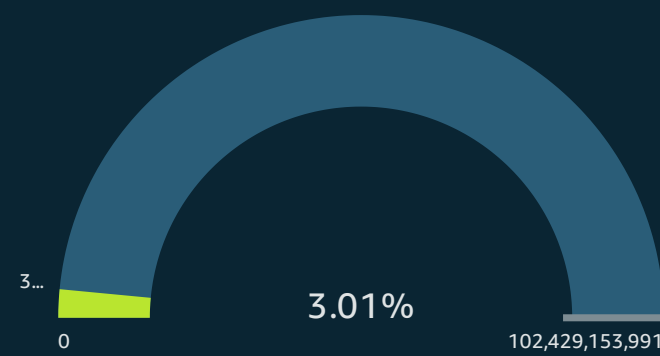
Engagement Rate of each Category

Category	Engagement Rate
Howto & Style	6.6
Nonprofits & Activism	5.1
People & Blogs	4.2
Gaming	3.8
Education	3.5
Entertainment	3.2
Music	2.9
News & Politics	2.8
Comedy	2.8
Science & Technology	2.7
Pets & Animals	2.3
Film & Animation	2.2
Shows	1.8
Autos & Vehicles	1.2
Sports	0.9
Travel & Events	0.7



A gauge chart titled "Overall Engagement Rate". The gauge is a semi-circle with a blue fill and a yellow segment at the beginning. The needle points to 3.01%. The scale ranges from 0 to 102,429,153,991. The text "3..." is visible on the left side of the gauge.

Metric	Value
Overall Engagement Rate	3.01%

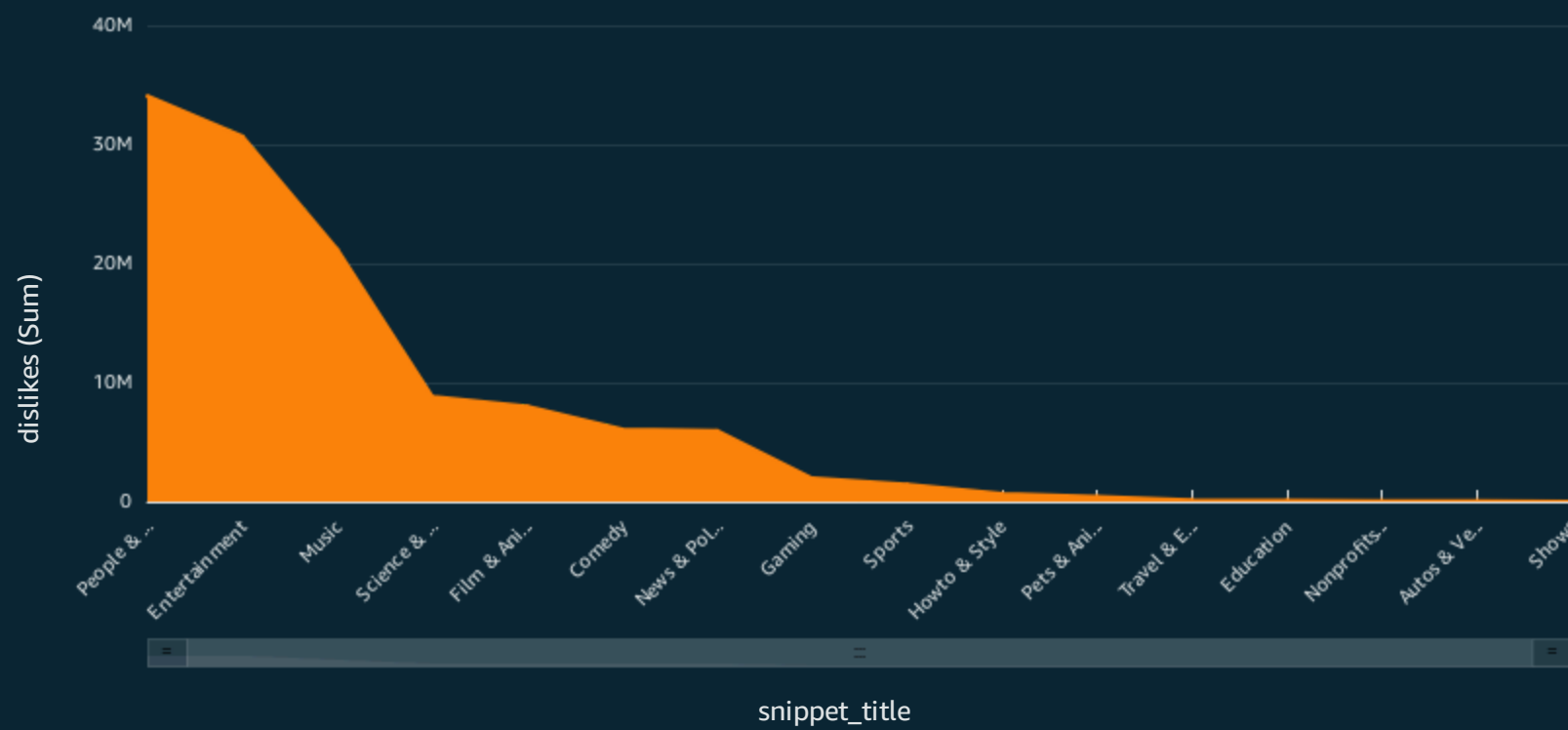


Areas to Improve - Dislikes per Category

dislikes (Sum)

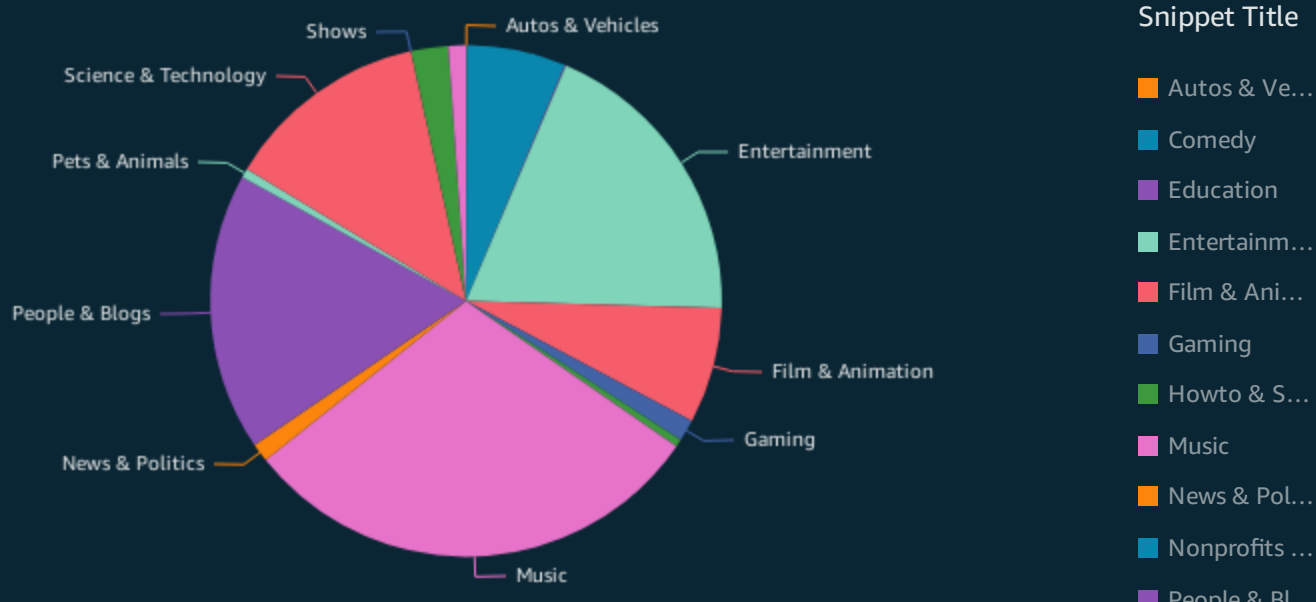
snippet_title

Category	Dislikes (Sum)
People & Pets	34M
Entertainment	31M
Music	21M
Science & Tech	9M
Film & Animation	8M
Comedy	6M
News & Politics	6M
Gaming	2M
Sports	1.5M
Howto & Style	0.5M
Pets & Animals	0.5M
Travel & Events	0.5M
Education	0.5M
Nonprofits-Charity	0.5M
Autos & Vehicles	0.5M
Shows	0.5M



Views for each Category

Category	Views (approx. %)
Autos & Vehicles	2%
Comedy	0%
Education	2%
Entertainment	18%
Film & Animation	10%
Gaming	2%
Howto & Science	2%
Music	30%
News & Politics	2%
Nonprofits	2%
People & Blogs	12%
Pets & Animals	8%
Science & Technology	8%
Shows	2%

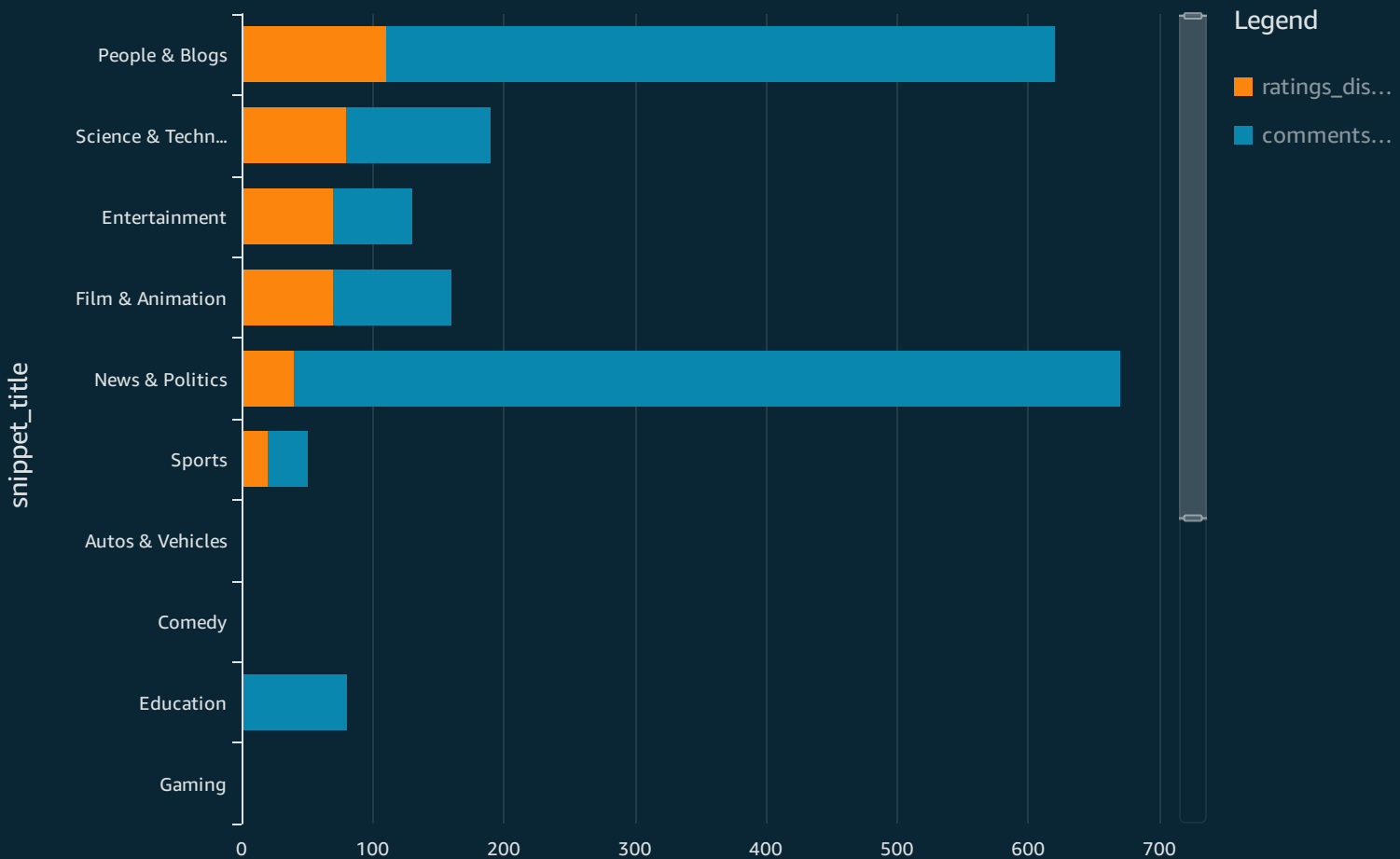


Potential sensitive or restricted content

Legend

- ratings_discarded
- comments_discarded

Category	ratings_discarded	comments_discarded
People & Blogs	110	510
Science & Technology	80	110
Entertainment	70	60
Film & Animation	70	90
News & Politics	40	630
Sports	20	30
Autos & Vehicles	0	0
Comedy	0	0
Education	0	80
Gaming	0	0

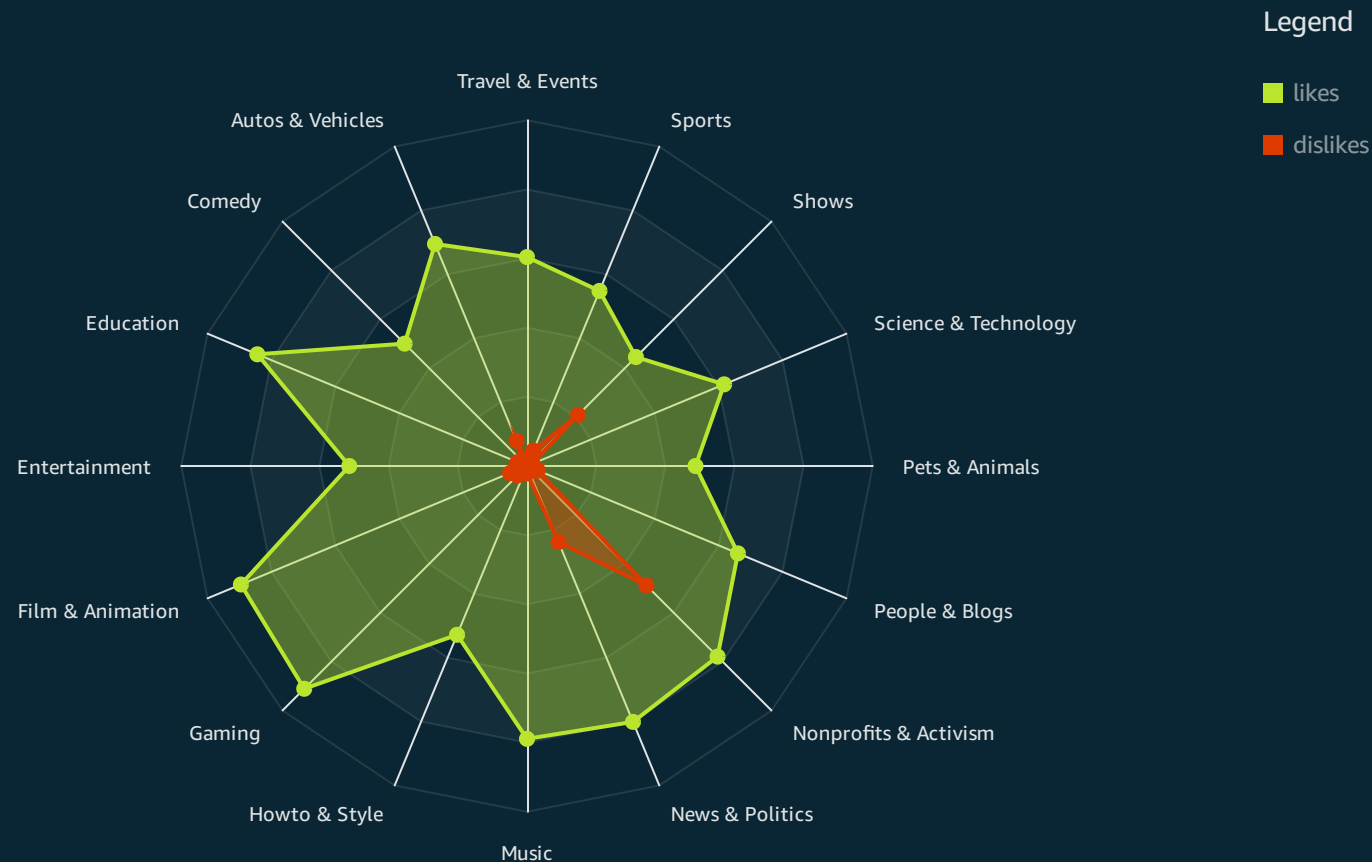


Likes vs Dislikes

Legend

- likes
- dislikes

Category	likes	dislikes
Travel & Events	4.5	0.5
Sports	4.0	0.5
Shows	4.0	0.5
Science & Technology	4.0	0.5
Pets & Animals	4.0	0.5
People & Blogs	4.0	0.5
Nonprofits & Activism	4.0	0.5
News & Politics	4.0	0.5
Music	4.5	0.5
Howto & Style	4.0	0.5
Gaming	4.5	0.5
Film & Animation	4.5	0.5
Entertainment	4.0	0.5
Education	4.5	0.5
Comedy	4.5	0.5
Autos & Vehicles	4.5	0.5



Showing
region equals All

region equals All

November 11, 2024 6:57 PM (GMT)

